2015 ANNUAL JURSITAT REPORT ROYAL NEWFOUNDLAND CONSTABULARY

DEPARTMENT OF JUSTICE

GOVERNMENT OF NEWFOUNDLAND AND LABRADOR



"Safer communities through policing excellence

TABLE OF CONTENTS

Introduction	5
Anomalies	6
Amendments to UCR Classification	7
Calls to Service	12
Event Trend Report	16
Crimes against Person	23
Victims of Violence	27
Robberies	33
Crimes against Property	37
Break and Enter	40
Motor Vehicle Theft	45
Traffic	50

LIST OF TABLES AND FIGURES

Table 1: 2015 Completed Calls by Priority	13
Table 2: 2015 Dispatched Completed Calls	13
Table 3: 2015 Total Dispatched Units	13
Table 4: 2015 Completed Calls – Report vs. No Report Occurrence	14
Table 5: 2015 Completed Calls by District	14
Table 6: 2015 Completed Calls by Municipality	14
Table 7: 2006 - 2015 Event Trend	17
Table 8: 2013 - 2015 Event Trend	18
Table 9: 2015 Crimes against Person Offences – All Jurisdictions	24
Table 10: 2011 - 2015 Crimes against Person – All Jurisdictions	25
Table 11: 2011 - 2015 Victims of Violence by Relationship to Accused	28
Table 12: 2015 Victims of Violence by Relationship to Accused	29
Table 13: 2011 - 2015 Victims of Violence by Gender and Classification	30
Table 14: 2015 Victims of Violence by Age, Gender and Classification	31
Table 15: 2015 Robberies by Classification	34
Table 16: 2011- 2015 Robberies by Classification	34
Table 17: 2015 Robberies by District	35
Table 18: 2015 Robberies by Municipality	35
Table 19: 2015 Crimes against Property – All Jurisdictions	38
Table 20: 2011 - 2015 Crimes against Property – All Jurisdictions	39
Table 21: 2015 Break and Enter by Classification	41
Table 22: 2015 Break and Enter by District	42
Table 23: 2015 Break and Enter by Municipality	42
Table 24: 2015 Break and Enter by Gender	43
Table 25: 2015 Break and Enter Offenders by Age	43
Table 26: 2015 Motor Vehicle Theft by Classification	46
Table 27: 2011 - 2015 Motor Vehicle Theft	46
Table 28: 2015 Motor Vehicle Theft by District	47
Table 29: 2015 Motor Vehicle Theft by Municipality	47
Table 30: 2015 Motor Vehicle Theft – Gender and Charged	48
Table 31: 2015 Motor Vehicle Theft by Age of Charged	48
Table 32: 2015 Collisions/Accidents by Offence Classification	51
Table 33: 2015 Collisions/Accidents by District	51
Table 34: 2015 Collisions by Municipality	52
Table 35: 2015 Impaired Driving Reports	54
Table 36: 2015 Highway Traffic Act Violations	54
Table 37: 2015 Collisions - Top Streets	55
Table 38: 2015 Collisions - Top Streets	55
r · · · · · · ·	20

LIST OF FIGURES AND MAPS

Figure 1: Top Five Crimes against Person	26
Figure 2: 2011 – 2015 Reported Sexual Assaults	32
Figure 3: 2011 – 2015 Reported Assaults	32
Figure 4: 2011 – 2015 Robbery by Classification	34
Figure 5: 2015 Break and Enter by Classification	41
Figure 6: 2011 – 2015 Break and Enter	42
Figure 7: 2011 – 2015 Motor Vehicle Theft	46
Figure 8: 2015 Collisions by Classification	51
Figure 9: 2015 Collisions by District	52

Map 1: 2015 Calls for Service – Northeast Avalon	15
Map 2: 2015 Robberies – Northeast Avalon	36
Map 3: 2015 Break and Enters – Northeast Avalon	44
Map 4: 2015 Motor Vehicle Theft – Northeast Avalon	49
Map 5: 2015 Collisions – Northeast Avalon	54

INTRODUCTION

As a police organization, the gathering and analyzing of statistical data is vital to police organizations. Statistics are necessary for overall police operations and form the basis of how we do our job and utilize resources. The Royal Newfoundland Constabulary's (RNC) Annual Juristat Report presents information on the short and long-term crime trends, violent and non-violent crime, at the provincial level within RNC Jurisdiction (Northeast Avalon, Corner Brook, and Labrador). Police-reported crime statistics represent one way to measure the nature and extent of crime in RNC jurisdiction.

Data on incidents that come to the attention of police are captured and forwarded to the Canadian Criminal Justice Statistics (CCJS) according to a nationally approved set of common scoring rules and definitions. The reader should note, however, that many factors could influence official crime statistics. These include reporting by the public to the police, reporting by police to the CCJS, and the impact of new initiative such as changes in legislation, policies or enforcement policies (Source: CCJS).

Acts that are chargeable under the *Canadian Criminal Code* are classified as criminal acts or 'crimes'. Examples of these acts include assault, mischief, and theft of vehicle. These acts are recorded using a police-reporting system and available for statistical and criminal review and analysis for the purpose of the RNC Annual Juristat Report. To provide a complete analytical review of police-reported data, a strategic analysis approach was utilized. Strategic crime analysis is concerned with operational strategies and provides information for resource allocation purposes. Its purpose is to identify unusual crime activities over certain periods of time and to provide police services more effectively and assist in community policing.

When an amendment to the *Criminal Code* creates a new offence or broadens the definition of an existing offence, the number of incidents reported to police will likely increase. This report is produced to demonstrate the scale, number and nature of recorded crimes offences and incidents within RNC Jurisdictions. It is intended for current topics of interest to the justice and public community and provides a detailed analysis of statistics on numerous topics and issues concerning RNC crimes rates.

Data Sources

To capture the calls for service that are being received by the Royal Newfoundland Constabulary, an in-house computer system called ICAN (Integrated Constabulary Automated Network) is used. Part of the ICAN network is composed of RMS (Records Management System) and CAD (Computer Aided Dispatch). A new software program is now being utilized to create a visual representation of the information being gathered and calls for service received. Arc GIS (Geographic Information Systems) is an integrated collection of GIS software products that provides a standards-based platform for spatial analysis, data management, and mapping. Geographical Information Systems technologies are used to "map crime" as a tool to assist and enhance problem solving and intelligence lead policing. To capture victim information, gender, and classification an in-house computer system called Report Warehouse is used.

The RNC 2015 Annual Juristat Report was prepared by the Information Services Division. Statistical data provided in the 2015 Annual Report is based on data uploaded on April 13, 2016. Please note that statistical data may change due to ongoing investigations, data review, and data quality.

ANOMALIES

In 2013, there was a change in reporting for offences in Corner Brook resulting in a variance in their statistical data from previous years. This change does not indicate an increase in crime offences.

In 2012, the UCR codes 'Theft of Motor Vehicle over \$5000' and 'Theft of Motor Vehicle under \$5000' were replaced with one UCR code 'Motor Vehicle Theft'. Prior to 2012, the old UCR codes will be used to ensure the accuracy of statistical data.

In 2012, the RNC data showed a significant decrease in the crime incident rate for *Other Federal Statutes*. This was due to a change in reporting procedures of the Royal Newfoundland Constabulary and not due to a decrease in crime.

Data reported for 2009 and years prior are accurate to the date that the data was originally retrieved in 2010 and is unable to be confirmed based on the retention period of specific UCR codes.

In 2008, numerous significant amendments were made in the process for crime reporting. These changes in policies had a direct impact on police-reported statistics. When an amendment to the *Criminal Code* creates a new offence or broadens the definition of an existing offence, the number of incidents reported to The Royal Newfoundland Constabulary will likely increase.¹ The most significant changes made to the criminal code were Crimes against Persons. In specific, UCR Code 1340: *Other Sexual Crimes* expired as of March 31, 2008, and was broken down into 7 specific offences. The two most important changes effective April 1, 2008, were UCR code 1626: *Harassing Phone calls* and UCR Code 1627: *Uttering Threats to Persons*.

In 2007, the RNC data showed a significant increase in the crime incident rate for *Disturbing the Peace, Impaired Driving*, and *Other Criminal Code offences*. This was due to a change in reporting procedures of the Royal Newfoundland Constabulary and not due to an increase in crime. This increase coincided with the establishment of new policy regarding the classification of calls for service. Thus, this change in record keeping method resulted in a considerable statistical increase.

In 2006, the RNC and RCMP B (NL) Division identified some inconsistencies in reporting procedures to CCJS. Therefore, crime data between the two agencies is not directly comparable.

¹ Crime Statistics in Canada, 1999. Juristat: Canadian Centre for Justice Statistics, Statistics Canada – Catalogue no. 85-002. Vol. 20. No. 5.

AMENDMENTS TO UCR CLASSIFICATIONS

<u>2015</u>

Crimes against Persons

Non-Consensual distribution of intimate images (*Effective March 9, 2015*) Harassing communications (previously harassing phone calls) (*Effective March 9, 2015*)

Crimes against Property

Mischief in relation to cultural property (*Effective March 9, 2015*) Mischief relating to war memorials (*Effective March 9, 2015*)

Criminal Code - Other

Recruitment of members by a criminal organization (Effective March 9, 2015)

Provincial Statues

Animal Protection Act (Effective March 9, 2015)

<u>2014</u>

Crimes against Persons Harassing Communications (*Effective March 8, 2014*)

Criminal Code – Other

Communicating for the purposes of sex while being visible to a school ground, playground, daycare centre (Effective December 6, 2014) Stopping vehicle/impedes free flow of traffic (Effective December 6, 2014) Communicate with anyone for purpose of obtaining sexual services (Effective December 6, 2014) Communicate with anyone for purpose of obtaining sexual services < 18 years (*Effective December 6, 2014*) Material benefit from sexual services (living off the avails) (Effective December 6, 2014) Material benefit from sexual services <18 (living off the avails) (Effective December 6, 2014) Procuring (Effective December 6, 2014) Procuring <18 (*Effective December 6, 2014*) Advertising sexual services (Effective December 6, 2014) Parent/guardian/household owner, procure <16 (Effective December 6, 2014) Parent/guardian/household owner, procure 16-18 (Effective December 6, 2014) Parent/guardian/household owner, permit <16 (Effective December 6, 2014) Parent/guardian/household owner, permit 16-18 (Effective December 6, 2014) Prostitution under 18 (Living off the avails) (Expired December 5, 2014) Procuring (Expired December 5, 2014) Prostitution Under 18 (Procuring) (Expired December 5, 2014) Other Prostitution (Expired December 5, 2014)

Other Criminal Code

Harbour or Conceal Terrorist (Expired September 1, 2014)

Other Provincial Statutes

Adult Protection Act (Effective July 2014)

<u>2013</u>

Other Criminal Code (Part B)

Leave Canada to participate in activity of a terrorist group (*Effective April 1, 2013*) Leave Canada to facilitate terrorist activity (*Effective April 1, 2013*) Leave Canada to commit an offence for a terrorist group (*Effective April 1, 2013*) Leave Canada to commit an offence that is a terrorist activity (*Effective April 1, 2013*) Harbour/Conceal known terrorist where terrorist activity have max=life (*Effective April 1, 2013*) Harbour/Conceal known terrorist where terrorist activity had max not = life (*Effective April 1, 2013*) Harbour/Conceal person likely to carry out terrorist activity (*Effective April 1, 2013*)

AMENDMENTS TO UCR CLASSIFICATIONS

<u>2012</u>

Crimes against Persons Sex Explicit Material to Child with Intent (*Effective August 9, 2012*)

Crimes against Property

Altering/Destroying/Removing a VIN (*Effective January 1, 2012*) Possession of Stolen Goods over \$5000 (*Effective January 1, 2012*) Possession of Stolen Goods under \$5000 (*Effective January 1, 2012*) Motor Vehicle Theft (*Effective January 1, 2012*) Theft \$5000 Or Under From A Motor Vehicle (*Effective 01-01-04*)(*Expired January 1, 2012*) Theft of Motor Vehicle over \$5000 (*Effective 01-01-04*) (*Expired January 1, 2012*) Trafficking in Stolen Goods over \$5000 (*Effective January 1, 2012*) Trafficking in Stolen Goods under \$5000 (*Effective January 1, 2012*)

Controlled Drugs and Substance Act

Precursor/Equipment (Crystal meth, ecstasy) (Effective January 1, 2012)

Other Federal Statutes

Human Smuggling (fewer than 10 persons) (*Effective January 1, 2012*) Human Smuggling (10 persons or more) (*Effective January 1, 2012*) Human Trafficking (*Effective January 1, 2012*)

Traffic Violations

Failing to Stop or Remain (*Expires January 1, 2012*)
Failing to Stop Causing Death (*Effective January 1, 2012*)
Fail to Stop or Remain Causing Bodily Harm (*Effective January 1, 2012*)
Fail to Stop or Remain (*Effective January 1, 2012*)

<u>2011</u>

Crimes against Property

Break and Enter – Home Invasion (*Effective September 1st, 2011*) Possession of Stolen Goods (*Expired December 31, 2011*)

<u>2010</u>

Crimes against Persons Forcible Confinement (*Effective January 1st*, 2010)

AMENDMENTS TO UCR CLASSIFICATIONS

<u>2008</u>

Crimes against Persons

Anal Intercourse (Formerly Other Sexual Crimes) (Effective April 1, 2008) Bestiality – Commit/Compel/Incite Pers (Formerly Other Sexual Crimes) (Effective April 1, 2008) Corrupting Morals of a Child (Formerly Other Sexual Crimes) (Effective April 1, 2008) Harassing Phone Calls (formerly Threatening/Harassing Phone Calls) (Effective April 1/08) Incest (Formerly Other Sexual Crimes) (Amended July 2008) Intimidation of a Justice System Participant or a Journalist (formerly Intimidation of Justice System Participant) (Effective April 1/08) Intimidation of a Non-Justice Participant (formerly Intimidation of Justice System Participant) (Effective April 1/08) Invitation to Sexual Touching – 16 years (Formerly Other Sexual Crimes) (Amended July 2008) Luring a Child via Computer (Formerly Other Criminal Code - Luring a Child via Computer) (Effective April 1, 2008) Other related Offences causing Death (Extracted from Hoax-Terrorism) (Amended April 2008) Other Sexual Crimes (Expired March 31, 2008) Pointing a Firearm (Formerly Dangerous Use of Firearm Computer) (Effective April 1, 2008) Robbery with Firearms (Effective July 2008) Sexual Exploitation – 16yrs (Formerly Other Sexual Crimes) (Amended July 2008) Sexual Interference - 16 yrs (Formerly Other Sexual Crimes) (Amended July 2008) Trafficking In Persons (Effective April 1/06) Trap Likely to or Causing Bodily Harm (Extracted from Other Assaults and Unlawfully Causing Bodily Harm) (Effective April 1, 2008) Unlawfully Causing Bodily Harm (Extracted from Hoax - Terrorism) (Amended April 2008) Using Firearm (or Imitation) in Commission of Offense (Formerly Using Firearm/Imitation Computer) (Effective April 1, 2008) Uttering Threats to Person (Property / Animals - See Utter Threats to Property/Animals) (Amended April 1/08) Voyeurism (Formerly Other Criminal Code - Voyeurism) (Effective April 1, 2008)

Crimes against Property

Mischief (*Effective April 1/08*) Mischief over \$5000 (*Expired March 31/08*) Mischief to Religious Property Motivated by Hate (Extracted from Mischief) (*Effective April 1/08*) Mischief under \$5000 (*Expired March 31/08*) Shoplifting \$5000 or under (Effective April 1/08) Shoplifting Over \$5000 (Effective (*Effective April 1, 2008*)

Criminal Code - Other

Advocating Genocide (Extracted from Other Criminal Code – Offences against the Person and Reputation Part VIII) (*Effective April 1/08*) Corrupting Morals (For Children - See Crimes against Persons – Corrupting Morals of a Child) (*Amended April 1/08*) Dangerous Use of Firearm Computer (*Expires March 31/08* – See Pointing a Firearm) Intimidation of Justice System Participant (*Expired 31-Mar-08* – See Intimidation of a Justice System Participant or a Journalist) Hoax – Terrorism (*Effective March 2006*) (*Formerly Trafficking In Persons - Amended April 1/08*) Luring Child via Computer (*Expired March 31/08* – See Crimes against Persons – Luring a Child via Computer)

Offences against the Person and Reputation (Part Viii Cc) (See Utter Threats to Property/Animals) Public Incitement of Hatred (Extracted from Other Criminal Code – Offences against the Person and Reputation Part VIII) (*Effective April 1/08*)

AMENDMENTS TO UCR CLASSIFICATIONS

Criminal Code – Other (continued)

Threatening / Harassing Phone Calls (*Expired March 31/08* – See Crimes against Persons – Harassing Phone Calls)

Unauthorized Recording of a Movie (Effective January 2008)

Using Firearm / Using Imitation Computer (*Expired March 31/08* – See Using Firearm (or imitation) in Commission of Offense)

Utter Threats to Property / Animals (Extracted from Other Criminal Code – Offences against the Person and Reputation and Crimes against Persons – Uttering Threats to Person) (*Effective April 1/08*) Voyeurism (*Effective March 2006*) (*Expires March 31/08 – See Crimes against Persons - Voyeurism*)

Controlled Drugs and Substance Act

Cannabis

Importation and Exportation - Methamphetamines (Crystal Meth) (*Effective April 1/08*)
Importation and Exportation - Methylenedioxyamphetamine (Ecstasy) (*Effective April 1/08*)
Possession – Methamphetamines (Crystal Meth) (*Effective April 1/08*)
Possession – Methylenedioxyamphetamine (Ecstasy) (*Effective April 1/08*)
Production – Cocaine (*Effective April 1/08*)
Production – Herion (*Effective April 1/08*)
Production - Methylenedioxyamphetamine (Ecstasy) (Crystal Meth) (*Effective April 1/08*)
Production - Methylenedioxyamphetamine (Ecstasy) (Crystal Meth) (*Effective April 1/08*)
Production - Other Controlled Drugs (*Effective April 1/08*)
Trafficking – Methylenedioxyamphetamine (Ecstasy) (*Effective April 1/08*)
Trafficking – Methylenedioxyamphetamine (Ecstasy) (*Effective April 1/08*)

Traffic Violations

Dangerous Operation Causing Bodily Harm While Street Racing (*Effective January 2008*) Dangerous Operation Causing Death While Street Racing (*Effective January 2008*) Dangerous Operation Motor Vehicle - Street Racing (*Effective January 2008*) Death - Criminal Negligence - Street Racing (*Effective January 2008*) Driving under Influence of Alcohol Causing Bodily Harm (Motor Vehicle) (*Amended July 2008*) Driving under Influence of Alcohol Causing Death (Motor Vehicle) (*Amended July 2008*) Driving Under the Influence of Drugs Causing Death (Motor Vehicle) (*Effective July 2008*) Driving Under the Influence of Drugs Causing Bodily Harm (Motor Vehicle) (*Effective July 2008*) Failing or Refusing To Provide Blood Sample (Alcohol) (*Amended July 2008*) Failing or Refusing To Provide Blood Sample (Drugs) (*Effective July 2008*) Failing or Refusing To Provide Breath Sample (Alcohol) (*Amended July 2008*) Failing or Refusing To Provide Breath Sample (Drugs) (*Effective July 2008*) Failing or Refusing To Provide Breath Sample (Drugs) (*Effective July 2008*) Impaired (Alcohol) Operation of Motor Vehicle / Vessel / Aircraft Or Over 80 Mg. (*Amended July 2008*) Impaired (Drugs) Operation of Motor Vehicle / Vessel / Aircraft (*Effective July 2008*) Negligence - Bodily Harm - Street Racing (*Effective January 2008*)

<u>2006</u>

Provincial Statues Family Violence Act (*Effective 1-Jul-06*)

Administrative/Operational Records

Emergency Protection Order (Effective July 1, 2006)

AMENDMENTS TO UCR CLASSIFICATIONS

<u>2004</u>

Crimes against Property

Theft of Motor Vehicle over \$5,000 (*Effective 01-01-04*)

Theft Over – From Motor Vehicle (Expired 01-01-04)

Theft Over – Of Automobile (*Expired 01-01-04*)

Theft Over – Other Motor Vehicle (*Expired 01-01-04*)

Theft Over – Of Motorcycle (*Expired 01-01-04*)

Theft Over – Of Truck (*Expired 01-01-04*)

Theft Under – From Motor Vehicle (*Expired 01-01-04*)

Theft Under – Of Automobile (*Expired 01-01-04*)

Theft Under – Other Motor Vehicle (Expired 01-01-04)

Theft Under – Of Motorcycle (*Expired 01-01-04*) Theft Under – Of Truck (*Expired 01-01-04*)

CALLS TO SERVICE

TABLE 1COMPLETED CALLS BY PRIORITY

	TOTAL					
PRIORITY	2015 2014 2013					
1	25121	25037	23371			
2	13985	14502	14060			
3	22026	22770	22471			
4	14477	16143	17374			
TOTAL	75609	78452	77276			

Table 1: Completed Calls by Priority

Call priorities are listed as follows: Priority 1 – Immediate dispatch, Priority 2 – Dispatch within 30 minutes, Priority 3 – Dispatch to arrive within one hour, Priority 4 – Alternative response to mobile dispatch.

TABLE 2 DISPATCHED COMPLETED CALLS

	TOTAL			
CALL TYPE	2015	2014	2013	
Dispatched	54074	54890	52817	
Not Dispatched	21535	23562	24459	
TOTAL	75609	78452	77276	

Table 2: Completed Calls – Dispatched Calls

In 2015, dispatched calls comprised of more than two thirds of all calls.

2015 TOTAL DISPATCHED UNITS							
TIME	DISPATCHED CALLS	TOTAL DISPATCHED UNITS					
0001 - 0200	4347	7775					
0201 - 0400	3315	6448					
0401 - 0600	2079	3646					
0601 - 0800	1455	2281					
0801 - 1000	3673	5326					
1001 - 1200	4382	6332					
1201 - 1400	5109	7618					
1401 - 1600	5851	8791					
1601 - 1800	6143	9498					
1801 - 2000	4662	7098					
2001 - 2200	7295	11005					
2201 - 2400	5763	9572					
TOTAL	54074	85390					

TABLE 32015 TOTAL DISPATCHED UNITS

Table 3: Total Dispatched Units

Based on the total number of calls dispatched, the total dispatched units column of Table 3 illustrates the number of units dispatched to each call. A unit may comprise a police vehicle, ambulance, or a fire truck.

TABLE 4 COMPLETED CALLS – REPORT VS NO REPORT OCCURRENCE

	TOTAL			
RESULT	2015	2014	2013	
Report Occurrence	40384	40985	41953	
No Report Occurrence	35225	37467	35323	
TOTAL	75609	78452	77276	

Table 4: Completed Calls – Report vs. No Report Occurrence

2015 Calls to Service were divided with calls requiring a report to be filed totaling 53.4% of all completed calls.

TABLE 52015 COMPLETED CALLS BY DISTRICT

	TOTAL			
DISTRICT	2015	2014	2013	
North East Avalon	64314	65647	63675	
Corner Brook	8053	9570	9942	
Labrador	3038	2971	3419	
Outside Jurisdiction	204	264	240	
TOTAL	75609	78452	77276	

Table 5: 2015 Completed Calls by District

In the following figure, we see that 85.1% of the calls for service in 2015 were in the North East Avalon, followed by Corner Brook.

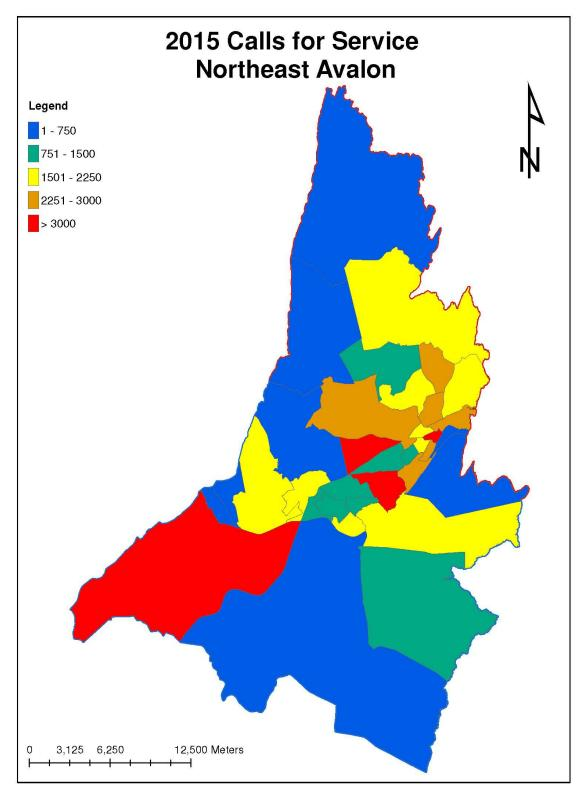
MUNICIPALITY TOTAL						
St. John's	46034					
Corner Brook	8052					
Mount Pearl	5920					
Conception Bay South	5212					
Paradise	3739					
Labrador City	2310					
Torbay	1300					
Portugal Cove – St. Philips	1235					
Wabush	424					
Churchill Falls	306					
Pouch Cove	288					
Logy Bay – Middle Cove – Outer Cove	261					
Outside Jurisdiction	195					
Flatrock	155					
Petty Harbour – Maddox Cove	133					
Bauline	45					
TOTAL	75609					

TABLE 6 2015 COMPLETED CALLS BY MUNICIPALITY

Table 6: 2015 Completed Calls by Municipality

St. John's had the highest calls by municipality, followed by Corner Brook and Mount Pearl. This is expected, as St. John's has the highest population per municipality.

MAP 1



EVENT TREND REPORT

TABLE 7
2006-2015 EVENT TREND

		2000-20								
OFFENCE CLASSIFICATION BY JURISDICTION	2015	2014	2013	2012	2011	2010	2009	2008	2007	2006
North East Avalon			•		•					
Violent Crimes - Crimes Against Person	3431	3384	3577	3797	3528	3864	3728	3690	3143	2424
Crimes Against Property	8846	8950	10147	9889	10674	11675	10784	10201	11163	10519
Other Criminal Code	3139	3020	3209	3464	3573	3489	2993	2988	3007	2178
Controlled Drugs and Substances	362	428	617	751	854	567	523	422	296	245
Other Federal Statues	160	97	124	97	348	346	357	374	316	256
Traffic Violations and Impaired Operations	1121	1275	1388	1413	1378	1250	1118	1120	893	412
Provincial Traffic Offences	19132	21148	20506	21287	22224	20045	18981	17316	14814	14114
Motor Vehicle Accidents	4921	5366	5404	5142	5217	4894	4411	4030	3753	3129
Total	41112	43668	44972	45840	47796	46130	42895	40141	37385	33277
Corner Brook										
Violent Crimes - Crimes Against Person	530	441	534	359	360	351	323	319	284	263
Crimes Against Property	819	949	963	878	871	836	771	766	778	659
Other Criminal Code	692	639	642	490	436	469	388	408	356	251
Controlled Drugs and Substances	161	88	132	119	98	95	91	88	83	61
Other Federal Statues	44	41	63	45	48	40	86	33	53	66
Traffic Violations and Impaired Operations	153	164	175	167	149	181	134	137	87	35
Provincial Traffic Offences	3713	2537	2404	3041	2883	2230	1304	1690	1292	1856
Motor Vehicle Accidents	517	535	598	551	545	529	491	447	375	323
Total	6629	5394	5511	5650	5390	4731	3588	3888	3308	3514
Labrador				1						
Violent Crimes - Crimes Against Person	99	105	118	145	138	149	115	125	119	110
Crimes Against Property	191	163	213	227	226	282	288	294	235	195
Other Criminal Code	44	26	50	87	95	132	104	103	102	80
Controlled Drugs and Substances	36	12	27	22	26	32	26	31	15	8
Other Federal Statues	0	1	12	5	7	1	10	12	7	15
Traffic Violations and Impaired Operations	43	45	66	78	50	51	35	44	49	57
Provincial Traffic Offences	2160	2331	1737	1085	795	1260	773	385	133	146
Motor Vehicle Accidents	152	199	282	285	300	197	216	263	198	187
Total	2725	2870	2505	1934	1637	2104	1566	1257	858	798
All Jurisdictions				1						
Violent Crimes - Crimes Against Person	4060	3930	4229	4301	4026	4364	4166	4134	3546	2797
Crimes Against Property	9856	10050	11323	10994	11771	12793	11843	11261	12176	11373
Other Criminal Code	3875	3685	3901	4041	4104	4090	3485	3499	3465	2509
Controlled Drugs and Substances	559	528	776	892	978	694	640	541	394	314
Other Federal Statues	204	139	199	147	403	387	453	419	376	337
Traffic Violations and Impaired Operations	1317	1484	1629	1658	1577	1482	1287	1301	1029	504
Provincial Traffic Offences	25005	26016	24647	25413	25902	23535	21058	19391	16239	16116
Motor Vehicle Accidents	5590	6100	6284	5978	6062	5620	5118	4740	4326	3639
				53424	54823					
Total	50466	51932	52988	5 14/4	5487.5	52965	48050	45286	41551	37589

Table 8: 2006 - 2015 Event Trend ReportA ten year comparison of crime trends for all three districts.

4	2013 - 20	2015			2014			2013	
OFFENCE CLASSIFICATION	Northeast	Corner	Labrador	Northeast	Corner	Labrador	Northeast	Corner	Labrador
VIOLENT CRIMES - CRIMES AGAINST	Avalon	Brook		Avalon	Brook		Avalon	Brook	
PERSON									
Murder 1st Degree	1	0	0	1	0	0	1	0	0
Murder 2 nd Degree	1	0	0	0	0	0	1	0	0
Manslaughter	0	0	0	0	0	0	0	0	0
Criminal Negligence Causing Death	0	0	0	0	0	0	0	0	0
Attempted Murder	1	1	0	1	0	0	0	0	0
Conspiracy to Commit Murder	0	0	1	0	1	0	0	0	0
Aggravated Sexual Assault	1	0	0	0	0	0	1	0	0
Sexual Assault With a Weapon	1	0	0	0	0	0	1	0	0
Sexual Assault	155	20	6	133	12	12	105	29	9
Sexual Interference – 16 yrs	6	5	2	10	0	0	5	1	1
Invitation to Sexual Touching	4	2	1	8	0	1	7	1	2
Sexual Exploitation – 16 yrs	4	1	0	3	0	0	3	2	0
Sexual Exploitation – Person with Disability	0	0	1	2	0	0	1	0	0
Incest	0	0	0	0	0	0	1	0	1
	0	1	0	0	0	0	2	0	
Corrupting Morals of a Child Luring a Child Via Computer (formerly 3461)	8	7	1	9	5	1	12	2	- 1
Sex Explicit Material to Child with Intent	2	0	0	9 0	0	0	2	1	-
Non-Consensual distribution of Intimate Image	2	0	0			-			-
6	0	0	0	-	- 0	- 0	-	-	0
Anal Intercourse	4	-	0	0	0	-	1	0	0
Voyeurism (Effective April 1, 2008)		0		5	-	0	2	1	
Aggravated Assault (Level 3)	14	3	0	12	1	0	6	1	0
Assault With Weapon Causing Bodily Harm (Level 2)	166	17	0	208	15	4	244	21	3
Assault (Level 1)	1422	219	42	1360	192	41	1542	232	51
Unlawfully Causing Bodily Harm	0	0	0	1	0	0	0	0	0
Discharging a Firearm with Intent	29	2	2	28	1	1	23	1	0
Using Firearm or Imitation in Commission of									
Offense (formerly 3360) (Effective April 1, 2008)	8	0	0	6	1	0	9	0	0
Pointing a Firearm	5	2	1	11	0	0	8	0	0
Assault Against Peace/Police Officer	43	9	1	56	5	0	62	7	1
Assault Against Peace/Police Officer with Weapon	4	1	0	5	0	0	0	0	0
Assault Against Peace/Police Officer - Aggravated	0	0	1	0	0	0	0	0	0
Criminal Negligence Causing Bodily Harm	0	0	0	1	0	0	0	0	0
Other Assaults	25	1	2	23	3	0	27	1	0
Kidnapping Sec 247	0	0	0	0	0	1	0	0	0
Kidnapping Sec 279 (1A-C)	0	0	0	0	0	0	0	2	0
Forcible Confinement	17	2	0	15	2	0	15	1	1
Hostage- Taking	0	0	0	0	0	0	1	0	0
Abduction Under 14	0	1	0	1	0	0	3	0	0
Abduction Under 16	0	0	0	0	0	0	0	0	0
Abduction (Contravening a Custody Order)	0	0	0	1	0	0	0	0	0
Abduction (No Custody Order)	1	0	1	1	1	0	4	0	0
Robbery with Firearm	13	0	0	13	0	0	10	0	0
Robbery with Other Offensive Weapon	78	4	0	59	0	0	64	1	1
Other Robbery	55	1	0	53	5	0	42	2	0
Extortion	4	1	0	10	2	1	2	2	1
Intimidation - Justice System Participant/Journalist	0	0	0	0	0	0	1	0	0

2013 - 2015 EVENT TREND												
		2015			2014			2013				
	Northeast	Corner	Labrador	Northeast	Corner		Northeast	Corner				
OFFENCE CLASSIFICATION	Avalon	Brook		Avalon	Brook	Labrador	Avalon	Brook	Labrador			
VIOLENT CRIMES - CRIMES AGAINST PERSON												
Criminal Harassment	234	80	13	220	65	6	187	75	11			
Threatening / Harassing Phone Calls (formerly 3530) (Amended March 8, 2014)	54	9	0	47	14	0	60	26	0			
Uttering Threats to Person (Amended April 1, 2008)	1069	141	24	1080	115	37	1116	125	33			
Other Violations Causing Death / Bodily Harm	0	0	0	1	0	0	1	0	0			
Arson - Disregard for Human Life	0	0	0	0	0	0	0	0	0			
Other Violent Violations	0	0	0	0	0	0	0	0	0			
Total Violent Crimes - Crimes Against			Ū	-	Ŭ	-	-		-			
Person	3431	530	99	3384	441	105	3577	534	118			
CRIMES AGAINST PROPERTY												
Arson	15	2	0	25	0	1	25	4	0			
Break and Enter - Commercial	317	21	1	334	34	6	250	19	8			
Break and Enter – Residential	688	54	18	840	33	14	764	71	16			
Break and Enter – Other	157	17	7	172	19	6	141	15	10			
Break and Enter – Cottage and Seasonal Residence	2	0	1	11	0	2	3	0	1			
Break and Enter – Home Invasion	17	1	0	22	2	0	31	0	0			
Break and Enter - Firearms	6	0	1	1	0	0	1	0	0			
Theft Over - Bicycle	1	1	0	1	1	0	0	0	1			
Theft Over – Electricity, Gas or Telecommunications	41	4	0	47	9	1	29	20	1			
Theft Over – All Other	70	6	7	88	8	5	66	9	6			
Theft Over - Property with Serial Number	5	4	0	14	2	0	0	2	4			
Theft Over from Motor Vehicle	15	1	2	18	2	0	26	1	2			
Theft Over – Plate Validation	14	1	0	15	1	0	15	0	0			
Shoplifting Over (Effective April 1, 2008)	39	1	0	44	1	3	31	4	0			
Motor Vehicle Theft (Effective January 1, 2012)	237	7	4	274	6	4	222	17	7			
Theft Under - Bicycle	57	8	5	48	17	2	38	11	6			
Theft Under – Bicycle with Serial Number	0	0	1	1	1	0	3	2	0			
Theft Under – Electricity, Gas or Telecommunications	43	8	0	48	8	1	37	11	4			
Theft Under – All Other	1667	140	23	1617	160	19	1627	202	35			
Theft Under – Property with Serial Number	104	15	6	135	17	6	181	13	7			
Theft Under from Motor Vehicle	936	33	2	883	131	3	1599	85	1			
Theft of Plate Validation	110	1	1	108	6	0	117	0	1			
Shoplifting Under (Effective April 1, 2008)	1346	126	4	1165	108	4	1161	82	2			
Possession of Stolen Goods	0	0	1	1	0	0	0	0	0			
Possession of Stolen Goods Over	14	1	0	11	0	0	10	0	0			
Trafficking in Stolen Goods Under 5000 (Effective Jan./ 1, 2012)	0	0	0	1	0	0	2	0	0			
Possession of Stolen Goods Under	70	15	0	82	19	0	49	21	0			
Fraud	673	66	26	635	74	20	779	85	20			
Identity Theft	4	0	0	1	1	1	0	0	0			
Identity Fraud	6	0	0	5	1	0	7	1	0			
Mischief (Effective April 1, 2008)	2191	286	81	2303	288	53	2905	288	81			
Mischief to Religious Property Motivated by Hate (Extracted from 2170) (Effective April 1, 2008)	1	0	0	0	0	0	0	0	0			
Total Crimes Against Property	8846	819	191	8950	949	151	10147	963	213			

	2013 -	2013 E			2014		2013			
OFFENCE CLASSIFICATION	Northeast Avalon	Corner Brook	Labrador	Northeast Avalon	Corner Brook	Labrador	Northeast Avalon	Corner Brook	Labrador	
OTHER CRIMINAL CODE										
Prostitution (procuring)	0	0	0	0	0	0	0	0	0	
Other Prostitution	0	0	0	6	0	0	25	0	0	
Communicate for purpose of obtaining sexual	1									
services										
Explosives	7	1	0	11	0	0	15	1	0	
Weapons Trafficking	2	0	0	0	0	0	0	0	0	
Weapons Possession Contrary to Order	5	0	0	8	0	0	4	0	0	
Possession of Weapons	97	10	1	130	3	2	111	6	0	
Unauthorized Importing / Exporting Weapons	0	1	0	1	0	0	1	0	0	
Firearms Documentation / Administration	35	2	0	53	4	1	53	7	1	
Unsafe Storage of Firearm	5	0	1	8	2	0	3	1	0	
Bail Violation	1255	188	7	1036	178	3	1011	154	5	
Recog Violation	1	0	0	0	0	0	0	0	0	
Counterfeiting Currency	1	1	0	1	3	0	4	1	0	
Disturbing the Peace	364	186	13	414	161	7	537	164	19	
Escaping Custody	2	0	0	2	1	0	5	2	0	
Indecent Act	47	6	1	93	2	1	71	2	0	
Producing / Distributing Child Pornography	45	6	3	34	15	0	28	24	4	
Corrupting Morals (Amended April 1, 2008)	0	0	0	0	0	0	0	0	0	
Obstructing Public / Peace Officer	59	12	0	81	4	0	104	11	0	
Prisoner Unlawfully at Large	21	6	0	15	5	0	21	2	0	
Trespassing at Night	15	24	0	20	53	0	15	82	0	
Failure to Appear	64	42	2	63	38	0	56	38	0	
Breach of Probation	802	173	7	767	131	10	779	101	18	
Uttering Threats to Property/Animals (Extracted from 3770 and 1627) (Effective April 1, 2008)	129	23	4	124	16	0	137	19	2	
Public Incitement of Hatred (Extracted from 3770 Part VIII)	1	0	0	1	0	0	0	0	0	
Offences Against Public Order (Part II CC)	3	0	0	1	1	0	3	2	0	
Hoax – Terrorism	0	0	0	0	0	0	0		0	
Firearms and Other Offensive Weapons (Part III CC)	64	9	2	58	4	0	69	2	0	
Offences Against the Administration of Law and Justice (Part IV CC)	103	2	1	67	15	2	134	21	1	
Sexual Offences, Public Morals & Disorderly Conduct (Part V CC)	1	0	2	1	0	0	1	0	0	
Invasion of Privacy (Part VI CC)	0	0	0	1	0	0	0	0	0	
Terrorism – Commit/Instruct	1	0	0	0	0	0	0	0	0	
Offences Against the Person and Reputation (Part VII CC)	2	0	0	6	0	0	2	0	0	
Offences Against the Rights of Property (Part IX CC)	9	0	0	12	1	0	13	0	0	
Fraudulent Transactions Relating to Contracts & Trade (Part X CC)	1	0	0	3	0	0	1	0	0	
Willful and Forbidden Acts in Respect of Certain Property (Part XI CC)	1	0	0	1	1	0	0	0	0	
Offences Related to Currency (Part XII CC)	0	0	0	0	0	0	0	0	0	
Proceeds of Crime (Part Xii Cc)	1	0	0	1	0	0	2	0	0	
Attempts, Conspiracies, Accessories (Part XIII CC)	1	0	0	1	0	0	3	0	0	
Recruitment of Members by Criminal Organization	1	0	0	0	0	0	0	0	0	
Participate in Activities of Criminal Organization	0	0	0	0	0	0	0	1	0	
All other Criminal Code (includes Parts XII.1, XII.2 CC)	1	0	0	0	1	0	1	1	0	
Total Other Criminal Code	3139	692	44	3020	639	26	3209	642	50	

	2013 -	2015 E V 2015	ENT TI		2014			2013					
	Northeast	Corner		Northeast	Corner		Northeast	Corner	Labrador				
OFFENCE CLASSIFICATION	Avalon	Brook	Labrador	Avalon	Brook	Labrador	Avalon	Brook					
OTHER CRIMINAL CODE													
Total Criminal Code	15416	2041	334	15353	2029	282	16933	2139	381				
Total Controlled Drugs and Substances	362	161	36	428	88	12	617	132	27				
Total Other Federal Statues	160	44	0	97	41	1	124	63	12				
TRAFFIC VIOLATIONS													
Dangerous Operation Causing Death (Motor Vehicle)	1	0	0	0	0	0	1	1	0				
Dangerous Operation Causing Bodily Harm (Motor Vehicle)	2	0	0	0	0	0	0	0	0				
Dangerous Operation of Motor Vehicle	24	0	1	9	0	1	11	1	0				
Evading Police - Causing Death	0	0	0	0	0	0	0	0	0				
Evading Police - Causing Bodily Harm	2	0	0	0	0	0	0	1	0				
Evading Police - Operation of Motor Vehicle Evading Police	34	3	0	29	2	0	16	1	1				
Driving under the Influence of Alcohol Causing Death (Amended July 2008)	0	0	0	0	0	0	2	0	0				
Driving under the Influence of Drugs Causing Death (Effective July 2008)	0	0	0	0	0	0	0	0	0				
Driving under the Influence of Alcohol Causing Bodily Harm (Amended July 2008)	3	2	0	6	4	2	3	6	0				
Driving under the Influence of Drugs Causing Bodily Harm (Effective July 2008)	1	0	0	1	0	0	0	0	0				
Impaired (Alcohol) Operation of Motor vehicle or over 80mg (Amended July 2008)	823	128	38	1011	132	29	1124	146	52				
Impaired (Drugs) Operation of Motor vehicle or over 80mg (Effective July 2008)	96	9	3	93	11	7	87	9	8				
Failing/Refusing to Provide Breath Sample (Alcohol) (Amended July 2008)	40	2	1	46	4	0	54	4	3				
Failing/Refusing to Provide Breath Sample (Drugs) (Amended July 2008)	2	0	0	2	0	0	1	0	0				
Failing/Refusing to Provide Blood Sample (Alcohol) (Amended July 2008)	0	0	0	0	0	0	2	0	1				
Failing/Refusing to Provide Blood Sample (Drugs) (Amended July 2008)	0	0	0	0	0	0	0	0	0				
Failing to Stop or Remain causing Bodily Harm	0	0	0	0	0	3	1	0	0				
Failing to Stop or Remain	12	8	0	17	10	0	17	6	0				
Driving While Prohibited	76	0	0	58	1	2	67	0	0				
Other Criminal Code Violations	5	1	0	3	0	1	2	0	1				
Total Traffic Violations and Impaired Operations	1121	153	43	1275	164	45	1388	175	66				
Provincial Traffic Offences													
Failure to Stop or Remain	1253	192	51	1487	202	55	1344	184	61				
Dangerous Driving Without Due Attention	44	3	5	33	2	2	33	3	3				
Driving While Disqualified / Suspended	57	11	3	40	10	1	31	5	2				
Other Moving Traffic Violations	15057	2291	1810	16110	1628	1803	16406	1601	1371				

	TABLE 8
2013 - 2015 EVENT TREND	2013 - 2015 EVENT TREND

2013 - 2015 EVENT I KEND													
		2015			2014			2013					
OFFENCE CLASSIFICATION	Northeast Avalon	Corner Brook	Labrador	Northeast Avalon	Corner Brook	Labrador	Northeast Avalon	Corner Brook	Labrador				
Provincial Traffic Offences													
Parking Violations	1174	1078	261	1968	598	431	1124	535	250				
Drivers License Seizure	6	1	0	9	0	3	5	0	0				
Roadside Suspension	302	20	2	372	8	4	442	26	2				
Checkstop Program	4	42	5	3	19	1	4	8	13				
Insurance Coverage Violation	1223	75	21	1116	69	29	1111	42	33				
Other Traffic - Written Warning	12	0	2	10	1	2	6	0	2				
Total Provincial Traffic Offences	19132	3713	2160	21148	2537	2331	20506	2404	1737				
MOTOR VEHICLE ACCIDENTS													
Fatal Collisions	12	0	1	3	1	1	7	0	0				
Non-Fatal Injury Collisions	1172	88	17	1090	94	20	1121	87	39				
Non-Reportable Collisions	309	93	8	293	74	16	238	57	15				
Property Damage Collisions	3427	336	126	3980	366	162	4038	454	228				
Dangerous Operation Causing Death while Street Racing (Effective January 2008)	1	0	0	0	0	0	0	0	0				
Negligence – Bodily Harm – Street Racing	0	0	0	0	0	0	0	0	0				
Dangerous Operation Motor Vehicle – Street Racing (Effective January 2008)	0	0	0	0	0	0	0	0	0				
Total Motor Vehicle Accidents	4921	517	152	5366	535	199	5404	598	282				

CRIMES AGAINST PERSON

TABLE 9 2015 CRIMES AGAINST PERSON OFFENCES – ALL JURSIDICTIONS

CLASSIFICATION	COUNT
Assault (Level 1)	1683
Uttering Threats to Person (Amended April 1, 2008)	1234
Criminal Harassment	327
Assault with Weapon Causing Bodily Harm (Level 2)	183
Sexual Assault	181
Robbery with Other Offensive Weapon	82
Indecent Communication (formerly Threatening/Harassing Phone Calls)(Amended March 8, 2014)	63
Other Robbery	56
Assault against Peace/Police Officer	53
Discharging a Firearm with Intent	33
Assaults – Other	28
Forcible Confinement	19
Aggravated Assault (Level 3)	17
Luring a Child via Computer (formerly 3461)	16
Sexual Interference - 16 years	13
Robbery with Firearm	13
Using Firearm or Imitation in Commission of Offense (formerly 3360) (Effective April 1, 2008)	8
Pointing a Firearm	8
Sexual Touching	7
Assault against Peace/Police Officer with Weapon	5
Sexual Exploitation – 16 years	5
Extortion	5
Voyeurism	4
Attempted Murder	2
Non-Consensual distribution of Intimate Image	2
Abduction (No Custody Order)	2
Sexual Explicit Material to Child with Intent	2
Abduction under 14	1
Murder 1 st Degree	1
Conspiracy to Commit Murder	1
Sexual Exploitation – Person with a disability	1
Murder 2 nd Degree	1
Aggravated Sexual Assault	1
Sexual Assault with a Weapon	1
Corrupting Morals of a Child	1
Assault against Peace/Police Officer – Aggravated	1
TOTAL	4060

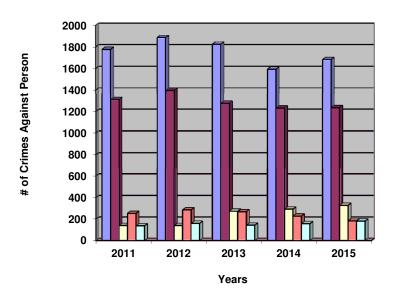
Table 9: 2015 Overall Crimes against Person Offences – All Jurisdictions

TABLE 10 2011 - 2015 CRIMES AGAINST PERSON – ALL JURISDICTIONS

2011 - 2015 CRIMES AGAINST PERSON – ALL JUH					
CLASSIFICATION	2015	2014	2013	2012	2011
VIOLATIONS CAUSING DEATH					-
Murder 1 st Degree	1	1	1	0	2
Murder 2 nd Degree	1	0	1	0	1
Manslaughter	0	0	0	0	1
ATTEMPTING THE COMMISSION OF A CAPITAL			1		
Attempted Murder	2	1	0	0	2
Conspiracy to Commit Murder	1	1	0	0	0
SEXUAL ASSAULTS					
Aggravated Sexual Assault	1	0	1	0	0
Sexual Assault with a Weapon	1	0	1	5	2
Sexual Assault	181	157	143	160	137
Sexual Interference – 16 yrs (formerly 1340) (Amended July 2008)	13	10	7	6	4
Invitation to Sexual Touching – 16 yrs (formerly 1340) (Amended July 2008)	7	9	10	8	4
Sexual Exploitation – 16 yrs (formerly 1340) (Amended July 2008)	5	3	5	0	3
Sexual Exploitation – person with disability	1	2	1	1	2
Incest (formerly 1340) (Effective April 1, 2008)	0	0	2	1	0
Corrupting Morals of a Child	1	0	2	0	0
Luring a Child Via Computer (formerly 3461) (Effective April 1, 2008)	16	15	15	13	13
Non-Consensual distribution of Intimate Image (Effective April 2015)	2	-	-	-	-
Voyeurism	4	5	3	0	1
Sex Explicit Material to Child with Intent	2	0	3	-	-
Anal Intercourse	0	0	1	- 1	- 0
	0	0	1	1	0
ASSAULTS	17	10	7	9	14
Aggravated Assault	17	12	7		14
Assault with a Weapon or Causing Bodily Harm	183	227	268	286	253
Assault	1683	1598	1825	1886	1777
Unlawfully Causing Bodily Harm (Extracted from 3717) (Amended April 2008)	0	1	0	0	1
Discharge Firearm with Intent	33	30	24	25	16
Using Firearm in Commission of Offence (formerly 3360) (Effective April 1, 2008)	8	7	9	14	12
Pointing a Firearm (formerly 3385) (Effective April 1, 2011)	8	11	8	6	4
Assault against a Peace/Public Officer	53	61	72	81	68
Assault to Officer with Weapon	5	5	0	3	3
Assault to Officer – Aggravated	1	0	0	1	0
Criminal Negligence Causing Bodily Harm	0	1	0	0	0
Other Assaults	28	26	28	22	31
VIOLATIONS RESULATING IN DEPRIVATION OF FI	REEDO	М			
Kidnapping	0	1	0	1	2
Kidnapping – Sec 279(1A-C)	0	0	2	0	0
Forcible Confinement	19	17	17	10	7
Hostage-Taking	0	0	1	1	1
Abduction Under 14	1	1	3	5	5
Abduction Under 16	0	0	0	0	1
Abduction (Contravening a Custody Order)	0	1	0	1	0
Abduction (No Custody Order)	2	2	4	0	5
OTHER VIOLATIONS INVOLVING VIOLENCE OR THREAT				U	5
Robbery with Firearm	13	13		5	3
	-	59	10	5 44	<u> </u>
Robbery with Other Offensive Weapon	82		66		
Robbery – Other	56	58	44	55	27
Extortion	5	13	5	4	5
Criminal Harassment	327	292	273	140	140
Intimidation of a Justice System Participant or a Journalist (formerly 3791) (Effective	0	0	1	0	0
April 1, 2008)				÷	-
Intimidation of a Non-Justice System Participant (formerly 3791) (Effective April 1, 2008)	0	0	5	0	0
Harassing Phone Calls (formerly 3530) (Effective April 1, 2008)	63	62	86	110	122
Uttering Threats to Person (Amended April 1, 2008)	1234	1231	1274	1397	1307
Other Violations causing Death/Bodily Harm	0	1	1	0	2
Arson – Disregard for Human Life	0	0	0	0	2
Other Violent Violations	0	1	0	0	2
TOTAL	4060	3929	4229	4301	4026
Table 10: 2011-2015 Crimes against Person Comparison – All Jurisdie					

Table 10: 2011-2015 Crimes against Person Comparison – All Jurisdictions





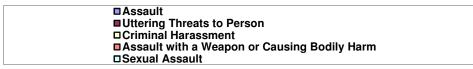


Figure 1: Top Five Crimes against Person – 5 Year Comparison

In 2015, we can see a slight increase in three categories from 2014 (Assault, Uttering Threats, and Sexual Assault). In 2015, these top five crimes accounted for 91.1% of all Crimes against Persons.

VICTIMS OF VIOLENCE

2011 - 2015 VICTIMS OF VIOLENCE				CUSED	
RELATIONSHIP TO ACCUSED	2015	2014	2013	2012	2011
Authority Figure	60	37	65	99	79
Boyfriend/Girlfriend	186	237	229	266	220
Business Relationship	61	52	59	77	73
Casual Acquaintance	302	285	384	354	497
Child	37	40	62	70	56
Criminal Relationship	40	38	20	21	20
Ex-Boyfriend/Ex-Girlfriend	173	146	213	233	262
Extended Family	27	29	38	44	42
Friend	121	110	168	148	140
Intimate Relationship – Other	33	18	19	27	20
Neighbor	44	44	58	89	61
Other Immediate Family	59	52	86	73	75
Parent/Guardian	139	151	124	148	137
Separated/Divorced	23	26	33	33	50
Spouse	94	105	89	103	77
Step-Child	7	11	12	9	15
Step-Parent	10	25	17	18	15
Stranger	1004	903	1176	1230	1143
TOTAL	2420	2309	2852	3042	2982

TABLE 11 2011 - 2015 VICTIMS OF VIOLENCE BY RELATIONSHIP TO ACCUSED

Table 11: Victims of Violence – 5 year Comparison by Relationship to Victim In 2015, the top reported relationship was Stranger, where the perpetrator is unknown to the victim prior to the assault, comprising 41.5% of all violent violations.

TABLE 12 2013 - 2014 VICTIMS OF VIOLENCE BY RELATIONSHIP TO ACCUSED

VIOLATIONS CAUSING DEATH

Murder, 1st Degree Murder, 2nd Degree Attempted Murder Conspiracy to Commit Murder SEXUAL ASSAULTS Aggravated Sexual Assault Sexual Assault with Weapon Sexual Assault Sexual Interference – 16 yrs Invitation to Sexual Touching Sexual Exploitation Incest Corrupting Morals of Child Luring a Child via Computer Sex Explicit Material to Child – Intent Anal Intercourse Voyeurism ASSAULTS Aggravated Assault Assault with Weapon Assault Unlawfully Causing Bodily Harm Using Firearm (or Imitation) Pointing a Firearm Assault against Peace/Police Officer Other Assaults Discharge a Firearm with Intent Criminal Negligence Causing Harm DEPRIVATION OF FREEDOM Kidnapping Sex 279 (1A—C) Forcible Confinement Hostage-Taking Abduction Under 14

Abduction (No Custody Order)

VIOLENCE or THREAT OF VIOLENCE Robbery with Firearm Robbery with Other Offensive Weapon Other Robbery Extortion Intimidation – Justice System Participant/Journalist Intimidation – Non-Justice Participant Criminal Harassment Threatening/Harassing Phone Calls Uttering Threats to Person Other Violations Causing Death/Bodily Harm

	VIOLATION DEA	IS CAUSING ATH	SEXUAL A	ASSAULTS	ASSA	ULTS		ATION OF CDOM		or THREAT DLENCE
	2015	2014	2015	2014	2015	2014	2015	2014	2015	2014
Authority Figure	0	0	7	2	43	26	0	0	10	9
Boyfriend/Girlfriend	0	0	9	8	152	196	4	5	22	28
Business Relationship	1	0	6	2	43	41	0	1	11	8
Casual Acquaintance	1	0	32	22	225	206	4	1	40	56
Child	0	0	2	1	32	37	0	0	3	2
Criminal Relationship	0	0	1	1	36	34	0	0	3	3
Ex-Boyfriend/Ex- Girlfriend	1	0	19	8	114	98	5	3	34	37
Extended Family	0	0	13	4	14	19	0	0	0	6
Friend	0	0	19	16	85	82	0	1	17	11
Intimate Relationship – Other	0	0	1	2	24	14	4	1	4	1
Neighbor	0	0	1	2	37	26	0	1	6	15
Other Immediate Family	0	1	9	4	42	36	1	1	7	11
Parent/Guardian	0	0	12	12	112	118	2	2	13	19
Separated/Divorced	0	0	0	1	16	17	0	1	7	7
Spouse	0	0	4	5	82	83	1	0	7	17
Step-Child	0	0	0	3	7	5	0	0	0	3
Step-Parent	0	0	0	6	9	11	0	0	1	8
Stranger	1	3	76	61	787	692	2	2	137	144
TOTAL	4	4	211	160	1860	1741	23	19	322	385

Table 13
2011 - 2015 VICTIMS OF VIOLENCE BY GENDER AND CLASSIFICATION

2011 - 2015 VICTIMS OF VIOLENCE BY GENDER AND CLASSIFICATION															
		2015	6	F	2014	6	F	2013	C		2012	6		2011	6
	F	Μ	0	F	Μ	0	F	M	0	F	М	0	F	М	0
Classification		1	1	-			1		-		1	1	1	1	
Murder, 1 st Degree	0	1	0	0	1	0	1	1	0	0	0	0	2	0	0
Murder, 2 nd Degree	0	1	0	0	0	0	0	1	0	0	0	0	2	0	0
Manslaughter	0	0	0	0	0	0	0	0	0	0	0	0	4	0	0
Attempted Murder	0	2	0	0	2	0	0	0	0	0	0	0	1	3	0
Conspiracy to Commit Murder	0	0	0	0	1	0	0	0	0	0	0	0	0	0	0
VIOLATIONS CAUSING DEATH	0	4	0	0	4	0	1	2	0	0	0	0	9	3	0
Aggravated Sexual Assault	0	1	0	0	0	0	1	0	0	0	0	0	0	0	0
Sexual Assault with a Weapon	1	0	0	0	0	0	1	0	0	5	0	0	1	1	0
Sexual Assault	147	35	3	114	26	3	106	26	1	118	34	4	96	28	0
Sexual Interference	11	2	0	5	4	0	5	2	0	6	0	0	5	0	0
Invitation to Sexual Touching	2	2	0	2	2	0	6	2	0	2	1	0	3	1	0
Sexual Exploitation	3	1	0	3	0	0	2	2	0	0	0	0	0	1	0
Sexual Exploitation of Person with Disability	1	0	0	0	0	0	1	0	0	0	1	0	1	1	0
Incest	0	0	0	0	0	0	1	0	0	1	0	0	0	0	0
Corrupting Morals of Child	0	0	0	0	0	0	2	0	0	0	0	0	0	0	0
Sex Explicit Material to Child - Intent	0	0	0	2	0	0	2	0	0	0	0	0	0	0	0
Non-Consensual – Intimate Image	2	0	0	-	-	-	-	-	-	-	-	-	-	-	-
Luring a Child Via Computer	2	0	0	2	0	0	3	0	0	4	0	2	8	4	0
Anal Intercourse	0	0	0	0	0	0	1	0	0	0	1	0	0	0	0
Voyeurism	0	1	0	0	0	0	2	0	0	0	0	0	1	0	0
SEXUAL ASSAULTS	169	42	3	128	32	3	133	32	1	136	37	6	115	36	0
Aggravated Assault	4	14	0	4	10	0	0	8	0	2	7	0	7	9	0
Assault with a Weapon	82	118	0	86	161	2	98	200	3	105	220	2	85	187	0
Assault	763	771	8	668	704	24	844	819	27	849	908	17	743	843	4
Unlawfully Causing Bodily Harm	0	0	0	1 0	0	0	0 3	0	0	0	0	0	0	1 0	0
Discharge a Firearm with Intent Using Firearm (or imitation)	0	0	0	0	0	0	0	1	0	0	0	0	4	3	0
Pointing a Firearm	0	0	0	1	1	0	1	1	0	1	0	0	3	1	0
Assault Against a Peace/Public Officer	20	56	1	16	59	2	31	70	2	40	82	1	31	58	0
Assault to Peace/Public Officer – Weapon	1	5	0	2	6	0	0	0	0	2	2	0	1	6	0
Assault to Peace/Public Officer - Aggravated	0	1	0	0	0	0	0	0	0	1	1	0	0	0	0
Criminal Negligence Causing Bodily Harm	0	0	0	0	1	0	0	0	0	0	0	0	0	0	0
Other Assaults	17	6	0	6	13	0	15	10	1	14	5	1	8	25	0
ASSAULTS	888	971	9	784	955	28	992	1114	33	1014	1225	21	882	1133	4
Kidnapping Sec 279 (1A-C)	0	0	0	1	0	0	2	0	0	1	0	0	1	0	0
Forcible Confinement	21	1	0	15	2	0	16	3	0	10	0	0	6	4	0
Hostage-Taking	0	0	0	0	0	0	0	1	0	0	0	0	0	0	0
Abduction Under 14	0	0	0	0	0	0	0	0	0	2	2	1	3	0	0
Abduction Under 16	0	0	0	0	0	0	0	0	0	0	0	0	0	1	0
Abduction (Contravening a Custody Order) Abduction (No Custody Order)	0	1	0	0	0	0	0	2	0	1 0	0	0	4	0	0
DEPRIVATION OF FREEDOM	21	2	0	16	3	0	18	6	0	14	2	1	4	6 1	0
Robbery with Firearm	1	3	0	4	6	0	2	4	0	1	1	0	14	0	0
Robbery with Other Offensive Weapon	10	19	0	17	14	0	7	28	0	14	30	0	9	21	0
Other Robbery	13	10	0	13	16	0	15	15	0	15	22	0	6	11	0
Extortion	0	2	0	1	1	0	2	1	0	0	0	0	0	1	0
Intimidation of a Justice System Participant or Journalist	0	0	0	0	0	0	1	0	0	0	0	0	0	0	0
Intimidation of a Non-Justice Participant	0	0	0	0	0	0	1	0	0	0	0	0	0	0	0
Criminal Harassment	16	1	0	18	6	0	23	7	0	26	10	0	90	32	0
Indecent Communication (formerly Harassing Phone Calls)	3	1	0	2	0	0	7	5	0	11	12	0	71	29	0
Uttering Threats to Person	132	111	0	140	147	0	216	214	1	231	237	2	248	257	0
Arson	0	0	0	0	0	0	0	0	0	0	0	0	0	4	0
Violations Causing Death/Bodily Harm – Other	0	0	0	0	0	0	0	0	0	0	0	0	2	1	0
Other Violent Violations	0	0	0	0	0	0	0	0	0	0	0	0	1	0	0
VIOLENCE or THREAT OF VIOLENCE	175	147	0	195	190	0	274	274	1	298	312	2	428	356	0
Total Victim Violations	1253	1166	12	1123	1184	31	1418	1428	35	1462	1576	30	1448	1534	4
Total Victims of Violence	1064	1029	12	939	1027	31	1187	1241	35	1234	1356	27	1286	1349	4
Total Victim Viclations is t															

Total Victim Violations is the total number of offences which have been reported by a victim in an incident.

For example, one male may be a victim of a Robbery with Firearm and Assault and one female may be a victim of Assault and

Uttering Threats to a Person.

Total Count = 1 male victim reporting 2 offences.

= 1 female victim reporting 2 offences.

Total Victim Violations = 4

Total Victims of Violence = 2

Victims of Violence can be victims of more than one violent offence.

			Т	able 1	.4								
2015 VICTIMS OF VIOLENCE BY AGE, GENDER AND CLASSIFICATION													
	~	18	18 -	- 29	30	-49	50	-64	>	64		Other*	
	F	Μ	F	Μ	F	Μ	F	Μ	F	М	F	М	
Classification													
Murder, 1 st Degree	0	0	0	0	0	0	0	1	0	0	0	0	
Murder 2 nd Degree	0	0	0	0	0	1	0	0	0	0	0	0	

	F	Μ	F	Μ	F	Μ	F	Μ	F	Μ	F	Μ	0
Classification		-				-	-			-			
Murder, 1 st Degree	0	0	0	0	0	0	0	1	0	0	0	0	0
Murder 2 nd Degree	0	0	0	0	0	1	0	0	0	0	0	0	0
Attempted Murder	0	0	0	1	0	0	0	1	0	0	0	0	0
VIOLATIONS CAUSING DEATH													
Sexual Assault - Aggravated	0	0	0	0	0	1	0	0	0	0	0	0	0
Sexual Assault – Weapon	0	0	0	0	1	0	0	0	0	0	0	0	0
Sexual Assault	54	13	47	5	23	6	15	8	2	0	6	3	3
Sexual Interference	9	2	0	0	0	0	1	0	0	0	1	0	0
Invitation to Sexual Touching	2	2	0	0	0	0	0	0	0	0	0	0	0
Sexual Exploitation	2	0	0	1	0	0	0	0	0	0	1	0	0
Sex Explicit Material to Child - Intent	1	0	0	0	0	0	0	0	0	0	0	0	0
Luring a Child Via Computer	2	0	0	0	0	0	0	0	0	0	0	0	0
Voyeurism	0	0	0	1	0	0	0	0	0	0	0	0	0
Non-Consensual – Intimate Image	2	0	0	0	0	0	0	0	0	0	0	0	0
SEXUAL ASSAULTS													
Aggravated Assault	0	1	3	7	1	4	0	2	0	0	0	0	0
Assault with a Weapon	5	8	31	44	36	42	7	11	0	2	3	11	0
Assault	134	158	242	197	274	234	68	101	16	14	8	29	67
Unlawfully Causing Bodily Harm	0	0	0	0	0	0	0	0	0	0	0	0	0
Discharging a Firearm	0	0	1	0	0	0	0	0	0	0	0	0	0
Assault Against a Peace/Public Officer	0	0	4	5	5	4	0	1	0	0	11	46	1
Assault Against Peace Officer - Weapon	0	0	0	1	1	0	0	0	0	0	0	4	0
Assault Against Peace/Public - Aggravated	0	0	0	0	0	0	0	0	0	0	0	1	0
Other Assaults	4	3	5	3	6	0	1	0	0	0	1	0	0
ASSAULTS													
Kidnapping Sec 279 (1A-C)	0	0	0	0	0	0	0	0	0	0	0	0	0
Forcible Confinement	4	0	9	1	7	0	1	0	0	0	0	0	0
Abduction (No Custody Order)	0	0	0	0	0	0	0	0	0	0	0	1	0
DEPRIVATION OF FREEDOM													
Robbery with Firearm	0	0	1	2	0	0	0	1	0	0	0	0	0
Robbery with Other Offensive Weapon	1	0	7	10	2	7	0	1	0	1	0	0	0
Other Robbery	1	2	7	4	2	2	3	1	0	0	0	1	0
Extortion	0	0	1	0	0	0	0	0	0	1	0	0	0
Criminal Harassment	2	0	5	0	7	1	1	0	0	0	1	0	0
Indecent Communication	1	1	0	0	2	0	0	0	0	0	0	0	0
(formerly Harassing Phone Calls)									-				
Uttering Threats to Person	15	14	46	33	50	32	13	12	1	1	7	19	0
VIOLENCE or THREAT OF VIOLENCE			_	_	_			_			_		_
Total Victim Violations	239	204	409	315	417	334	110	140	19	19	39	115	71

*Other denotes where Gender and/or Date of Birth is not specified or the age is less than or equal to 0 years of age. Total Victim Violations is the total number of offences which have been reported by a victim in an incident.

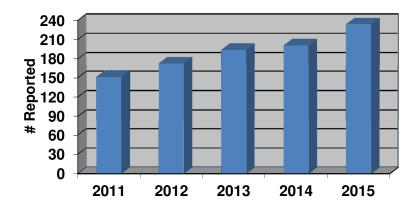


FIGURE 2 2010 - 2014 Reported Sexual Assaults

Figure 2: 2010 - 2014 Reported Sexual Assaults

Figure 2: Reported Sexual Assaults includes the following Sexual Assault violations –Sexual Assault, Sexual Interference, Invitation to Sexual Touching, Sexual Exploitation, Sexual Explicit Material to Child with Intent, Luring a Child via Computer, Voyeurism, and Non-Consensual Distribution – Intimate Image.

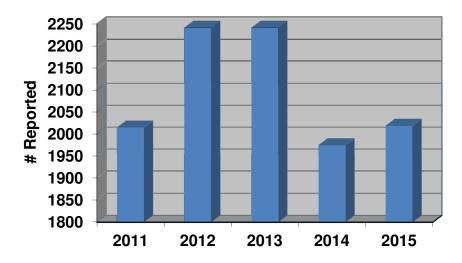


FIGURE 3 2010 - 2014 Reported Assaults

Figure 3: 2010 - 2014 Reported Assaults

Figure 3: Reported Assaults includes the following Assault violations – Aggravated Assault, Assault with a Weapon, Assault, Unlawfully Causing Bodily Harm, Pointing a Firearm, Assault against a Peace/Public Officer, Assault against a Peace Officer with Weapon, Criminal Negligence Causing Bodily Harm, and Other Assaults.

ROBBERIES

Table 15								
2015 ROBBERIES BY	CLASSIFICATION							

CLASSIFICATION	COUNT	CLEARED BY CHARGE
Robbery – With Firearm	13	4
Robbery – With Other Offensive Weapon	82	41
Other Robbery	56	18
TOTAL	151	63

Table 15: 2015 Robberies by Classification

We see that Robbery – Other Offensive Weapon comprised 54.3% of all total robberies with 50.0% of these cleared by way of charge. Figure 4 shows an overall break down of all Robberies in 2015.

 TABLE 16

 2011 - 2015 ROBBERIES BY CLASSIFICATION

CLASSIFICATION	2015	2014	2013	2012	2011
Robbery – With Firearm	13	13	10	5	3
Robbery – With Other Offensive Weapon	82	59	66	44	44
Other Robbery	56	58	44	55	27
TOTAL	151	130	120	104	74

Table 16: 2011 - 2015 Robberies by Classification

In 2015, the total number of reported Robberies increased from 2014 by 15.3%.

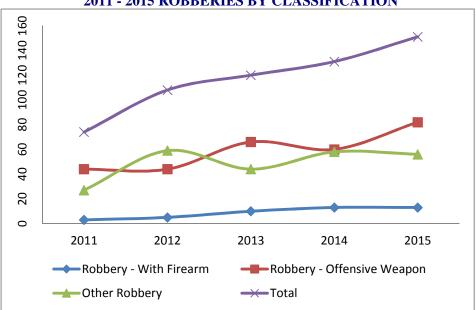


FIGURE 4 2011 - 2015 ROBBERIES BY CLASSIFICATION

2015 KOBBERIES BY DISTRICT								
DISTRICT	COUNT	PERCENTAGE (%)						
North East Avalon	146	96.7						
Corner Brook	5	3.3						
Labrador	0	0						
TOTAL	151	100%						

TABLE 172015 ROBBERIES BY DISTRICT

Table 17: 2015 Robberies by District

In 2015, the North East Avalon District saw 96.7% of all Robberies. This is not surprising, as it is the largest of the three districts.

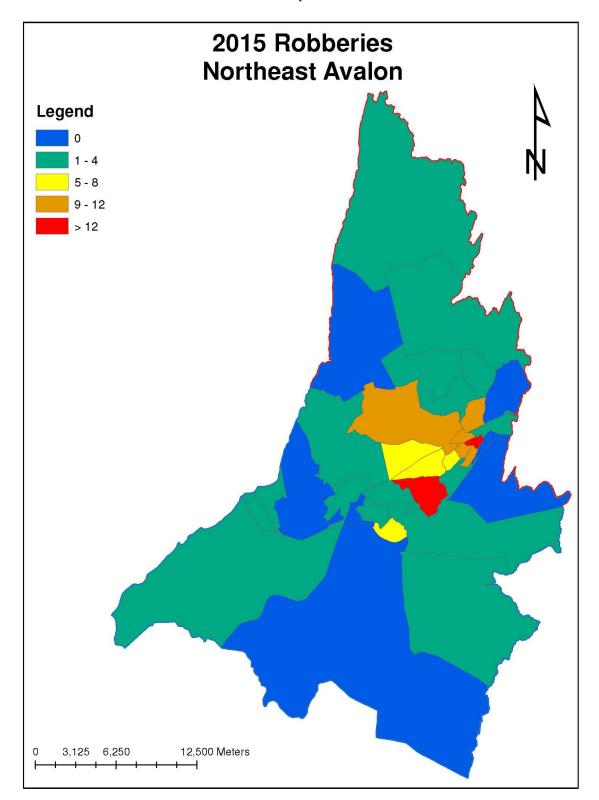
TABLE 182015 ROBBERIES BY MUNICIPALITY

MUNICIPALITY	TOTAL
St. John's	124
Mount Pearl	10
Corner Brook	5
Paradise	5
Conception Bay South	3
Portugal Cove – St. Philips	2
Pouch Cove	1
Torbay	1
Wabush, Labrador City, Logy Bay-Middle Cove-Outer Cove, Bauline, Flatrock,	0
Torbay, Churchill Falls, Petty Harbour-Maddox Cove, Outside Jurisdiction	0
TOTAL	151

Table 18: 2015 Robberies by Municipality

The largest percentage of reported Robberies was in St. John's at 82.1%.

Map 2



CRIMES AGAINST PROPERTY

TABLE 19

2015 CRIMES AGAINST PROPERTY – ALL JURISDICTIONS

CLASSIFICATION	COUNT
Mischief	2558
Theft under \$5000 – Other	1830
Shoplifting under \$5000	1476
Theft under \$5000 from Motor Vehicle	971
Break and Enter – Residential	760
Fraud	765
Break and Enter – Commercial	339
Motor Vehicle Theft	248
Break and Enter – Other	181
Theft under \$5000 – Serial Number	125
Theft of Plate Validation under \$5000	112
Possession of Stolen Goods under \$5000	85
Theft over \$5000 – Other	83
Theft under \$5000 – Bicycle	70
Theft under \$5000 - Electricity, Gas, or Telecommunications	51
Theft over \$5000 – Electricity, Gas, or Telecommunications	45
Shoplifting over \$5000	40
Theft Over from Motor Vehicle	18
Break and Enter – Home Invasion	18
Arson	17
Theft Over – Plate Validation	15
Possession of Stolen Goods Over	15
Theft Over – Property with Serial Number	9
Break and Enter - Firearms	7
Identity Fraud	6
Identity Theft	4
Break and Enter – Cottage and Seasonal Residence	3
Theft Over - Bicycle	2
Possession of Stolen Goods	1
Theft Under – Bicycle with Serial Number	1
Mischief to Religious Property Motivated by Hated	1
TOTAL	9856

2010-2014 CRIMES AGAINST PROPERTY – ALL JURISDICTIONS					
CLASSIFICATION	2015	2014	2013	2012	2011
	NAL CO 17	26	29	38	48
Arson BREAK	-	-	29	30	40
Break and Enter – Commercial	339	374	277	312	287
Break and Enter – Commercial Break and Enter – Residential	760	887	851	1099	1175
Break and Enter – Nesidential	181	197	166	207	226
Break and Enter – Firearms	7	197	100	0	3
Break and Enter – Home Invasion	18	24	31	15	34
	18	0	4	20	<u>34</u>
Break and Enter – Cottage and Seasonal Residence		0	4	20	18
	HEFT	2	1	1	3
Theft Over – Bicycle	2	2	1	1	3
Theft Over –	45	57	50	43	1
Electricity, Gas or Telecommunications	02	101	0.1	(5	70
Theft Over – Other	83	101	81	65	79
Theft of Motor Vehicle Over \$5000 (Expired	-	-	-	-	200
January 1, 2012)	10	20	20	22	17
Theft Over \$5000 from a Motor Vehicle	18	20	29	32	15
Theft over \$5000 – Serial Number	9	16	34	14	8
Theft of Plate Validation over \$5000	15	16	15	19	19
Motor Vehicle Theft (Effective January 1, 2012)	248	284	246	297	-
Theft Under – Bicycle	70	67	55	56	66
Theft Under – Bicycle with Serial Number	1	2	5	1	0
Theft Under – Electricity, Gas or Telecommunications	51	57	52	52	68
Theft Under – Other	1830	1796	1864	1965	1900
Theft of Motor Vehicle Under \$5000 (Expired					
January 1, 2012)	-	-	-	-	168
Theft Under \$5000 from a Motor Vehicle	971	1017	1685	1014	1556
Theft under \$5000 – Serial Number	125	158	201	87	137
Theft of Plate Validation under \$5000	112	114	118	242	180
Shoplifting over \$5000 (Effective April 1, 2008) (Theft over – shoplifting included)	40	47	35	36	49
Shoplifting under \$5000 (Effective April 1,					
2008)(Theft under-shoplifting included)	1476	1278	1245	1287	1302
Possession of Stolen Goods	1		0	2	138
Possession of Stolen Goods over \$5000	15	11	10	5	-
Transferring of Stolen Goods under \$5000	0	1	2	1	-
Possession of Stolen Goods under \$5000	85	102	70	79	-
Fraud	765	729	884	686	680
Identity Fraud	6	6	8	3	2
Identity Theft	4	3	0	2	0
	2558	2644	3274	3314	3408
Mischief (Effective April 1, 2008)	2338	2044	3214	3314	3408
Mischief to Religious Property Motivated by Hate (Effective April 1, 2008)	1	0	0	0	1
TOTAL	9856	10050	11323	10994	11771

TABLE 20 2010-2014 CRIMES AGAINST PROPERTY - ALL JURISDICTIONS

<u>Table 20: 2011 - 2015 Crimes Against Property – All Jurisdictions</u> Table 20 shows that in comparison to 2014 there was a decline in Crimes against Property in 2015 by 1.9%.

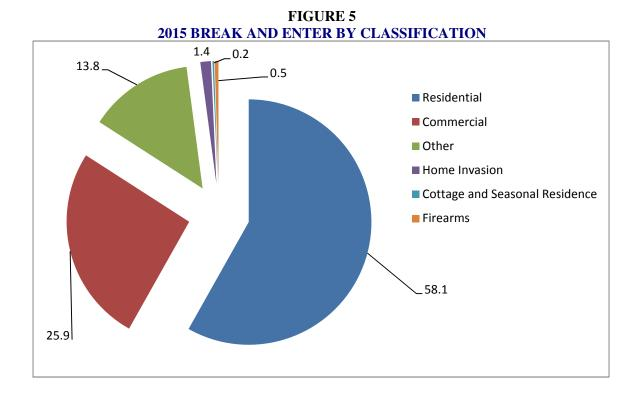
BREAK AND ENTER

TABLE 21				
2015 BREAK AND ENTER BY CLASSIFICATION				

CLASSIFICATION	COUNT	CLEARED BY CHARGE
Break and Enter – Residential	760	88
Break and Enter – Commercial	339	37
Break and Enter – Other	181	23
Break and Enter – Home Invasion	18	9
Break and Enter – Cottage and Seasonal Residence	3	0
Break and Enter – Firearms	7	0
TOTAL	1308	157

Table 21: 2015 Break and Enter by Classification

In 2015, Break and Enter – Residential made up 58.1% of all reported Break and Enters. We also see that 12.0% of all Break and Enters were cleared by way of charge.



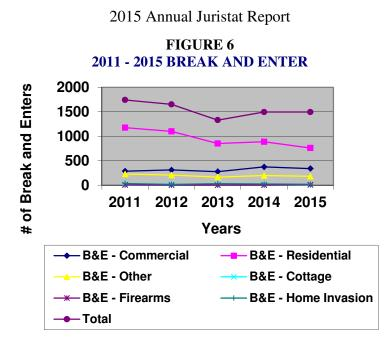


TABLE 222015 BREAK AND ENTER BY DISTRICT

DISTRICT	COUNT	PERCENTAGE (%)		
North East Avalon	1187	90.8		
Corner Brook	93	7.1		
Labrador	28	2.1		
TOTAL	1308	100%		

Table 22: 2015 Break and Enter by District

90.8% of all reported Break and Enters were committed in the North East Avalon District.

2015 BREAK AND ENTER BY MUNICIPALITY					
MUNICIPALITY	COUNT	PERCENTAGE (%)			
St. John's	796	60.8			
Mount Pearl	133	10.1			
Conception Bay South	108	8.2			
Corner Brook	94	7.2			
Paradise	67	5.1			
Portugal Cove – St. Phillips	27	2.1			
Torbay	36	2.8			
Labrador City	19	1.5			
Pouch Cove	4	0.3			
Logy Bay – Middle Cove – Outer Cove	10	0.8			
Wabush	7	0.5			
Churchill Falls	2	0.2			
Flatrock	4	0.3			
Petty Harbour – Maddox Cove	0	0			
Bauline	1	0.1			
TOTAL	1308	100%			

TABLE 232015 BREAK AND ENTER BY MUNICIPALITY

Table 23: 2015 Break and Enter by Municipality

St. John's was the municipality with the most Break and Enters in 2015 with 796 out of a total 1308, totaling 60.8%. Mount Pearl had the second largest amount of Break and Enters with 133, or 10.1% of the total number.

2015 BREAK AND ENTER BY GENDER				
ROLE	MALE	FEMALE	TOTAL	
Adult Charged	143	21	164	
Youth Charged	30	4	34	
TOTAL	173	25	198	

TABLE 24

Table 24: 2015 Break and Enter by Gender

Adult males comprised the largest proportion of Break and Enter Offenders, at 85.8% of the total charged.

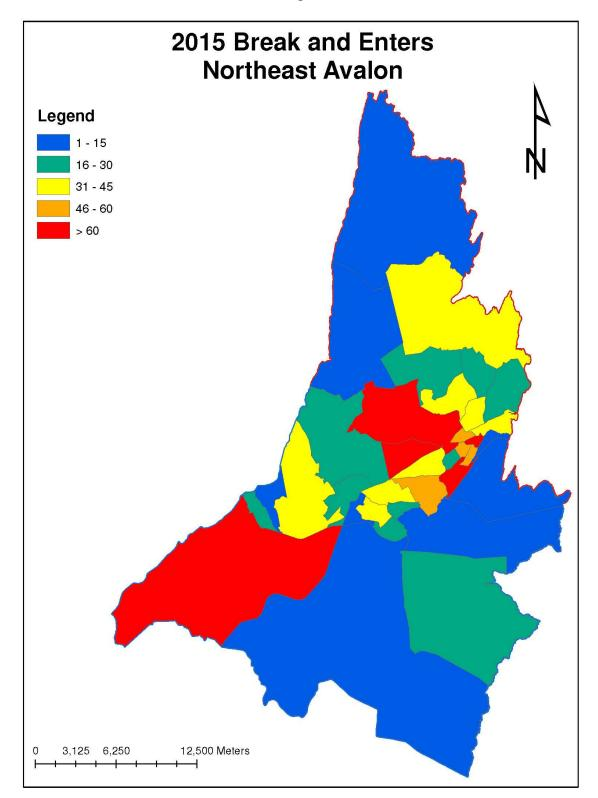
TABLE 25

2015 BREAK AND ENTER BY AGE CHARGED TOTAL AGE Male Female Under 18 30 4 34 18-24 40 6 46 25-29 38 4 42 30-44 56 10 66 45-59 9 14 5 60 and Over 0 0 0 TOTAL 25 173 198

Table 25: 2015 Break and Enter Offenders by Age

In 2015, we see that the most predominant age category for charged is 30-44, totaling 32.4%.

Map 3



MOTOR VEHICLE THEFT

TABLE 26 2015 MOTOR VEHICLE THEFT BY CLASSIFICATION

CLASSIFICATION	2015	CLEARED BY CHARGE		
Motor Vehicle Theft (Effective January 1, 2012)	248	20		
TOTAL	248	20		

Table 26: 2015 Motor Vehicle Theft by Classification

For 2015, there were a reported 248 Motor Vehicle Thefts resulting in 8.1% being cleared by charge.

TABLE 27 2011 - 2015 MOTOR VEHICLE THEFT

CLASSIFICATION		2014	2013	2012	2011
Motor Vehicle Theft (Effective January 1, 2012)		284	246	297	-
Theft of Motor Vehicle Over \$5000 (Expired January 1, 2012)		-	-	-	200
Theft of Motor Vehicle Under \$5000 (Expired January 1, 2012)		-	-	-	168
TOTAL		284	246	297	368

Table 27: 2011-2015 Motor Vehicle Theft

In 2015, there was a decrease in Motor Vehicle Theft by 12.7% compared to 2014. Please note that as of January 1, 2012, the UCR codes 'Theft of Motor Vehicle Over \$5000' and 'Theft of Motor Vehicle Under \$5000' have expired and are replaced by the UCR code 'Motor Vehicle Theft'.

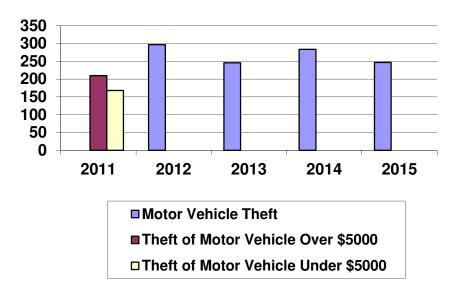


FIGURE 7 2011-2015 MOTOR VEHICLE THEFT

DISTRICT	COUNT	PERCENTAGE%
North East Avalon	237	95.6
Corner Brook	7	2.8
Labrador	4	1.6
TOTAL	248	100%

TABLE 282015 MOTOR VEHICLE THEFT BY DISTRICT

Table 28: 2015 Motor Vehicle Theft by District

In 2015, the North East Avalon District had 95.6% of all reported motor vehicle thefts while Corner Brook and Labrador had 2.8% and 1.6%, respectively.

MUNICIPALITY	COUNT	PERCENTAGE%
St. John's	154	62.1
Mount Pearl	24	9.7
Conception Bay South	21	8.5
Paradise	15	6.1
Torbay	11	4.4
Corner Brook	7	2.8
Portugal Cove – St. Phillips	7	2.8
Labrador City	4	1.6
Pouch Cove	1	0.4
Petty Harbour – Maddox Cove	1	0.4
Bauline	1	0.4
Logy Bay – Middle Cove – Outer Cove	1	0.4
Outside Jurisdiction	1	0.4
Churchill Falls, Wabush, Flatrock	0	0
TOTAL	248	100%

TABLE 292015 MOTOR VEHICLE THEFT BY MUNICIPALITY

Table 29: 2015 Motor Vehicle Theft by Municipality

St. John's was the municipality with the most Motor Vehicle Theft, with a total number reported of 154 which is nearly seven times that of the second most common municipality, Mount Pearl, with 24 motor vehicle thefts. There were no reported motor vehicle thefts in Churchill Falls, Wabush, and Flatrock.

ROLEMALEFEMALE					
Adult Charged	21	1			
Youth Charged	2	3			
TOTAL	23	4			

TABLE 302015 MOTOR VEHICLE THEFTS BY GENDER OF CHARGED

Table 30: 2015 Motor Vehicle Thefts by Gender of Charged

As with Break and Enter offenders, males were more often charged the females.

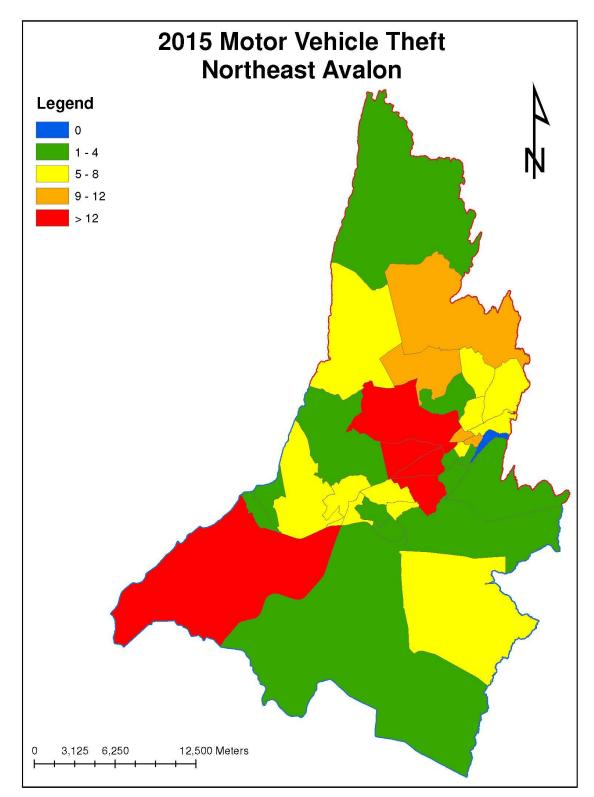
TABLE 312015 MOTOR VEHICLE THEFT BY AGE OF CHARGED

	CHARGED		
AGE	Male	Female	
Under 18	2	3	
18-24	14	-	
25-29	4	-	
30-44	3	1	
45-59	-	-	
60 and Over	-	-	
TOTAL	23	4	

Table 31: 2015 Motor Vehicle Theft by Age of Charged

In 2015, 70.4% of all reported Motor Vehicle Theft – Charges were attributed to individuals, male and female, under the age of 25.

Map 4



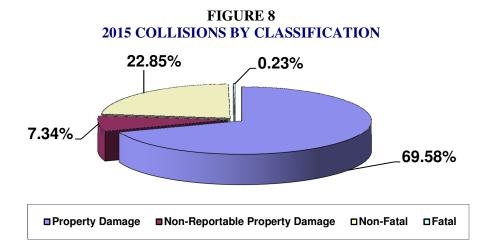
TRAFFIC

2015 COLLISIONS/ACCIDEN IS BY OFFENCE CLASSIFICATION		
CLASSIFICATION	NUMBER OF TRAFFIC VIOLATIONS	
Collisions – Property Damage	3889	
Collisions – Non-Fatal	1277	
Collisions – Non-Reportable Property Damage	410	
Collisions – Fatal	13	
TOTAL	5589	

TABLE 32 2015 COLLISIONS/ACCIDENTS BY OFFENCE CLASSIFICATION

Table 32: Collisions by Offence Classification 2015

In 2015, Property Damage was the most common classification of collisions with 3889 of the total 5589. That is, 69.6% of all collisions for 2015.



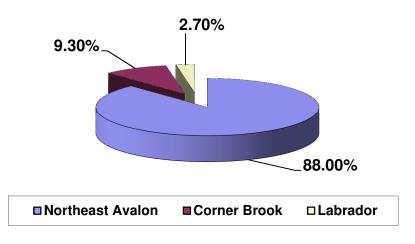
DISTRICT	PROPERTY DAMAGE	NON- REPORTABLE PROPERTY DAMAGE	NON-FATAL	FATAL	TOTAL
	REPORTS	REPORTS	REPORTS	REPORTS	REPORTS
North-East Avalon	3427	309	1172	12	4920
Corner Brook	336	93	88	0	517
Labrador	126	8	17	1	152
TOTAL	3889	410	1277	13	5589

TABLE 33 2015 COLLISIONS/ACCIDENTS BY DISTRICT

Table 34: 2015 Collisions by District

As expected, the North East Avalon District had the largest percentage of collisions, with 88.0%. Corner Brook saw 9.3% of all collisions and Labrador encountered 2.7% of total collisions. This is further demonstrated in Figure 9.

FIGURE 9 **2015 COLLISIONS BY DISTRICT**



MUNICIPALITY	COUNT
St. John's	3524
Mount Pearl	585
Corner Brook	517
Conception Bay South	361
Paradise	270
Labrador City	110
Torbay	61
Portugal Cove – St. Phillips	50
Outside Jurisdiction	32
Wabush	17
Logy Bay – Middle Cove – Outer Cove	18
Pouch Cove	7
Churchill Falls	25
Petty Harbour – Maddox Cove	7
Flatrock	3
Bauline	2
TOTAL	5589

TABLE 34 2015 COLUSIONS BY MUNICIPALITY

<u>**Table 35: 2015 Collisions by Municipality</u>** St. John's was the municipality that saw the largest number of collisions in 2015 with a total count of</u> 3524. Mount Pearl and Corner Brook followed behind with 585 and 517 total collisions, respectively.

TABLE 352015 IMPAIRED DRIVING REPORTS

CLASSIFICATION	TOTAL REPORTS	CLEARED BY CHARGE
Impaired Operations Under Influence of Alcohol Causing Death	0	0
Impaired Operations Under Influence of Drug Causing Death	0	0
Impaired Operations Under Influence of Alcohol Causing Bodily Harm	5	2
Impaired Operations Under Influence of Drugs Causing Bodily Harm	1	1
Impaired Operation (Alcohol) of Motor Vehicle / Vessel / Aircraft OR Over 80mg	989	302
Impaired Operation (Drugs) of Motor Vehicle / Vessel / Aircraft OR Over 80mg	108	24
Failing/Refusing to Provide Breath Sample (Alcohol)	43	43
Failing/Refusing to Provide Breath Sample (Drugs)	2	2
Failing/Refusing to Provide Blood Sample (Alcohol)	0	0
Failing/Refusing to Provide Blood Sample (Drugs)	0	0
TOTALS	1148	374

Table 36: 2015 Impaired Driving Reports

In 2015 the most common impaired driving offence was Operation of Motor Vehicle over 80 mg with 86.2% of all reports.

	COUNT			
CLASSIFICATION	Northeast Avalon	Corner Brook	Labrador	Total
Other Moving Traffic Violation	15057	2291	1810	19158
Failing To Stop Or Remain	1253	192	51	1496
Insurance Coverage Violation	1223	75	21	1319
Parking Violation	1174	1078	261	2513
Roadside Suspension	302	20	2	324
Dangerous Driving Without Due Attention	44	3	5	52
Driving While Disqualified Or License Suspended	57	11	3	71
Checkstop Program	4	42	5	51
Other Traffic – Written Warning	12	0	2	14
Driver's License Seizure	6	1	0	7
TOTAL	19132	3713	2160	25005

TABLE 362015 HIGHWAY TRAFFIC ACT VIOLATIONS

Table 37: 2015 Highway Traffic Act Violations

Most of all Highway Traffic Act Violations were Other Moving Violations at 76.6%, followed by Parking Violations at 10.0%.

Map 5

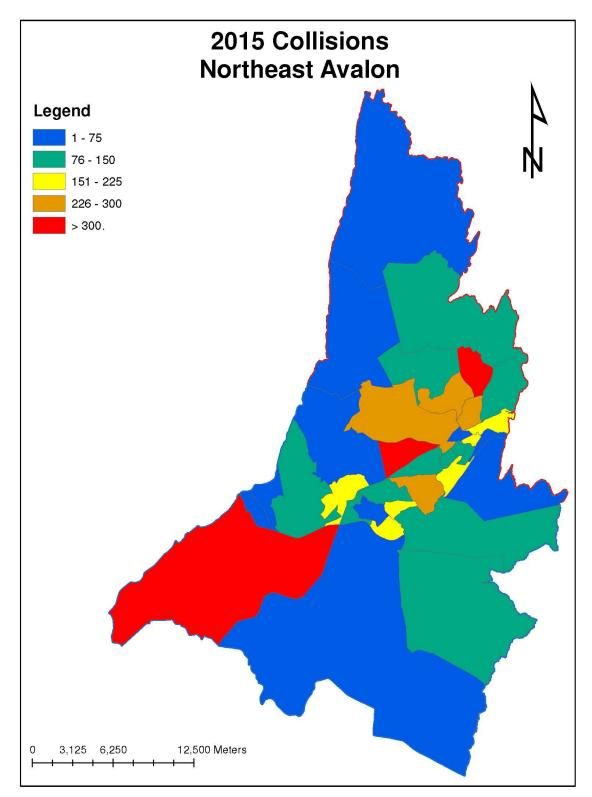


TABLE 372015 COLLISIONS – TOP STREETS

STREET NAME	TOTAL COLLISIONS	
Topsail Road	322	
Kenmount Road	255	
Torbay Road	144	
Conception Bay Highway	141	
Trans Canada Highway	128	
Stavanger Drive	109	
Prince Philip Drive	101	
Kelsey Drive	76	
Elizabeth Avenue	74	
Aberdeen Avenue	65	
TOTAL	1415	

Table 38: 2015 Top Streets for Collisions

Topsail Road was the most prominent street for collisions in 2015 with 322 collisions.

INTERSECTION	COUNT
Allandale Road at Prince Philip Drive	20
Topsail Road at Commonwealth Avenue/Mount Carson Avenue	19
Kenmount Road at Kelsey Drive	18
Portugal Cove Road at Airport Heights Road/Major's Path	16
Old Placentia Road at Ruth Avenue	15
Torbay Road at Stavanger Drive	14
Kenmount Road at Mount Carson Avenue	14
Columbus Drive at Old Pennywell Road	12
Topsail Road at Columbus Drive	12
Newfoundland Drive at Torbay Road	12
TOTAL	152

TABLE 382015 COLLISIONS – TOP INTERSECTIONS

Table 39: 2015 Collisions – Top Intersections

Table 39 shows that top intersection for collisions for 2015 was Allandale Road at Prince Philip Drive. All of the top intersections are located in the North East Avalon District.