GOVERNMENT OF NEWFOUNDLAND AND LABRADOR DEPARTMENT OF JUSTICE AND PUBLIC SAFETY **ROYAL NEWFOUNDLAND CONSTABULARY** 

# JURISTAT REPORT 2019

## TABLE OF CONTENTS

Introduction	5
Anomalies	6
Amendments to UCR Classification	7
Calls to Service	9
Event Trend Report	13
Crimes against Person	20
Victims of Violence	24
Robberies	30
Crimes against Property	34
Break and Enter	37
Motor Vehicle Theft	42
Traffic	46

## LIST OF TABLES AND FIGURES

Table 1: 2019 Completed Calls by Priority	10
Table 2: 2019 Dispatched Completed Calls	10
Table 3: 2019 Total Dispatched Units	10
Table 4: 2019 Completed Calls – Report vs. No Report Occurrence	11
Table 5: 2019 Completed Calls by District	11
Table 6: 2019 Completed Calls by Municipality	11
Table 7: 2010 - 2019 Event Trend	14
Table 8: 2017 - 2019 Event Trend	15
Table 9: 2019 Crimes against Person Offences – All Jurisdictions	21
Table 10: 2015 - 2019 Crimes against Person – All Jurisdictions	22
Table 11: 2015 - 2019 Victims of Violence by Relationship to Accused	25
Table 12: 2019 Victims of Violence by Relationship to Accused	26
Table 13: 2015 - 2019 Victims of Violence by Gender and Classification	27
Table 14: 2019 Victims of Violence by Age, Gender and Classification	28
Table 15: 2019 Robberies by Classification	31
Table 16: 2015- 2019 Robberies by Classification	31
Table 17: 2019 Robberies by District	32
Table 18: 2019 Robberies by Municipality	32
Table 19: 2019 Crimes against Property – All Jurisdictions	35
Table 20: 2015 - 2019 Crimes against Property – All Jurisdictions	36
Table 21: 2019 Break and Enter by Classification	38
Table 22: 2019 Break and Enter by District	39
Table 23: 2019 Break and Enter by Municipality	40
Table 24: 2019 Break and Enter by Gender	40
Table 25: 2019 Break and Enter Offenders by Age	40
Table 26: 2019 Motor Vehicle Theft by Classification	43
Table 27: 2015 - 2019 Motor Vehicle Theft	43
Table 28: 2019 Motor Vehicle Theft by District	43
Table 29: 2019 Motor Vehicle Theft by Municipality	44
Table 30: 2019 Motor Vehicle Theft – Gender and Charged	44
Table 31: 2019 Motor Vehicle Theft by Age of Charged	44
Table 32: 2019 Collisions/Accidents by Offence Classification	47
Table 33: 2019 Collisions/Accidents by District	47
Table 34: 2019 Collisions by Municipality	48
Table 35: 2019 Impaired Driving Reports	49
Table 36: 2019 Highway Traffic Act Violations	50
Table 37: 2019 Collisions - Top Streets	52
Table 38: 2019 Collisions - Top Streets	52

## LIST OF FIGURES AND MAPS

23
29
29
31
38
39
43
47
48

Map 1: 2019 Calls for Service – Northeast Avalon	12
Map 2: 2019 Robberies – Northeast Avalon	33
Map 3: 2019 Break and Enters – Northeast Avalon	41
Map 4: 2019 Motor Vehicle Theft – Northeast Avalon	45
Map 5: 2019 Collisions – Northeast Avalon	51

## INTRODUCTION

As a police organization, the gathering and analyzing of statistical data is vital to police organizations. Statistics are necessary for overall police operations and form the basis of how we do our job and utilize resources. The Royal Newfoundland Constabulary's (RNC) Annual Juristat Report presents information on the short and long-term crime trends, violent and non-violent crime, at the provincial level within RNC Jurisdiction (Northeast Avalon, Corner Brook, and Labrador). Police-reported crime statistics represent one way to measure the nature and extent of crime in RNC jurisdiction.

Data on incidents that come to the attention of police are captured and forwarded to the Canadian Criminal Justice Statistics (CCJS) according to a nationally approved set of common scoring rules and definitions. The reader should note, however, that many factors could influence official crime statistics. These include reporting by the public to the police, reporting by police to the CCJS, and the impact of new initiative such as changes in legislation, policies or enforcement policies (Source: CCJS).

Acts that are chargeable under the *Canadian Criminal Code* are classified as criminal acts or 'crimes'. Examples of these acts include assault, mischief, and theft of vehicle. These acts are recorded using a police-reporting system and available for statistical and criminal review and analysis for the purpose of the RNC Annual Juristat Report. To provide a complete analytical review of police-reported data, a strategic analysis approach was utilized. Strategic crime analysis is concerned with operational strategies and provides information for resource allocation purposes. Its purpose is to identify unusual crime activities over certain periods of time and to provide police services more effectively and assist in community policing.

When an amendment to the *Criminal Code* creates a new offence or broadens the definition of an existing offence, the number of incidents reported to police will likely increase. This report is produced to demonstrate the scale, number and nature of recorded crimes offences and incidents within RNC Jurisdictions. It is intended for current topics of interest to the justice and public community and provides a detailed analysis of statistics on numerous topics and issues concerning RNC crimes rates.

#### **DATA SOURCES**

To capture the calls for service that are being received by the Royal Newfoundland Constabulary, an in-house computer system called ICAN (Integrated Constabulary Automated Network) is used. Part of the ICAN network is composed of RMS (Records Management System) and CAD (Computer Aided Dispatch). Geographical Information Systems (GIS) technologies are used to "map crime" as a tool to assist and enhance problem solving and intelligence lead policing. To capture victim information, gender, and classification an in-house computer system called Report Warehouse is used.

The RNC 2019 Annual Juristat Report was prepared by the Information Services Division. Statistical data provided in the 2019 Annual Report is based on data uploaded on May 15, 2020. Please note that statistical data may change due to ongoing investigations, data review, and data quality.

## ANOMALIES

In 2017, there was a change in UCR codes relating to violations involving exploited persons, in congruency with the UCR adoption of Bill C-36: An Act to amend the Criminal Code in response to the Supreme Court of Canada decision in Attorney General of Canada v. Bedford and to make consequential amendments to other Acts. Additionally, in 2017, two new UCR codes were introduced for opioid violations other than heroin.

In 2018, there was a change in UCR codes relating to violations involving cannabis legalization, as well as impaired driving, in congruency with the UCR adoption of Bill C-46: An Act to amend the Criminal Code. As well, in January, following collaboration with the Canadian Association of Chiefs of Police and the Police Information and Statistics Committee, a new definition of unfounded was established by the Canadian Centre for Justice Statistics. Further, it was determined that the lack of specificity in reasons for not clearing an incident may have contributed to varying rates of unfounded incidences. It became evident that more options were needed in order for police to report more accurately and to produce a better statistical understanding of the reason why founded incidents may not be cleared. Based on consultations, it was recommended that the classification of 'not cleared' be separated into three new types of categories.

## AMENDMENTS TO UCR CLASSIFICATIONS

## <u>2019</u>

### **Crimes Against Persons**

Sexual offence occurring prior to January 4, 1983 (*Effective November 4, 2019*) Provincial Traffic Violation Fail to Stop or Remain (*Effective January 1, 2019*) Provincial Traffic Dangerous Driving Without Due Attention (*Effective January 1, 2019*) Provincial Traffic Violation Driving While Disqualified or, Licence Suspended (*Effective January 1, 2019*)

## <u>2018</u>

### **Controlled Drugs and Substances**

Possession of illicit or over 30g dried cannabis (or equivalent) by adult (Effective June 21, 2018) Possession of over 5g dried cannabis (or equivalent) by youth (Effective June 21, 2018) Possession of budding or flowering plants, or more than four cannabis plants (*Effective June 21, 2018*) Possession of cannabis by organization (Effective June 21, 2018) Distribution of illicit, over 30g dried cannabis (or equivalent), or to an organization, by adult (Effective June 21, 2018) Distribution of cannabis to youth, by adult (Effective June 21, 2018) Distribution of over 5g dried cannabis (or equivalent), or to an organization, by youth (Effective June 21, 2018) Distribution of budding or flowering plants, or more than four cannabis plants (Effective June 21, 2018) Distribution of cannabis by organization (Effective June 21, 2018) Possession of cannabis for purpose of distributing (Effective June 21, 2018) Sale of cannabis to adult (Effective June 21, 2018) Sale of cannabis to youth (Effective June 21, 2018) Sale of cannabis to an organization (Effective June 21, 2018) Possession of cannabis for purpose of selling (Effective June 21, 2018) Importation and exportation of cannabis (Effective June 21, 2018) Possession of cannabis for purpose of exportation (Effective June 21, 2018) Obtain, offer to obtain, alter or offer to alter cannabis (*Effective June 21, 2018*) Cultivate, propagate or harvest cannabis by adult (Effective June 21, 2018) Cultivate, propagate or harvest cannabis by youth or organization (Effective June 21, 2018) Possess, produce, sell, distribute or import anything for use in production or distribution of illicit cannabis (Effective June 21, 2018) Use of young person in the commission of a cannabis offence (*Effective June 21, 2018*) Other Cannabis Act (Effective June 21, 2018)

## Traffic

Driving Under the Influence of An Unspecified Substance Causing Death (Motor Vehicle) Driving Under the Influence of Alcohol and Drugs Causing Bodily Harm (Motor Vehicle) (*Effective June 21, 2018*) Driving Under the Influence of an Unspecified Substance Causing Bodily Harm (Motor Vehicle) (*Effective June 21, 2018*) Impaired (Alcohol and Drugs) Operation of Motor Vehicle / Vessel / Aircraft (*Effective June 21, 2018*)

Impaired (Alcohol and Drugs) Operation of Motor Vehicle / Vessel / Aircraft (*Effective June 21, 2018*)
Impaired (unspecified) Operation of Motor Vehicle / Vessel / Aircraft (*Effective June 21, 2018*)
Failure Or Refusal to Comply with Demand (Alcohol) (*Effective December 18, 2018*)
Failure Or Refusal to Comply with Demand (Drugs) (*Effective December 18, 2018*)
Failure Or Refusal to Comply with Demand (Drugs) (*Effective December 18, 2018*)
Failure Or Refusal to Comply with Demand (Unspecified) (*Effective December 18, 2018*)
Failure or Refusal to Comply with Demand Causing Bodily Harm (Alcohol) (*Effective December 18, 2018*)
Failure or Refusal to Comply with Demand Causing Bodily Harm (Alcohol and Drugs) (Effective December 18, 2018)
Failure or Refusal to Comply with Demand Causing Bodily Harm (Drugs) (Effective December 18, 2018)
Failure or Refusal to Comply with Demand Causing Bodily Harm (Drugs) (Effective December 18, 2018)
Failure or Refusal to Comply with Demand Causing Bodily Harm (Drugs) (Effective December 18, 2018)
Failure or Refusal to Comply with Demand Causing Bodily Harm (Unspecified) (Effective December 18, 2018)
Failure or Refusal to Comply with Demand Causing Death (Alcohol) (Effective December 18, 2018)
Failure Or Refusal to Comply with Demand Causing Death (Alcohol and Drugs) (Effective December 18, 2018)
Failure Or Refusal to Comply with Demand Causing Death (Alcohol and Drugs) (Effective December 18, 2018)
Failure Or Refusal to Comply with Demand Causing Death (Alcohol and Drugs) (Effective December 18, 2018)
Failure Or Refusal to Comply with Demand Causing Death (Drugs) (Effective December 18, 2018)
Failure Or Refusal to Comply with Demand Causing Death (Drugs) (Effective December 18, 2018)
Failure Or Refusal to Comply with Demand Causing Death (Drugs) (Effective December 18, 2018)
Failure Or Refusal to Compl

## <u>2016</u>

#### **Crimes Against Persons**

Agreement or Arrangement - sexual offence against child (*Effective April 25, 2017*) Bestiality - in presence of, or incites, a child (*Effective April 25, 2017*) Parent or guardian procuring sexual activity (*Effective April 25, 2017*) Householder permitting sexual activity (*Effective April 25, 2017*) Obtaining sexual services for consideration (*Effective April 25, 2017*) Obtaining sexual services for consideration from person under the age of 18 years (*Effective April 25, 2017*) Material benefit from sexual services (*Effective April 25, 2017*) Material benefit from sexual services provided by person under the age of 18 years (*Effective April 25, 2017*) Procuring (*Effective April 25, 2017*) Procuring a person under the age of 18 years (*Effective April 25, 2017*) Advertising sexual services (*Effective April 25, 2017*)

#### **Criminal Code – Other**

Common Bawdy House (*Effective April 25, 2017*) Child pornography (making or distributing) (*Effective April 25, 2017*)

#### <u>2015</u>

#### **Crimes against Persons**

Non-Consensual distribution of intimate images (*Effective March 9, 2017*) Harassing communications (previously harassing phone calls) (*Effective March 9, 2017*)

#### **Crimes against Property**

Mischief in relation to cultural property (*Effective March 9, 2017*) Mischief relating to war memorials (*Effective March 9, 2017*)

#### **Criminal Code - Other**

Recruitment of members by a criminal organization (Effective March 9, 2017)

#### **Provincial Statues**

Animal Protection Act (Effective March 9, 2017)

# CALLS FOR SERVICE

## TABLE 1: COMPLETED CALLS BY PRIORITY

PRIORITY	TOTAL					
PRIORITY	2019	2018	2017			
1	27334	26585	26196			
2	12828	14041	14610			
3	19291	20456	21756			
4	13891	15138	13504			
TOTAL	73344	76220	76067			

NOTES ON TABLE 1: COMPLETED CALLS BY PRIORITY

Call priorities are listed as follows: Priority 1 – Immediate dispatch, Priority 2 – Dispatch within 30 minutes, Priority 3 – Dispatch to arrive within one hour, Priority 4 – Alternative response to mobile dispatch.

#### **TABLE 2: DISPATCHED COMPLETED CALLS**

CALL TYPE		TOTAL					
CALL TIPE	2019 2018 2017						
Dispatched	53413	54464	55426				
Not Dispatched	19931	21756	20641				
TOTAL	73344	76220	76067				

NOTES ON TABLE 2: COMPLETED CALLS – DISPATCHED CALLS

In 2019, dispatched calls comprised of almost three quarters of all calls.

TIME	DISPATCHED CALLS	TOTAL DISPATCHED UNITS
0001-0200	4212	8081
0201 - 0400	3148	6349
0401 - 0600	1721	3331
0601 - 0800	1508	2569
0801 - 1000	3864	5940
1001 - 1200	4615	7337
1201 – 1400	5091	8317
1401 – 1600	6059	9911
1601 - 1800	5805	9664
1801 – 2000	4788	7696
2001 – 2200	7113	11852
2201 – 2400	5509	10083
TOTAL	53433	91130

## **TABLE 3: TOTAL DISPATCHED UNITS**

NOTES ON TABLE 3: TOTAL DISPATCHED UNITS

Based on the total number of calls dispatched, the total dispatched units column of Table 3 illustrates the number of units dispatched to each call. A unit may comprise a police vehicle, ambulance, or a fire truck.

## TABLE 4: COMPLETED CALLS – REPORT VS NO REPORT OCCURRENCE

DECULT		TOTAL				
RESULT	2019 2018 2017					
Report Occurrence	38079	39999	40536			
No Report Occurrence	35265	36221	35531			
TOTAL	73344	76220	76067			

NOTES ON TABLE 4: COMPLETED CALLS - REPORT VS. NO REPORT OCCURRENCE

2019 Calls to Service were divided with calls requiring a report to be filed totaling 52.4% of all completed calls.

## TABLE 5: COMPLETED CALLS BY DISTRICT

DISTRICT	TOTAL				
DISTRICT	2019	2018	2017		
Northeast Avalon	62277	64298	63954		
Corner Brook	8024	8656	8915		
Labrador	2911	3134	3052		
Outside Jurisdiction	132	132	146		
TOTAL	73344	76220	76067		

NOTES ON TABLE 5: COMPLETED CALLS BY DISTRICT

In the following figure, we see that 84.9% of the calls for service in 2019 were in the Northeast Avalon, followed by Corner Brook.

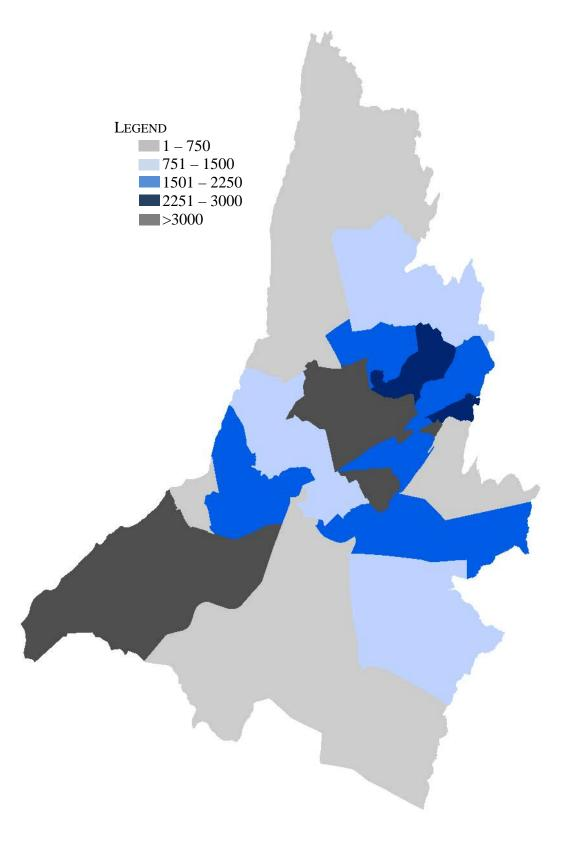
### TABLE 6: COMPLETED CALLS BY MUNICIPALITY

MUNICIPALITY	TOTAL
St. John's	45476
Corner Brook	8024
Mount Pearl	5282
Conception Bay South	5042
Paradise	3581
Labrador City	2184
Portugal Cove – St. Philips	1045
Torbay	1041
Wabush	433
Churchill Falls	295
Pouch Cove	271
Logy Bay – Middle Cove – Outer Cove	243
Flatrock	161
Outside Jurisdiction	132
Petty Harbour – Maddox Cove	83
Bauline	51
TOTAL	73344

NOTES ON TABLE 6: 2018 COMPLETED CALLS BY MUNICIPALITY

St. John's had the highest calls by municipality, followed by Corner Brook and Mount Pearl. This is expected, as St. John's has the highest population per municipality.

MAP 1: 2019 CALLS FOR SERVICE, NORTHEAST AVALON



# EVENT TREND REPORT

	TABLE									
OFFENCE CLASSIFICATION BY JURISDICTION	2019	2018	2017	2016	2015	2014	2013	2012	2011	2010
Northeast Avalon			1				1			-
Violent Crimes - Crimes Against Person	3222	3861	3579	3329	3431	3384	3577	3797	3528	3864
Crimes Against Property	7452	8551	7294	8731	8846	8950	10147	9889	10674	11675
Other Criminal Code	3457	3827	3392	3477	3139	3020	3209	3464	3573	3489
Controlled Drugs and Substances	115	216	265	320	362	428	617	751	854	567
Other Federal Statues	279	428	296	286	160	97	124	97	348	346
Traffic Violations and Impaired Operations	1579	936	1024	1077	1121	1275	1388	1413	1378	1250
Total Criminal Code Violations	16061	17819	15850	17220	17059	17154	19062	19411	20355	21191
Provincial Traffic Offences	14865	16045	17864	21443	19132	21148	20506	21287	22224	20045
Motor Vehicle Accidents	3398	3774	4157	4629	4921	5366	5404	5142	5217	4894
Corner Brook										
Violent Crimes - Crimes Against Person	296	429	449	437	530	441	534	359	360	351
Crimes Against Property	703	958	868	882	819	949	963	878	871	836
Other Criminal Code	382	504	595	550	692	639	642	490	436	469
Controlled Drugs and Substances	26	84	96	111	161	88	132	119	98	95
Other Federal Statues	13	38	22	27	44	41	63	45	48	40
Traffic Violations and Impaired Operations	258	108	157	147	153	164	175	167	149	181
Total Criminal Code Violations	1678	2121	2187	2154	2399	2322	2509	2058	1962	1972
Provincial Traffic Offences	5984	5945	5852	5438	3713	2537	2404	3041	2883	2230
Motor Vehicle Accidents	444	459	456	451	517	535	598	551	545	529
Labrador										
Violent Crimes - Crimes Against Person	153	205	124	106	99	105	118	145	138	149
Crimes Against Property	147	214	140	176	191	151	213	227	226	282
Other Criminal Code	36	59	33	32	44	26	50	87	95	132
Controlled Drugs and Substances	2	18	12	25	36	12	27	22	26	32
Other Federal Statues	0	9	2	1	0	1	12	5	7	1
Traffic Violations and Impaired Operations	47	42	41	31	43	45	66	78	50	51
Total Criminal Code Violations	379	547	352	371	413	340	486	564	542	647
Provincial Traffic Offences	1840	1447	1796	1968	2160	2331	1737	1085	795	1260
Motor Vehicle Accidents	201	164	139	136	152	199	282	285	300	197
All Jurisdictions							<u> </u>			
Violent Crimes - Crimes Against Person	3671	4495	4081	3879	4060	3930	4229	4301	4026	4364
Crimes Against Property	8302	9723	8323	9801	9856	10050	11323	10994	11771	12793
Other Criminal Code	3875	4390	4039	4063	3875	3685	3901	4041	4104	4090
Controlled Drugs and Substances	143	318	375	456	559	528	776	892	978	694
Other Federal Statues	292	475	321	314	204	139	199	147	403	387
Traffic Violations and Impaired Operations	1884	1086	1223	1255	1317	1484	1629	1658	1577	1482
Total Criminal Code Violations	18118	20487	18362	19768	19871	19816	22057	22033	22859	23810
Provincial Traffic Offences	21228	23437	25491	28864	25005	26016	24647	25413	25902	23535
		_5.57								

NOTES ON TABLE 7: 2010 - 2019 EVENT TREND REPORT

A ten year comparison of crime trends for all three districts.

TABLE 8:	2017 - 2019	EVENT TREND
----------	-------------	-------------

	19 EVEN								
		2019			2018	-		2017	
OFFENCE CLASSIFICATION	Northeast	Corner	Labrador	Northeast	Corner	Labrador	Northeast	Corner	Labrador
	Avalon	Brook	Labrador	Avalon	Brook	Labrador	Avalon	Brook	Labrador
VIOLENT CRIMES - CRIMES AGAINST PERSON	•		1			-		-	
Murder 1st Degree	0	0	0	1	0	1	1	0	0
Murder 2 <sup>nd</sup> Degree	4	0	0	0	0	0	2	0	0
Manslaughter	0	0	0	0	0	0	0	0	0
Other Related offences Causing Death	0	0	0	0	0	0	0	0	0
Criminal Negligence Causing Death	1	0	0	0	0	0	0	0	0
Attempted Murder	0	0	0	2	0	0	5	0	0
Conspiracy to Commit Murder	0	0	0	0	0	0	0	0	0
Aggravated Sexual Assault	0	0	0	0	0	0	0	0	0
Sexual Assault With a Weapon	2	0	0	0	0	0	0	0	0
Sexual Assault	173	17	10	160	30	17	144	27	14
Sexual Interference – 16 yrs	8	0	1	3	5	0	7	0	1
Invitation to Sexual Touching	2	0	0	7	0	1	6	1	0
Sexual Exploitation – 16 yrs	1	0	0	2	0	0	0	0	0
Sexual Exploitation – Person with Disability	0	0	0	0	0	0	0	0	0
Incest	0	0	0	0	0	0	0	0	1
Corrupting Morals of a Child	0	0	0	0	0	0	2	0	0
Luring a Child Via Computer (formerly 3461)	3	1	3	11	2	2	10	11	0
Arrangement	9	0	1	10	2	0	3	0	0
Sex Explicit Material to Child with Intent	2	0	0	2	0	0	1	1	0
Non-Consensual distribution of Intimate Image	16	4	1	20	3	0	12	2	0
Anal Intercourse	0	0	0	0	0	0	0	0	1
	5	0	2	3	1	1	3	1	0
Voyeurism (Effective April 1, 2008) Aggravated Assault (Level 3)	6	1	0	17	0	0	17	1	0
	194	14	5	215	8	7	219	9	4
Assault With Weapon Causing Bodily Harm (Level 2)	194	14	66	1445	173	81	1410	201	58
Assault (Level 1)	0	0	0	0	0	0	3	0	0
Unlawfully Causing Bodily Harm	7	0	0		2	1	-	3	1
Discharging a Firearm with Intent Using Firearm or Imitation in Commission of Offense	/	-	_	23			15	5	
(formerly 3360) (Effective April 1, 2008)	15	0	0	13	0	0	6	0	0
Pointing a Firearm	11	0	0	21	0	0	11	0	0
Assault Against Peace/Police Officer	56	1	0	65	3	2	58	6	5
Assault Against Peace/Police Officer with	4	0	0	<u> </u>	0	0	-	1	0
Weapon	4	0	0	6	0	0	5	1	0
Assault Against Peace/Police Officer - Aggravated	0	0	0	0	0	0	0	0	0
Criminal Negligence Causing Bodily Harm	0	0	0	0	0	0	1	0	0
Other Assaults	33	4	3	29	1	6	23	7	2
Kidnapping Sec 247	1	1	0	1	0	0	1	0	0
Kidnapping Sec 279 (1A-C)	0	0	0	0	0	0	0	0	0
Forcible Confinement	20	2	2	29	3	1	24	4	1
Hostage- Taking	0	0	0	1	1	0	0	0	0
Abduction Under 14	3	0	0	3	0	0	1	0	0
Abduction Under 16	0	0	0	1	0	0	0	0	0
Abduction (Contravening a Custody Order)	1	0	0	0	0	0	0	0	0
Abduction (No Custody Order)	1	0	0	0	0	0	1	0	0
Robbery with Firearm	9	0	0	31	0	1	14	0	0
Robbery with Other Offensive Weapon	61	2	0	85	1	0	66	2	0
Other Robbery	45	2	0	47	2	0	42	0	0
Extortion	23	3	2	27	6	0	20	4	0
Intimidation - Justice System Participant/Journalist	23	0	0	2	0	0	1	0	0
	0	0	0	2	0	0	4	0	0
Intimidation – Non-Justice Participant	0	0	0	2	0	0	4	0	0

	ADLL 0. Z	2019		NT TRENI	2018			2017	
OFFENCE CLASSIFICATION	Northeast	Corner	Labrador	Northeast	Corner	Labrador	Northeast	Corner	Labrador
VIOLENT CRIMES - CRIMES AGAINST PERSON	Avalon	Brook		Avalon	Brook		Avalon	Brook	
	280	32	19	382	48	22	323	46	6
Criminal Harassment Threatening / Harassing Phone Calls (formerly	280	52	19	362	40	22	525	40	0
3530) (Amended March 8, 2014)	9	5	0	47	22	9	4	0	0
Uttering Threats to Person (Amended April 1, 2008)	943	96	37	1148	116	52	1034	112	30
Other Violations Causing Death / Bodily Harm	0	0	0	0	0	0	0	0	0
Arson - Disregard for Human Life	1	0	0	0	0	0	0	0	0
Other Violent Violations	0	0	0	0	0	1	1	0	0
Obtaining Sexual Services for Consideration	1	0	0	0	0	0	1	0	0
Material Benefit from Sexual Services	0	0	1	0	0	0	0	0	0
Procuring	1	0	0	0	0	0	0	0	0
<b>Total Violent Crimes - Crimes Against Person</b>	3222	296	153	3861	429	205	3504	449	124
CRIMES AGAINST PROPERTY									
Arson	10	1	1	14	3	0	19	0	0
Break and Enter - Commercial	187	14	10	233	27	8	145	37	11
Break and Enter – Residential	608	29	14	669	22	29	648	45	10
Break and Enter – Other	164	6	3	193	9	8	162	6	3
Break and Enter – Cottage and Seasonal Residence	7	0	1	8	0	4	3	0	4
Break and Enter – Home Invasion	22	3	1	39	3	1	28	3	1
Break and Enter - Firearms	0	0	1	1	0	2	1	0	0
Theft Over - Bicycle	0	0	1	1	0	0	0	0	0
Theft Over – Electricity, Gas or	0		-	-	0	0	0	0	0
Telecommunications	37	8	0	67	12	1	22	9	1
Theft Over – All Other	49	10	3	63	5	4	64	10	4
Theft Over – Property with Serial Number	14	5	0	12	1	0	12	0	2
Theft Over from Motor Vehicle	11	1	0	16	3	0	6	1	1
Theft Over – Plate Validation	10	0	0	16	0	0	8	0	0
Shoplifting Over (Effective April 1, 2008)	36	7	0	54	3	0	39	8	2
Motor Vehicle Theft (Effective January 1, 2012)	210	8	1	285	20	6	260	12	0
Theft Under - Bicycle	54	0	1	42	5	3	50	7	1
Theft Under – Bicycle with Serial Number	0	0	0	4	0	0	2	0	0
Theft Under – Electricity, Gas or									
Telecommunications	72	19	1	74	16	0	38	17	0
Theft Under – All Other	1230	122	25	1406	161	0	1409	138	21
Theft Under – Property with Serial Number	94	26	2	99	18	5	84	15	2
Theft Under from Motor Vehicle	386	35	1	544	37	2	423	34	1
Theft of Plate Validation	61	8	0	151	1	0	114	4	1
Shoplifting Under (Effective April 1, 2008)	1626	141	4	1622	160	0	1310	126	5
Possession of Stolen Goods	0	0	0	0	0	3	0	0	0
Possession of Stolen Goods Over	15	1	2	25	0	0	32	2	0
Trafficking in Stolen Goods Under 5000 (Effective Jan./ 1, 2012)	1	0	0	0	0	0	0	0	0
Trafficking in Stolen Goods Over 5000	1	0	0						
Possession of Stolen Goods Under	89	7	0	89	31	0	92	14	0
Fraud	953	77	25	1085	117	40	743	90	36
Identity Theft	4	5	3	8	7	0	2	0	0
Identity Fraud	10	2	5	10	8	0	12	3	0
Mischief (Effective April 1, 2008)	1490	169	42	1721	289	56	1574	287	34
Mischief to Religious Property Motivated by Hate									
(Extracted from 2170) (Effective April 1, 2008)	1	0	0	0	0	0	0	0	0

•		2019	019 EVEI		2017				
	Northeast	Corner		Northeast	2018 Corner		Northeast	Corner	
OFFENCE CLASSIFICATION	Avalon	Brook	Labrador	Avalon	Brook	Labrador	Avalon	Brook	Labrador
OTHER CRIMINAL CODE				1			1		
Total Crimes Against Property	7452	703	147	8551	958	214	7302	868	140
Communicate for purpose of obtaining sexual services while visible to school ground	1	0	0	4	0	0	3	0	0
Other Gaming and Betting	0	2	0	0	0	0	0	0	0
Explosives	1	0	0	7	1	0	9	0	0
Weapons Trafficking	0	0	0	0	0	0	0	0	0
Weapons Possession Contrary to Order	5	0	0	6	0	0	5	0	0
Possession of Weapons	92	0	3	132	7	6	117	9	3
Unauthorized Importing / Exporting Weapons	2	0	0	2	0	5	3	0	0
Firearms Documentation / Administration	32	2	1	188	19	2	29	3	0
Unsafe Storage of Firearm	4	1	0	8	0	0	9	3	5
Bail Violation	1695	110	9	1713	136	10	1380	250	0
Recog Violation	2	0	0	0	0	0	0	0	2
Counterfeiting Currency	27	0	0	15	0	2	4	0	0
Disturbing the Peace	187	74	5	200	114	6	342	153	0
Escaping Custody	0	2	0	2	3	0	1	1	6
Indecent Act	47	4	1	58	6	0	66	2	0
Producing / Distributing Child Pornography	18	2	1	17	6	6	38	5	1
Child Pornography	0	1	3	0	0	0	0	0	0
Corrupting Morals (Amended April 1, 2008)	1	0	0	0	0	0	0	0	2
Obstructing Public / Peace Officer	71	3	0	83	2	1	77	5	0
Prisoner Unlawfully at Large	6	1	0	0	0	0	19	0	1
Trespassing at Night	29	20	1	32	26	2	41	16	0
Failure to Appear	60	62	0	27	33	2	53	38	0
Breach of Probation	870	82	6	1035	123	10	962	91	5
Uttering Threats to Property/Animals (Extracted from 3770 and 1627) (Effective April 1, 2008)	135	6	3	129	17	4	120	10	5
Public Incitement of Hatred (Extracted from 3770 Part VIII)	1	0	0	0	0	0	0	0	0
Offences Against Public Order (Part II CC)	1	0	0	2	0	0	0	0	0
Hoax – Terrorism	0	0	0	0	0	0	0	0	0
Firearms and Other Offensive Weapons (Part III CC)	54	2	3	71	3	2	63	5	0
Offences Against the Administration of Law and Justice (Part IV CC)	66	0	0	40	1	1	61	3	3
Sexual Offences, Public Morals & Disorderly Conduct (Part V CC)	3	0	0	0	0	0	0	0	0
Invasion of Privacy (Part VI CC)	0	0	0	1	0	0	0	0	0
Terrorism – Commit/Instruct	0	0	0	0	0	0	0	0	0
Offences Against the Person and Reputation (Part VII CC)	0	0	0	0	0	0	0	0	0
Offences Against the Rights of Property (Part IX CC)	10	0	0	13	1	0	3	0	0
Fraudulent Transactions Relating to Contracts & Trade (Part X CC)	0	1	0	3	0	0	0	1	0
Willful and Forbidden Acts in Respect of Certain Property (Part XI CC)	1	0	0	3	0	0	1	0	0
Offences Related to Currency (Part XII CC)	0	0	0	0	0	0	0	0	0
Proceeds of Crime (Part Xii Cc)	0	0	0	0	0	0	0	0	0
Attempts, Conspiracies, Accessories (Part XIII CC)	0	0	0	0	0	0	0	0	0
Recruitment of Members by Criminal Organization	0	0	0	0	0	0	0	0	0
Participate in Activities of Criminal Organization	0	0	0	0	0	0	0	0	0
All other Criminal Code (includes Parts XII.1, XII.2 CC)	17	0	0	1	0	0	0	0	0
Total Other Criminal Code	3457	382	36	3792	498	59	3407	595	33

	TABLE 8: 2017 - 2019 EVENT TREND									
		2019 2018						2017		
OFFENCE CLASSIFICATION	Northeast Avalon	Corner Brook	Labrador	Northeast Avalon	Corner Brook	Labrador	Northeast Avalon	Corner Brook	Labrador	
OTHER CRIMINAL CODE			-							
Total Criminal Code	14088	1381	330	16239	1891	478	14213	1912	297	
Total Controlled Drugs and Substances	115	26	2	216	84	18	266	96	12	
Total Other Federal Statues	279	13	0	428	38	9	297	22	2	
TRAFFIC VIOLATIONS										
Dangerous Operation Causing Death (Motor										
Vehicle)	0	0	0	0	0	0	1	0	0	
Dangerous Operation Causing Bodily Harm (Motor Vehicle)	1	0	0	3	0	0	3	0	0	
Dangerous Operation of Motor Vehicle	11	1	0	21	1	0	15	1	0	
Evading Police - Causing Death	0	0	0	0	0	0	0	0	0	
Evading Police - Causing Bodily Harm	0	0	0	1	0	0	0	0	0	
Evading Police - Operation of Motor Vehicle	Ű		Ŭ	-	Ŭ	Ŭ	Ŭ	Ŭ	Ŭ	
Evading Police	38	4	1	52	3	1	35	3	0	
Driving under the Influence of Alcohol Causing Death (Amended July 2008)	0	0	0	0	0	0	0	0	0	
Driving under the Influence of Drugs Causing										
Death (Effective July 2008)	0	0	0	0	0	0	0	0	0	
Driving under the Influence of Alcohol	_			2			_			
Causing Bodily Harm (Amended July 2008)	5	2	0	2	0	0	5	0	0	
Driving under the Influence of Drugs Causing	0	0	0	0	0	0	0	0	0	
Bodily Harm (Effective July 2008)	0		Ŭ		0		Ŭ	Ŭ		
Impaired (Alcohol) Operation of Motor	296	52	16	501	83	30	730	126	32	
vehicle or over 80mg (Amended July 2008)									-	
Impaired (Drugs) Operation of Motor vehicle	67	14	8	0	7	7	105	12	4	
or over 80mg (Effective July 2008) Impaired (Alcohol and Drugs) Operation of						-				
Motor vehicle (Effective June 2018)	45	30	4	11	6	1	-	-	-	
Impaired (Unspecified) Operation of Motor										
Vehicle (Effective June 2018)	68	12	11	7	0	1	-	-	-	
Failing/Refusing to Provide Breath Sample				40	2	0	27	2	2	
(Alcohol) (Expired December 17, 2018)	-	-	-	40	2	0	37	3	2	
Failing/Refusing to Provide Breath Sample	_	-	_	1	0	0	2	0	0	
(Drugs) (Expired December 17, 2018)				-	0	0	2	0	0	
Failing/Refusing to Provide Blood Sample	_	-	-	2	0	0	0	1	0	
(Alcohol) (Expired December 17, 2018)							-			
Failing/Refusing to Provide Blood Sample	-	-	-	0	0	0	0	0	0	
(Drugs) (Expired December 17, 2018) Failure or Refusal to Comply With Demand										
(Alcohol) (Effective December 18, 2018)	46	3	1	3	0	0	-	-	-	
Failure or Refusal to Comply With Demand		ł – – –		-						
(Alcohol and Drugs) (Effective December 18,	0	0	0	0	0	0	-	_	-	
2018)	°,	, i i i i i i i i i i i i i i i i i i i	Ŭ	Ŭ	Ŭ	Ŭ				
Failure or Refusal to Comply With Demand	0	0	0	0	0					
(Drugs) (Effective December 18, 2018)	0	0	0	0	0	0	-	-	-	
Failure or Refusal to Comply With Demand	0	0	0	0	0	0				
(Unspecified) (Effective December 18, 2018)	0	0	0	0	0	0				
Failure or Refusal to Comply With Demand										
Causing Bodily Harm (Alcohol) (Effective	0	0	0	0	0	0	-	-	-	
December 18, 2018)										
Failure or Refusal to Comply With Demand				-						
Causing Bodily Harm (Alcohol and Drugs)	0	0	0	0	0	0	-	-	-	
(Effective December 18, 2018)										

Northeast Availen         Corner Availen         Isarrader Northeast Availen         Isarrader Northeast Availen         Isarrader Northeast Availen         Isarrader Northeast Availen         Isarrader Northeast Availen         Isarrader Northeast Availen         Isarrader Northeast Availen         Isarrader Northeast Availen         Isarrader Northeast Northeast Northeast Northeast Northeast Northeast Northeast Northeast Northeast Northeast Northeast Northeast Northeast Northeast Northeast Northeast Northeast Northeast Northeast Northeast Northeast Northeast Northeast Northeast Northeast Northeast Northeast Northeast Northeast Northeast Northeast Northeast Northeast Northeast Northeast Northeast Northeast Northeast Northeast Northeast Northeast Northeast Northeast Northeast Northeast Northeast Northeast Northeast Northeast Northeast Northeast Northeast Northeast Northeast Northeast Northeast Northeast Northeast Northeast Northeast Northeast Northeast Northeast Northeast Northeast Northeast Northeast Northeast Northeast Northeast Northeast Northeast Northeast Northeast Northeast Northeast Northeast Northeast Northeast Northeast Northeast Northeast Northeast Northeast Northeast Northeast Northeast Northeast Northeast Northeast Northeast Northeast Northeast Northeast Northeast Northeast Northeast Northeast Northeast Northeast Northeast Northeast Northeast Northeast Northeast Northeast Northeast Northeast Northeast Northeast Northeast Northeast Northeast Northeast Northeast Northeast Northeast Northeast Northeast Northeast Northeast Northeast Northeast Northeast Northeast Northeast Northeast Northeast Northeast Northeast Northeast Northeast Northeast Northeast Northeast Northeast Northeast Northeast Northeast Northeast Northeast Northeast Northeast Northeast Northeast Northeast Northeast Northeast Northeast Northeast Northeast Northeast Northeast Northeast Northeast Northeast Northeast Northeast Northe		TABLE 8: 2017 - 2019 EVENT TREND						2017			
OFFENCE CLASSIFICATION         Avaton         Brook         Labrader         Avaton         Brook         Labrader         Avaton         Brook           Failure or Refusal to Comply With Demand Causing Bodity Kam (Unspecified) (Effective December 18, 2018)         0         0         0         0         0         0         0         0         0         0         0         0         0         0         0         0         0         0         0         0         0         0         0         0         0         0         0         0         0         0         0         0         0         0         0         0         0         0         0         0         0         0         0         0         0         0         0         0         0         0         0         0         0         0         0         0         0         0         0         0         0         0         0         0         0         0         0         0         0         0         0         0         0         0         0         0         0         0         0         0         0         0         0         0         0         0         0         <			2019	r	2018				2017		
OFFENCE CLASSIFICATION         Avalam         Brook         Avalam         Brook         Avalam         Brook         Brook         Avalam         Brook         Brook           Failure or Refusal to Comply With Demand         0         0         0         0         0         0         0         0         0         0         0         0         0         0         0         0         0         0         0         0         0         0         0         0         0         0         0         0         0         0         0         0         0         0         0         0         0         0         0         0         0         0         0         0         0         0         0         0         0         0         0         0         0         0         0         0         0         0         0         0         0         0         0         0         0         0         0         0         0         0         0         0         0         0         0         0         0         0         0         0         0         0         0         0         0         0         0         0		Northeast	Corner	Labuadau	Northeast	Corner	Labuadau	Northeast	Corner	Labrador	
Causing bodily Harm (unspecified) (Effective December 18, 2013)0000000000000000000000000000000000000000000000000000000000000000000000000000000000000000000000000000000000000000000000000000000000000000000000000000000000000000000000000000000000000000000000000000 </th <th></th> <th>Avalon</th> <th>Brook</th> <th>Labrauor</th> <th>Avalon</th> <th>Brook</th> <th>Labrauor</th> <th>Avalon</th> <th>Brook</th> <th></th>		Avalon	Brook	Labrauor	Avalon	Brook	Labrauor	Avalon	Brook		
December 18, 2018)         Image: Constraint of Comply With Demand Causing Death (Alcohol) (Effective December 18, 2018)         Image: Constraint of Constra											
Causing Death (Alcohol) (Effective December 18, 2018)         0         0         0         0         0         0         0         0         0         0         0         0         0         0         0         0         0         0         0         0         0         0         0         0         0         0         0         0         0         0         0         0         0         0         0         0         0         0         0         0         0         0         0         0         0         0         0         0         0         0         0         0         0         0         0         0         0         0         0         0         0         0         0         0         0         0         0         0         0         0         0         0         0         0         0         0         0         0         0         0         0         0         0         0         0         0         0         0         0         0         0         0         0         0         0         0         0         0         0         0         0         0         0	December 18, 2018)	0	0	0	0	0	0				
13. 2018)Image: constraint of the sector of the											
Causing Death (Alcohol and Drugs) (Effective December 18, 2018)00000000000000000000000000000000000000000000000000000000000000000000000000000000000000000000000000000000000000000000000000000000000000000000000000000000000000000000000000000000000000000000000 <th0< th="">0<th10< th="">00<td>18, 2018)</td><td>0</td><td>0</td><td>0</td><td>0</td><td>0</td><td>0</td><td>-</td><td>-</td><td>-</td></th10<></th0<>	18, 2018)	0	0	0	0	0	0	-	-	-	
Causing Death (Drugs) (Effective December 18, 2018)00000000000000000000000000000000000000000000000000000000000000000000000000000000000000000000000000000000000000000000000000000000000000000000000000000000000000000000000000000000000000000000000000000	Causing Death (Alcohol and Drugs) (Effective	0	0	0	0	0	0	-	-	-	
Causing Death (Unspecified) (Effective December 18, 2018)0000000000000000000000000000000000000000000000000000000000000000000000000000000000000000000000000000000000000000000000000000000000000000000000000000000000000000000000000000000000000000000000000000 <th0< td=""><td>Causing Death (Drugs) (Effective December</td><td>0</td><td>0</td><td>0</td><td>0</td><td>0</td><td>0</td><td>-</td><td>-</td><td>-</td></th0<>	Causing Death (Drugs) (Effective December	0	0	0	0	0	0	-	-	-	
Harm         1         0         0         0         0         0         1         1         0         0           Failing to Stop or Remain         25         2         0         577         5         2         133         3         2           Driving While Prohibited         477         16         0         56         1         1         62         6         0           Other Criminal Code Violations and Impaired Operations         0         0         0         0         0         0         0         43         1024         137         41           PROVINCIAL TRAFFIC OFFENCES          11         757         108         43         1216         203         31           Dangerous Driving Withou Due Attention         0         0         1         100         44         2         2           Driving While Disqualified / Suspended         0         0         0         11         0         24         1087         1368         1368         1469           Drivers License Seizure         6         2         1         6         1         0         2         0         0           Roadside Suspension         122         141	Causing Death (Unspecified) (Effective	0	0	0	0	0	0	-	-	-	
Initial Store Production         47         16         0         56         1         1         62         6         0           Other Criminal Code Violations         0         0         0         0         0         0         10         14         22         11           Total Traffic Violations and Impaired Operations         1579         258         47         757         108         43         1024         157         41           PROVINCIAL TRAFFIC OFFENCES         121         2         1087         212         50         1216         203         31           Dangerous Driving Without Due Attention         0         0         0         14         0         203         314           Dangerous Driving Without Due Attention         0         0         0         155         18         0         54         17         0           Other Moving Traffic Violations         12911         3971         1730         12978         3482         1326         13875         3681         1667           Parking Violations         552         1811         72         785         2091         24         1087         179         60           Drivers License Seizure         6 </td <td></td> <td>2</td> <td>0</td> <td>0</td> <td>0</td> <td>0</td> <td>0</td> <td>2</td> <td>0</td> <td>0</td>		2	0	0	0	0	0	2	0	0	
Driving While Prohibited4716056116260Other Criminal Code Violations000001421Total Traffic Violations and Impaired Operations15792584775710843102415741PROVINCIAL TRAFFIC OFFENCESFrailure to Stop or Remain9231212108721250121620331Dangerous Driving Without Due Attention000110044222Driving While Disqualified / Suspended0006518044202Driving While Disqualified / Suspended0006518044202Driver Sticense Seizure621166102006Rodside Suspension2724243263313702211Checkstop Program11672353611022Other Traffic Offences148655981840170130222161101231Insurance Coverage Violation1082141010931211401481010810140170151Insurance Coverage Violation17124184017015140 <td>Failing to Stop or Remain</td> <td>25</td> <td>2</td> <td>0</td> <td>57</td> <td>5</td> <td>2</td> <td>13</td> <td>3</td> <td>2</td>	Failing to Stop or Remain	25	2	0	57	5	2	13	3	2	
Other Criminal Code Violations0000001421Total Traffic Violations and Impaired Operations15792584707571084331024157941PROVINCIAL TRAFFIC OFFENCESFailure to Stop or Remain9231212108721250121620331Dangerous Driving Without Due Attention0001004422Oriving Without Due Attention00012137012883421326138736811667Driving Withie Disqualified / Suspended000012978348213261387536811667Parking Violations129113971173012978348213261387536811667Drivers License Seizure621811727852091241087177960Drivers License Seizure621811727852091241087128129Other Traffic Virten Warning108214101093122353111735Insurance Coverage Violation108214101093122353111735Insurance Coverage Violation108214101093122353111735Insurance Coverage Violation108214101093122<		47	16	0	56	1	1	62	6	0	
Operations         1579         258         47         757         108         43         1024         157         41           PROVINCIAL TRAFFIC OFFENCES           Failure to Stop or Remain         923         121         2         1087         212         50         1216         203         31           Dangerous Driving Without Due Attention         0         0         0         1         0         0         444         2         2           Driving While Disqualified / Suspended         0         0         0         655         18         0         544         17         0           Other Moving Traffic Violations         12911         3971         1730         12978         3482         1326         13875         3681         1667           Parking Violations         552         1811         72         785         2091         24         1087         10         0         0         0         0         0         0         0         0         0         0         0         0         0         0         0         0         0         0         0         0         0         0         0         0         0         0         0		0	0	0	0	0	0	14	2	1	
PROVINCIAL TRAFFIC OFFENCES           Failure to Stop or Remain         923         121         2         1087         212         50         1216         203         31           Dangerous Driving Without Due Attention         0         0         0         1         0         0         444         2         2           Driving While Disqualified / Suspended         0         0         0         65         18         0         54         17         0           Other Moving Traffic Violations         12911         3971         1730         12978         3482         1326         13875         3681         1667           Parking Violations         552         1811         72         785         2091         24         1087         1779         60           Drivers License Seizure         6         2         1         6         1         0         2         0         0           Roadside Suspension         272         42         4         326         33         1         177         5           Insurance Coverage Violation         1082         141         0         1093         122         35         1190         128         29           <	•	1579	258	47	757	108	43	1024	157	41	
Failure to Stop or Remain         923         121         2         1087         212         50         1216         203         31           Dangerous Driving Without Due Attention         0         0         0         1         0         0         44         2         2           Driving While Disqualified / Suspended         0         0         0         65         18         0         54         17         0           Other Moving Traffic Violations         12911         3971         1730         12978         3482         1326         13875         3681         1667           Parking Violations         552         1811         72         785         2091         24         1087         1779         60           Drivers License Seizure         6         2         1         6         1         0         2         0         0           Roadside Suspension         272         42         4         326         33         1         370         22         1           Checkstop Program         1         16         7         2         35         33         1         17         5           Insurance Coverage Violation         1082 <t< th=""><th></th><th></th><th></th><th>1</th><th></th><th>•</th><th></th><th></th><th></th><th></th></t<>				1		•					
Dangerous Driving Without Due Attention         0         0         0         1         0         0         444         2         2           Driving While Disqualified / Suspended         0         0         0         65         18         0         54         17         0           Other Moving Traffic Violations         12911         3971         1730         12978         3482         1326         13875         3681         1667           Parking Violations         552         1811         72         785         2091         24         1087         1779         60           Drivers License Seizure         6         2         1         6         1         0         2         0         0           Roadside Suspension         272         42         4         326         33         1         370         22         1           Checkstop Program         1         16         7         2         35         3         1         17         5           Insurance Coverage Violation         1082         141         0         1093         122         35         1190         128         29           Other Traffic Viriten Warning         17	Failure to Stop or Remain	923	121	2	1087	212	50	1216	203	31	
Driving While Disqualified / Suspended         0         0         0         65         18         0         54         17         0           Other Moving Traffic Violations         12911         3971         1730         12978         3482         1326         13875         3681         1667           Parking Violations         552         1811         72         785         2091         24         1087         1779         60           Drivers License Seizure         6         2         1         6         1         0         2         0         0           Roadside Suspension         272         42         4         326         33         1         370         22         1           Checkstop Program         1         16         7         2         35         3         1         17         5           Insurance Coverage Violation         1082         141         0         1093         122         35         1190         128         29           Other Traffic Offences         14865         584         180         170         55         140         178         551         175           MOTEX ELACCIDENTS		0	0	0	1	0	0	44	2	2	
Other Moving Traffic Violations         12911         3971         1730         12978         3482         1326         13875         3681         1667           Parking Violations         552         1811         72         785         2091         24         1087         1779         60           Drivers License Seizure         6         2         1         6         1         0         2         0         0           Roadside Suspension         272         42         4         326         33         1         370         22         1           Checkstop Program         1         16         7         2         35         3         1         170         5           Insurance Coverage Violation         1082         141         0         1093         122         35         1190         128         29           Other Traffic Offences         14865         5984         1840         17108         5955         1440         17864         5851         1795           MOTOR VEHICLE ACCIDENTS         1         24         1840         171         25         2         0         0         1         33         0         0           Non-		0	0	0	65	18	0	54	17	0	
Parking Violations         552         1811         72         785         2091         24         1087         1779         60           Drivers License Seizure         6         2         1         6         1         00         2         00         0           Roadside Suspension         272         42         4         326         33         1         370         22         1           Checkstop Program         1         16         7         2         35         33         1         177         5           Insurance Coverage Violation         1082         141         0         1093         122         35         1190         128         29           Other Traffic - Written Warning         17         1         24         18         1         1         25         2         0           Total Provincial Traffic Offences         14865         5984         1840         17108         5995         1440         1786         5851         1795           MOTOR VEHICLE ACCIDENTS         2         0         0         7         0         0         3         0         0           Non-Reportable Collisions         2         0         1		12911	3971	1730	12978	3482	1326	13875	3681	1667	
Drivers License Seizure         6         2         1         6         1         0         2         0         0           Roadside Suspension         272         42         4         326         33         1         370         22         1           Checkstop Program         1         16         7         2         35         3         1         17         5           Insurance Coverage Violation         1082         141         0         1093         122         35         1190         128         29           Other Traffic Written Warning         17         1         24         18         1         1         25         2         0           Total Provincial Traffic Offences         14865         5984         1840         1708         5995         1440         18         1         1         25         2         0           MOTOR VEHICLE ACCIDENTS         1         24         18         14         03         30         0         0           Non-Fatal Injury Collisions         2         0         0         7         14         934         76         15           Non-Reportable Collisions         2225         291						1	24	1087	1779	60	
Roadside Suspension         272         42         4         326         33         1         370         22         1           Checkstop Program         1         16         7         2         35         3         1         17         5           Insurance Coverage Violation         1082         141         0         1093         122         35         1190         128         29           Other Traffic - Written Warning         17         1         24         18         1         1         25         2         0           Total Provincial Traffic Offences         14865         5984         1840         17108         5995         1440         17864         5851         1795           MOTOR VEHICLE ACCIDENTS         1         24         0         7         0         0         3         0         0           Non-Fatal Injury Collisions         2         0         0         7         0         0         3         0         0           Non-Reportable Collisions         288         79         17         315         95         144         323         86         12           Property Damage Collisions         2225         291		6	2	1	6	1	0	2	0	0	
Checkstop Program         1         16         7         2         35         3         1         17         5           Insurance Coverage Violation         1082         141         0         1093         122         35         1190         128         29           Other Traffic - Written Warning         17         1         24         18         1         1         25         2         0           Total Provincial Traffic Offences         14865         5984         1840         17108         5995         1440         17864         5851         1795           MOTOR VEHICLE ACCIDENTS         2         0         0         7         0         0         3         0         0           Non-Fatal Injury Collisions         28         74         13         939         77         14         934         76         15           Non-Reportable Collisions         288         79         171         315         95         144         323         86         12           Property Damage Collisions         2225         291         171         2550         287         136         2897         294         112           Dangerous Operation Causing Death while Street Ra		272	42	4	326	33	1	370	22	1	
Insurance Coverage Violation         1082         141         0         1093         122         35         1190         128         29           Other Traffic - Written Warning         17         1         24         18         1         1         25         2         0           Total Provincial Traffic Offences         14865         5984         1840         17108         5995         1440         17864         5851         1795           MOTOR VEHICLE ACCIDENTS         2         0         0         7         0         0         3         0         0           Non-Fatal Injury Collisions         28         74         13         939         77         14         934         76         15           Non-Reportable Collisions         288         79         17         315         95         144         323         86         12           Property Damage Collisions         2225         291         171         2550         287         136         2897         294         112           Dangerous Operation Causing Death while Street Racing (Effective January 2008)         0         0         0         0         0         0         0         0         0         0		1	16	7			3	1	17	5	
Other Traffic - Written Warning         17         1         24         18         1         1         25         2         0           Total Provincial Traffic Offences         14865         5984         1840         17108         5995         1440         17864         5851         1795           MOTOR VEHICLE ACCIDENTS         2         0         0         7         0         0         3         0         0           Non-Fatal Injury Collisions         2         0         0         7         0         0         3         0         0           Non-Reportable Collisions         2883         74         13         939         77         14         934         76         15           Non-Reportable Collisions         288         79         171         315         95         144         323         86         12           Property Damage Collisions         2225         291         171         2550         287         136         2897         294         112           Dangerous Operation Causing Death while Street Racing (Effective January 2008)         0         0         0         0         0         0         0         0         0         0         0		1082	141	0	1093	122	35	1190	128	29	
Total Provincial Traffic Offences         14865         5984         1840         17108         5995         1440         17864         5851         1795           MOTOR VEHICLE ACCIDENTS         U         U         U         U         U         U         U         U         I         I         I         I         I         I         I         I         I         I         I         I         I         I         I         I         I         I         I         I         I         I         I         I         I         I         I         I         I         I         I         I         I         I         I         I         I         I         I         I         I         I         I         I         I         I         I         I         I         I         I         I         I         I         I         I         I         I         I         I         I         I         I         I         I         I         I         I         I         I         I         I         I         I         I         I         I         I         I         I         I         I         I		17	1	24	18	1	1	25	2	0	
MOTOR VEHICLE ACCIDENTS         2         0         0         7         0         0         3         0         0           Fatal Collisions         2         0         0         7         0         0         3         0         0           Non-Fatal Injury Collisions         883         74         13         939         77         14         934         76         15           Non-Reportable Collisions         288         79         17         315         95         14         323         86         12           Property Damage Collisions         2225         291         171         2550         287         136         2897         294         112           Dangerous Operation Causing Death while Street Racing (Effective January 2008)         0         0         0         0         0         0         0         0         0         0         0         0         0         0         0         0         0         0         0         0         0         0         0         0         0         0         0         0         0         0         0         0         0         0         0         0         0         0         0 </td <td></td> <td>14865</td> <td>5984</td> <td>1840</td> <td>17108</td> <td>5995</td> <td>1440</td> <td>17864</td> <td>5851</td> <td>1795</td>		14865	5984	1840	17108	5995	1440	17864	5851	1795	
Fatal Collisions         2         0         0         7         0         0         3         0         0           Non-Fatal Injury Collisions         883         74         13         939         77         14         934         76         15           Non-Reportable Collisions         288         79         17         315         95         14         323         86         12           Property Damage Collisions         2225         291         171         2550         287         136         2897         294         112           Dangerous Operation Causing Death while Street Racing (Effective January 2008)         0         0         0         0         0         0         0         0         0         0         0         0         0         0         0         0         0         0         0         0         0         0         0         0         0         0         0         0         0         0         0         0         0         0         0         0         0         0         0         0         0         0         0         0         0         0         0         0         0         0         0		1		1				J			
Non-Fatal Injury Collisions         883         74         13         939         77         14         934         76         15           Non-Reportable Collisions         288         79         17         315         95         14         323         86         12           Property Damage Collisions         2225         291         171         2550         287         136         2897         294         112           Dangerous Operation Causing Death while Street Racing (Effective January 2008)         0         0         0         0         0         0         0         0         0         0         0         0         0         0         0         0         0         0         0         0         0         0         0         0         0         0         0         0         0         0         0         0         0         0         0         0         0         0         0         0         0         0         0         0         0         0         0         0         0         0         0         0         0         0         0         0         0         0         0         0         0         0         0<		2	0	0	7	0	0	3	0	0	
Non-Reportable Collisions         288         79         17         315         95         14         323         86         12           Property Damage Collisions         2225         291         171         2550         287         136         2897         294         112           Dangerous Operation Causing Death while Street Racing (Effective January 2008)         0         0         0         0         0         0         0         0         0         0         0         0         0         0         0         0         0         0         0         0         0         0         0         0         0         0         0         0         0         0         0         0         0         0         0         0         0         0         0         0         0         0         0         0         0         0         0         0         0         0         0         0         0         0         0         0         0         0         0         0         0         0         0         0         0         0         0         0         0         0         0         0         0         0         0         0<		883	74	13	939	77	14	934	76	15	
Property Damage Collisions         2225         291         171         2550         287         136         2897         294         112           Dangerous Operation Causing Death while Street Racing (Effective January 2008)         0         0         0         0         0         0         0         0         0         0         0         0         0         0         0         0         0         0         0         0         0         0         0         0         0         0         0         0         0         0         0         0         0         0         0         0         0         0         0         0         0         0         0         0         0         0         0         0         0         0         0         0         0         0         0         0         0         0         0         0         0         0         0         0         0         0         0         0         0         0         0         0         0         0         0         0         0         0         0         0         0         0         0         0         0         0         0         0									86		
Dangerous Operation Causing Death while Street Racing (Effective January 2008)0000000000Negligence – Bodily Harm – Street Racing000000000000Dangerous Operation Motor Vehicle – Street00000000000											
Negligence – Bodily Harm – Street Racing       0       0       0       0       0       0       0       0       0       0       0       0       0       0       0       0       0       0       0       0       0       0       0       0       0       0       0       0       0       0       0       0       0       0       0       0       0       0       0       0       0       0       0       0       0       0       0       0       0       0       0       0       0       0       0       0       0       0       0       0       0       0       0       0       0       0       0       0       0       0       0       0       0       0       0       0       0       0       0       0       0       0       0       0       0       0       0       0       0       0       0       0       0       0       0       0       0       0       0       0       0       0       0       0       0       0       0       0       0       0       0       0       0       0       0       0 <td>Dangerous Operation Causing Death while</td> <td></td> <td></td> <td></td> <td></td> <td></td> <td></td> <td></td> <td></td> <td></td>	Dangerous Operation Causing Death while										
Dangerous Operation Motor Vehicle – Street	· · · ·	0	0	0	0	0	0	0	0	0	
	, , , , , , , , , , , , , , , , , , ,					-	-	-	-	-	
		3398	444	201	3811	459	164	4157	456	139	

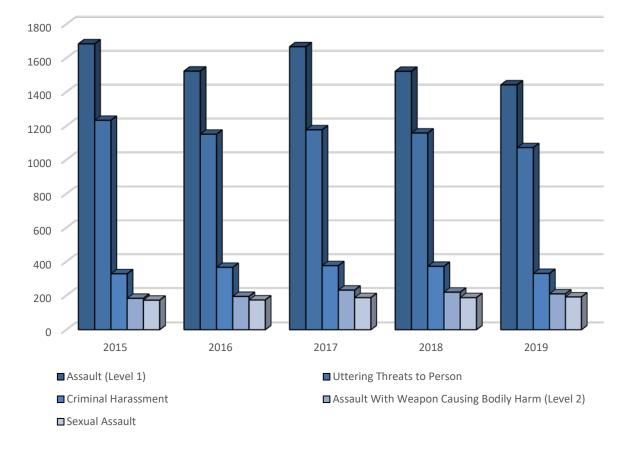
## **CRIMES AGAINST PERSON**

CLASSIFICATION	COUNT
Assault (Level 1)	1448
Uttering Threats to Person (Amended April 1, 2008)	1076
Criminal Harassment	331
Assault with Weapon Causing Bodily Harm (Level 2)	213
Sexual Assault	200
Robbery with Other Offensive Weapon	63
Assault against Peace/Police Officer	57
Other Robbery	47
Assaults – Other	40
Extortion	28
Forcible Confinement	24
Non-Consensual distribution of Intimate Image	21
Using Firearm or Imitation in Commission of Offense (formerly 3360) (Effective April 1, 2008)	15
Indecent Communication	14
Pointing a Firearm	11
Arrangement – Sexual Offence Against Child	10
Sexual Interference – 16 years	9
Robbery With Firearm	9
Aggravated Assault (Level 3)	7
Luring a Child via Computer (formerly 3461)	7
Voyeurism	7
Discharging a Firearm with Intent	7
Assault against Peace/Police Officer with Weapon	4
Murder 2 <sup>nd</sup> Degree	4
Abduction Under 14 Years	3
Sexual Touching	2
Sexual Explicit Material to Child with Intent	2
Intimidation of Justice Participant	2
Kidnapping	2
Sexual Assault With Weapon	2
Sexual Exploitation 16 Years	1
Procuring	1
Material Benefit from Sexual Services	1
Obtaining Sex	1
Arson	1
Abduction – No Custody Order	1
Abduction – Custody Order	1
Criminal Negligence Causing Death	1
Other Violent Offences	0
TOTAL	3673

## TABLE 9: CRIMES AGAINST PERSON OFFENCES – ALL JURISDICTIONS

TABLE 10: 2015 - 2019 CRIMES AGAINST PERSON – ALL JURISDICTIONS										
CLASSIFICATION	2019	2018	2017	2016	2015					
VIOLATIONS CAUSING DEATH OR ATTEMPTING THE COMMISSION OF A CAPITAL CRIME										
Murder 1 <sup>st</sup> Degree	0	2	1	4	1					
Murder 2 <sup>nd</sup> Degree	4	0	2	0	1					
Manslaughter	0	0	0	0	0					
Attempted Murder	0	2	5	4	2					
Conspiracy to Commit Murder	0	0	0	0	1					
Criminal Negligence causing Death	1	0	0	0	0					
SEXUAL ASSAULTS	-	. –	_							
Aggravated Sexual Assault	0	17	0	0	1					
Sexual Assault with a Weapon	2	0	0	2	1					
Sexual Assault	200	207	187	172	181					
Sexual Interference – 16 yrs (formerly 1340) (Amended July 2008)	9	8	8	8	13					
Invitation to Sexual Touching – 16 yrs (formerly 1340) (Amended July 2008)	2	8	7	8	7					
Sexual Exploitation – 16 yrs (formerly 1340) (Amended July 2008)	1	2	0	3	5					
Sexual Exploitation – person with disability	0	0	0	0	1					
Incest (formerly 1340) (Effective April 1, 2008)	0	0	1	0	0					
Corrupting Morals of a Child	0	0	2	0	1					
Luring a Child Via Computer (formerly 3461) (Effective April 1, 2008)	7	15	21	13	16					
Arrangement – Sexual Offence Against Child	10	12	3	-	-					
Non-Consensual distribution of Intimate Image (Effective April 2017)	21	23	14	1	2					
Voyeurism	7	5	4	3	4					
Sex Explicit Material to Child with Intent	2	2	2	2	2					
Anal Intercourse	0	0	1	1	0					
Assaults	-	17	10	20	17					
Aggravated Assault	7 213	17	18	26	17					
Assault with a Weapon or Causing Bodily Harm		230	232	195	183					
Assault	1448	1700	1670	1523	1683					
Unlawfully Causing Bodily Harm (Extracted from 3717) (Amended April 2008)	0	0	3	0	0					
Discharge Firearm with Intent	7	26	19	35	33					
Using Firearm in Commission of Offence (formerly 3360) (Effective April 1, 2008)	15	13 21	6 11	18 12	8 8					
Pointing a Firearm (formerly 3385) (Effective April 1, 2011)	11									
Assault against a Peace/Public Officer Assault to Officer with Weapon	57 4	70 6	69 6	61 3	53 5					
Assault to Officer – Aggravated	4	0	0	0	1					
Criminal Negligence Causing Bodily Harm	0	0	1	2	0					
Other Assaults	40	36	32	26	28					
VIOLATIONS RESULTING IN DEPRIVATION OF FREEDOM	40	30	52	20	20					
Kidnapping	2	1	1	1	0					
Kidnapping – Sec 279(1A-C)	0	0	0	0	0					
Forcible Confinement	24	33	26	14	19					
Hostage-Taking	0	2	0	0	0					
Abduction Under 14	3	3	1	3	1					
Abduction Under 16	0	1	0	0	0					
Abduction (Contravening a Custody Order)	1	0	0	0	0					
Abduction (No Custody Order)	1	0	1	1	2					
OTHER VIOLATIONS INVOLVING VIOLENCE OR THREAT OF VIOLENCE	-	U	-	-						
Robbery with Firearm	9	32	14	21	13					
Robbery with Other Offensive Weapon	63	86	66	85	82					
Robbery – Other	47	49	44	69	56					
Extortion	28	33	24	14	5					
Criminal Harassment	331	454	375	366	327					
Intimidation of a Justice System Participant or a Journalist (formerly 3791) (Effective April 1, 2008)	2	2	1	1	0					
Intimidation of a Non-Justice System Participant (formerly 3791) (Effective April 1, 2008)	0	2	4	1	0					
Harassing Phone Calls (formerly 3530) (Effective April 1, 2008)	14	78	14	30	63					
Uttering Threats to Person (Amended April 1, 2008)	1076	1317	1177	1151	1234					
Other Violations causing Death/Bodily Harm	0	0	0	0	0					
Arson – Disregard for Human Life	1	0	0	0	0					
Other Violent Violations	0	1	1	0	0					
Obtaining Sexual Services for Consideration	1	0	4	-	-					
Material Benefit from Sexual Services	1	0	0	-	-					
Procuring	1	0	0	-	-					
TOTAL	3673	4746	4081	3879	4060					
TOTAL	20.0									

## TABLE 10: 2015 - 2019 CRIMES AGAINST PERSON – ALL JURISDICTIONS



## FIGURE 1: MOST COMMON CRIMES AGAINST PERSON

Notes on Figure 1: Most Common Crimes AGAINST Person – 5 Year Comparison In 2019, these five crimes accounted for 88.3% of all Crimes against Persons.

# VICTIMS OF VIOLENCE

RELATIONSHIP TO ACCUSED	2019	2018	2017	2016	2015
Authority Figure	65	69	42	48	60
Boyfriend/Girlfriend	140	152	210	165	186
Business Relationship	61	65	60	50	61
Casual Acquaintance	352	332	339	306	302
Child	39	58	49	45	37
Criminal Relationship	13	17	45	36	40
Ex-Boyfriend/Ex-Girlfriend	176	182	184	154	173
Extended Family	31	32	41	38	27
Friend	100	98	131	88	121
Intimate Relationship – Other	74	80	71	26	33
Neighbor	46	47	52	34	44
Other Immediate Family	34	68	97	64	59
Parent/Guardian	154	116	126	120	139
Separated/Divorced	10	27	25	30	23
Spouse	85	90	98	62	94
Step-Child	11	6	9	5	7
Step-Parent	12	14	13	14	10
Stranger	1146	1079	1082	1009	1004
TOTAL	2549	2532	2674	2294	2420

## TABLE 11: 2015 - 2019 VICTIMS OF VIOLENCE BY RELATIONSHIP TO ACCUSED

NOTES ON TABLE 11: VICTIMS OF VIOLENCE - 5 YEAR COMPARISON BY RELATIONSHIP TO VICTIM

In 2019, the top reported relationship was Stranger - where the perpetrator is unknown to the victim prior to the assault - comprising 45% of all violent violations.

#### TABLE 12: 2018 - 2019 VICTIMS OF VIOLENCE BY RELATIONSHIP TO ACCUSED

#### VIOLATIONS CAUSING DEATH

SEXUAL ASSAULTS

Sexual Assault

Incest

Sexual Exploitation

Anal Intercourse Voyeurism

Intimate Images

Aggravated Sexual Assault

Sexual Assault with Weapon

Sexual Interference – 16 yrs

Invitation to Sexual Touching

Corrupting Morals of Child

Luring a Child via Computer

Non-Consensual Distribution of

Murder, 1st Degree Murder, 2<sup>nd</sup> Degree Attempted Murder Conspiracy to Commit Murder

#### ASSAULTS

Aggravated Assault Assault with Weapon Assault Unlawfully Causing Bodily Harm Using Firearm (or Imitation) Pointing a Firearm Assault against Peace/Police Officer Other Assaults Discharge a Firearm with Intent Sex Explicit Material to Child – Intent **Criminal Negligence Causing Harm** 

DEPRIVATION OF FREEDOM

Kidnapping Sex 279 (1A—C) Forcible Confinement Hostage-Taking Abduction Under 14 Abduction (No Custody Order)

#### VIOLENCE or THREAT OF VIOLENCE

Robbery with Firearm Robbery with Other Offensive Weapon Other Robbery Extortion Intimidation – Justice System Participant/Journalis Intimidation – Non-Justice Participant Criminal Harassment Threatening/Harassing Phone Calls Uttering Threats to Person Other Violations Causing Death/Bodily Harm

		IS CAUSING ATH	SEXUAL A	SSAULTS	ASSA	ULTS	DEPRIVA FREE	TION OF DOM	VIOLENCE of VIOL	THREAT OF
	2019	2018	2019	2018	2019	2018	2019	2018	2019	2018
Authority Figure	2	0	2	3	36	46	1	1	24	19
Boyfriend/Girlfriend	0	0	6	6	113	127	6	6	15	13
Business Relationship	0	0	8	1	43	45	0	1	10	18
Casual Acquaintance	0	0	52	37	237	225	3	2	60	68
Child	0	0	6	2	31	45	0	2	2	9
Criminal Relationship	0	0	0	0	10	12	0	0	3	5
Ex-Boyfriend/Ex- Girlfriend	0	0	18	17	108	101	4	6	46	58
Extended Family	0	0	6	9	23	17	0	0	2	6
Friend	0	2	15	8	71	75	0	1	14	12
Intimate Relationship – Other	0	0	1	3	58	61	3	3	12	13
Neighbor	0	0	6	3	31	30	0	0	9	14
Other Immediate Family	0	1	4	5	26	58	1	0	3	4
Parent/Guardian	0	0	3	6	115	92	8	2	28	16
Separated/Divorced	0	0	2	2	6	18	0	0	2	7
Spouse	1	1	2	3	71	72	1	5	10	9
Step-Child	0	0	0	1	10	4	0	0	1	1
Step-Parent	0	0	4	3	7	9	0	0	1	2
Stranger	2	1	116	108	871	801	7	11	150	158
TOTAL	5	5	251	217	1867	1838	34	40	393	432

## Table 13: 2015 - 2019 VICTIMS OF VIOLENCE BY GENDER AND CLASSIFICATION

		2019			2018			2017			2016			2015	
	F	2019 M	0	F	2018 M	0	F	2017 M	0	F	2016 M	0	F	2015 M	0
Classification	F	141	0	F	IVI	0		IVI			141	0	F		0
Murder, 1 <sup>st</sup> Degree	0	0	0	0	2	0	1	0	0	0	1	0	0	1	0
, 8	-	-	-	0	0	0	1	-	0	0	0	-	0		0
Murder, 2 <sup>nd</sup> Degree	1	2	0	0	0	0	0	1	0	0	0	0	0	1	0
Manslaughter Attempted Murder	0	0	0	0	0	0	2	4	0	4	2	0	0	2	0
Criminal Negligence Causing Death	0	1	0	0	0	0	0	0	0	4	0	0	0	0	0
Other Offences Causing Death	0	0	0	0	0	0	0	0	0	0	0	0	0	0	0
VIOLATIONS CAUSING DEATH	1	4	0	1	2	0	4	5	0	4	3	0	0	4	0
Aggravated Sexual Assault	0	0	0	0	0	0	0	0	0	0	0	0	0	1	0
Sexual Assault with a Weapon	1	1	0	0	0	0	0	0	0	1	1	0	1	0	0
Sexual Assault	170	31	2	161	16	1	149	30	4	151	15	4	147	35	3
Sexual Interference	11	3	0	5	3	0	7	1	0	6	3	0	11	2	0
Invitation to Sexual Touching	1	0	0	5	1	1	2	3	0	2	1	0	2	2	0
Sexual Exploitation	1	0	0	2	0	0	0	0	0	2	0	0	3	1	0
Sexual Exploitation of Person with Disability	0	0	0	1	0	0	0	0	0	0	0	0	1	0	0
Incest	0	0	0	0	0	0	1	0	0	0	0	0	0	0	0
Corrupting Morals of Child	0	0	0	0	0	0	1	1	0	0	0	0	0	0	0
Sex Explicit Material to Child – Intent	1	0	0	0	0	0	0	0	0	0	1	0	0	0	0
Non-Consensual – Intimate Image	14	7	0	19	0	0	12	3	0	1	0	0	2	0	0
Luring a Child Via Computer	4	0	0	0	0	0	0	0	0	0	0	0	2	0	0
Arrangement – Sexual Offence Against Child	4	0	0	3	1	0	1	0	0	-	-	-	-	-	-
Anal Intercourse	-	-	-	0	0	0	1	0	0	1	0	0	0	0	0
Voyeurism	2	0	0	0	0	0	0	0	0	1	1	0	0	1	0
SEXUAL ASSAULTS	209	42	2	196	21	2	174	38	4	165	22	4	169	42	3
Aggravated Assault	0	7	0	7	9	0	5	16	0	10	17	0	4	14	0
Assault with a Weapon	109	156	4	88	158	0	109	158	1	71	140	0	82	118	0
Assault	732	709 0	18 0	739 0	705 0	21 0	800 2	754 3	10 0	648 0	748 0	9	763 0	771 0	8
Unlawfully Causing Bodily Harm Discharge a Firearm with Intent	0	1	0	0	3	0	0	3 4	0	0	0	0	1	0	0
Using Firearm (or imitation)	0	1	0	1	0	0	2	4	0	3	6	0	0	0	0
Pointing a Firearm	2	5	0	5	4	0	0	4	0	0	2	0	0	0	0
Assault Against a Peace/Public Officer	38	58	0	23	64	1	29	78	0	25	56	0	20	56	1
Assault to Peace/Public Officer – Weapon	4	5	0	5	8	0	2	6	0	0	3	0	1	5	0
Assault to Peace/Public Officer - Aggravated	0	0	0	0	0	0	0	0	0	0	0	0	0	1	0
Criminal Negligence Causing Bodily Harm	0	0	0	0	0	0	0	1	0	1	0	0	0	0	0
Other Assaults	21	18	2	17	9	1	17	13	0	11	11	0	17	6	0
ASSAULTS	906	960	23	886	960	23	966	1038	11	769	983	9	888	971	9
Kidnapping Sec 279 (1A-C)	0	1	0	0	1	0	0	1	0	0	0	0	0	0	0
Forcible Confinement	24	1	0	29	7	0	27	7	0	13	1	0	21	1	0
Hostage-Taking	0	0	0	2	0	0	0	0	0	0	0	0	0	0	0
Abduction Under 14	3	1	0	1	0	0	0	0	0	1	1	0	0	0	0
Abduction Under 16	0	0	0	1	0	0	0	0	0	0	0	0	0	0	0
Abduction (Contravening a Custody Order)	1	0	0	0	0	0	0	0	0	0	0	0	0	0	0
Abduction (No Custody Order)	1	2	0	0	0	0	0	0	0	0	1	0	0	1	0
DEPRIVATION OF FREEDOM	29	5	0	33	8	0	27	8	0	14	3	0	21	2	0
Robbery with Firearm	1	0	0	7	7	0	5	6	0	3	6	0	1	3	0
Robbery with Other Offensive Weapon	12	22	0	12	22	0	8	13	0	13	25	0	10	19	0
Other Robbery	9	12	0	15	15	0	11	12	0	11	17	0	13	10	0
Extortion	1	1	0	2	1	0	1	3	0	1	1	0	0	2	0
Intimidation of a Justice System Participant or Journalist	0	0	0	1	0	0	0	0	0	1	0	0	0	0	0
Intimidation of a Non-Justice Participant	0	0	0	0	0	0	1	1	0	0	0	0	0	0	0
Criminal Harassment	24	5	0	41	5	0	25	6	0	16	4	0	16	1	0
Indecent Communication															
(formerly Harassing Phone Calls)	1	0	0	10	0	0	1	0	0	0	0	0	3	1	0
Uttering Threats to Person	156	147	1	149	145	0	169	157	1	103	132	0	132	111	0
Procuring	1	0	0	0	0	0	0	0	0	0	0	0	0	0	0
Violations Causing Death/Bodily Harm –	0	0	<u> </u>	0	0	0	6	0	0	0	0	0	0	0	0
Other	0	0	0	0	0	0	0	0	0	0	0	0	0	0	0
Other Violent Violations	0	0	0	0	0	0	0	0	0	0	0	0	0	0	0
VIOLENCE or THREAT OF VIOLENCE	205	187	1	237	195	0	221	198	1	148	185	0	175	147	0
Total Victim Violations	1350	1198	27	1353	1186	25	1392	1287	16	1100	1196	13	1253	1166	12
Total Victims of Violence	1112	1041	27	924	826	1	935	839	16	927	1012	13	1064	1029	12
Total Victim Vialations is the															

Total Victim Violations is the total number of offences which have been reported by a victim in an incident.

For example, one male may be a victim of a Robbery with Firearm and Assault and one female may be a victim of Assault and

Uttering Threats to a Person.

Total Count = 1 male victim reporting 2 offences.

= 1 female victim reporting 2 offences.

Total Victims of Violence = 2

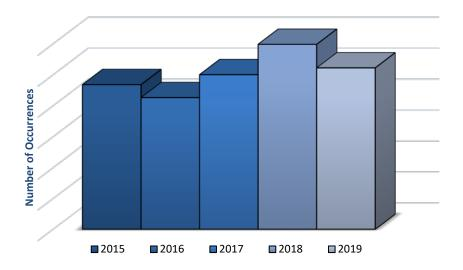
Victims of Violence can be victims of more than one violent offence.

## Table 14: 2019 VICTIMS OF VIOLENCE BY AGE, GENDER AND CLASSIFICATION

	<18		18 -	- 29	30-49		50-64		>64		Other*		
	F	м	F	м	F	м	F	м	F	м	F	м	0
Classification													
Murder, 1 <sup>st</sup> Degree	0	0	0	0	0	0	0	0	0	0	0	0	0
Murder 2 <sup>nd</sup> Degree	0	0	0	2	0	0	1	0	0	0	0	0	0
Manslaughter	0	0	0	0	0	1	0	0	0	0	0	0	0
VIOLATIONS CAUSING DEATH	0	0	0	2	0	1	1	0	0	0	0	0	0
Sexual Assault – Aggravated	0	0	0	0	0	0	0	0	0	0	0	0	0
Sexual Assault – Weapon	0	0	1	0	0	1	0	0	0	0	0	0	0
Sexual Assault	40	10	62	7	37	7	14	3	5	0	2	1	2
Sexual Interference	11	3	0	0	0	0	0	0	0	0	0	0	C
Invitation to Sexual Touching	0	0	0	0	0	0	0	0	0	0	0	0	(
Incest	0	0	0	0	0	0	0	0	0	0	0	0	C
Corrupting Morals of a Child	0	0	0	0	0	0	0	0	0	0	0	0	0
Arrangement	4	0	0	0	0	0	0	0	0	0	0	0	(
Sexual Exploitation	0	0	0	0	0	0	0	0	0	0	0	0	C
Sex Explicit Material to Child with Intent	0	0	0	0	0	0	0	0	0	0	0	0	(
Non-Consensual – Intimate Image	3	0	6	3	2	4	0	0	0	0	1	0	(
Luring of Child	1	0	0	0	0	0	0	0	0	0	0	0	(
Voyeurism	0	0	1	0	0	0	0	0	0	0	0	0	(
SEXUAL ASSAULTS	59	13	70	10	39	12	14	3	5	0	3	1	2
Aggravated Assault	0	0	0	2	0	4	0	0	0	0	0	0	(
Assault with a Weapon	8	17	34	41	43	59	15	15	1	4	1	10	4
Assault	87	113	223	164	204	207	76	116	19	23	40	33	1
Unlawfully Causing Bodily Harm	0	0	0	0	0	0	0	0	0	0	0	0	(
Discharge Firearm with Intent	0	0	0	0	0	1	0	0	0	0	0	0	(
Using a Firearm	0	0	0	0	0	0	0	0	0	0	0	0	(
Pointing a Firearm	0	0	0	1	0	1	0	0	0	0	1	0	(
Assault Against a Peace/Public Officer	0	0	3	4	2	3	0	1	0	0	15	41	(
Assault Against Peace Officer – Weapon	0	0	1	2	1	1	1	0	0	0	1	2	(
Assault Against Peace/Public – Aggravated	0	0	0	0	0	0	0	0	0	0	0	0	
Criminal Negligence - Harm	0	0	0	0	0	0	0	0	0	0	0	0	
Other Assaults	3	8	4	1	0	3	1	2	0	1	0	3	2
ASSAULTS	98	138	265	215	250	279	93	134	20	28	58	89	2
Kidnapping Sec 279 (1A-C)	0	0	0	0	0	1	0	0	0	0	0	0	2
Forcible Confinement	0	0	8	0	8	0	1	0	2	0	0	1	
Abduction Under 14	3	1	0	0	0	0	0	0	0	0	0	0	
	1	0	0	0	0	0	0	0	0	0	0	0	
Abduction (Contrary to Custody Order)		2	0	0	0	0	0	0	0	0	0	0	
Abduction (No Custody Order) DEPRIVATION OF FREEDOM	1 5	3	8	0	8	1	1	0	2	0	0	1	
Robbery with Firearm	0	0	0	0	0	0	1	0	0	0	0	0	
Robbery with Other Offensive Weapon	0	5	3	7	4	7	1	0	3	3	1	0	
Other Robbery	0	5	3	4	4	4	3	0	3	3	0	0	
		0						0		2			(
Extortion	1		0	0	0	1	0		0		0	0	
Procuring Criminal Unrecement	0	0	1	0	0	0	0	0	0	0	0	0	(
Criminal Harassment	1	2	10	1	8	0	2	1	0	0	0	0	(
Indecent Communication (formerly Harassing Phone Calls)	0	0	1	0	0	0	0	0	0	0	0	0	(
Uttering Threats to Person	6	12	27	14	19	25	8	11	3	1	4	9	:
VIOLENCE or THREAT OF VIOLENCE	8	20	45	26	33	37	15	13	7	6	5	9	1

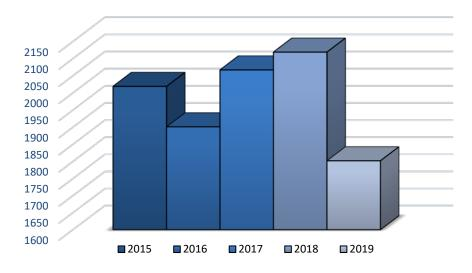
\*Other denotes where Gender and/or Date of Birth is not specified or the age is less than or equal to 0 years of age. Total Victim Violations is the total number of offences which have been reported by a victim in an incident.

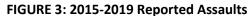
## FIGURE 2: 2015-2019 Reported Sexual Assaults



#### NOTES ON FIGURE 2: 2015 - 2019 REPORTED SEXUAL ASSAULTS

Reported Sexual Assaults includes the following: Aggravated Sexual Assault, Sexual Assault with a Weapon, Sexual Assault, Sexual Interference, Invitation to Sexual Touching, Sexual Exploitation, Incest, Corrupting the Morals of a Child, Luring a Child via Computer, Sexual Explicit Material to Child with Intent, Voyeurism, Anal Intercourse, and Non-Consensual Distribution – Intimate Image.





#### NOTES ON FIGURE 3: 2015 - 2019 REPORTED ASSAULTS

Reported Assaults includes the following: Aggravated Assault, Assault with a Weapon, Assault, Unlawfully Causing Bodily Harm, Discharge Firearm with Intent, Using Firearm in Commission of Offence, Pointing a Firearm, Assault against a Peace/Public Officer, Assault against a Peace Officer with Weapon, Criminal Negligence Causing Bodily Harm, and Other Assaults.

## ROBBERIES

## **Table 15: ROBBERIES BY CLASSIFICATION**

CLASSIFICATION	COUNT	CLEARED BY CHARGE
Robbery – With Firearm	9	3
Robbery – With Other Offensive Weapon	63	32
Other Robbery	47	21
TOTAL	119	56

NOTES ON TABLE 15: 2019 ROBBERIES BY CLASSIFICATION

Robbery – Other Offensive Weapon comprised 52.9% of all total robberies with 50.8% of these cleared by way of charge. Figure 4 shows an overall break down of all Robberies in 2019.

### TABLE 16: 2015 - 2019 ROBBERIES BY CLASSIFICATION

CLASSIFICATION	2019	2018	2017	2016	2015
Robbery – With Firearm	9	32	14	21	13
Robbery – With Other Offensive Weapon	63	86	66	85	82
Other Robbery	47	49	44	69	56
TOTAL	119	167	124	175	151

NOTES ON TABLE 16: 2015 - 2019 ROBBERIES BY CLASSIFICATION

In 2019, the total number of reported Robberies decreased from 2018 by 28.7%.

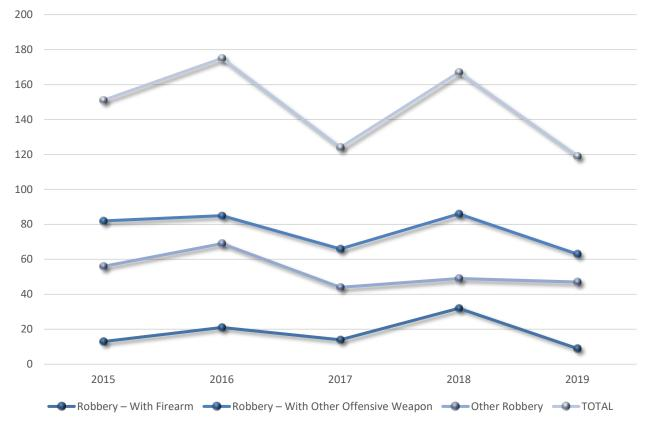


FIGURE 4: 2015 - 2019 ROBBERIES BY CLASSIFICATION

## **TABLE 17: ROBBERIES BY DISTRICT**

DISTRICT	COUNT	PERCENTAGE (%)
Northeast Avalon	115	96.6
Corner Brook	4	3.4
Labrador	0	0
TOTAL	119	100

### NOTES ON TABLE 17: ROBBERIES BY DISTRICT

In 2019, the Northeast Avalon District saw 96.6% of all Robberies. This is not surprising, as it is the largest of the three districts.

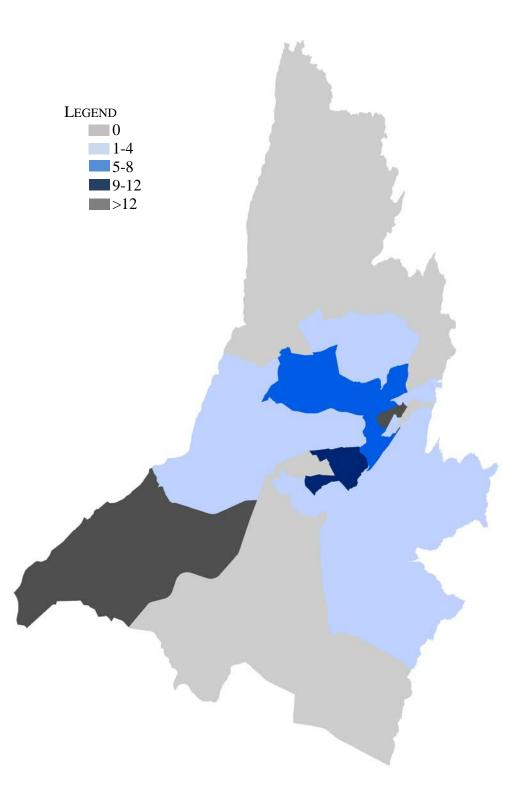
## TABLE 18: ROBBERIES BY MUNICIPALITY

MUNICIPALITY	TOTAL
St. John's	83
Conception Bay South	18
Mount Pearl	11
Paradise	2
Corner Brook	4
Portugal Cove – St. Philips	1
Torbay, Petty Harbour-Maddox Cove, Wabush, Logy Bay-Middle Cove-	
Outer Cove, Bauline, Flatrock, Torbay, Pouch Cove, Churchill Falls, Labrador	0
City, Outside Jurisdiction	
TOTAL	119

NOTES ON TABLE 18: ROBBERIES BY MUNICIPALITY

The largest percentage of reported Robberies was in St. John's at 69.7%.

MAP 2: 2019 ROBBERIES, NORTHEAST AVALON



## **CRIMES AGAINST PROPERTY**

CLASSIFICATION	COUNT
Shoplifting under \$5000	1774
Mischief	1709
Theft under \$5000 – Other	1381
Fraud	1063
Break and Enter – Residential	654
Theft under \$5000 from Motor Vehicle	425
Motor Vehicle Theft	219
Break and Enter – Commercial	212
Break and Enter – Other	175
Theft under \$5000 – Serial Number	122
Possession of Stolen Goods under \$5000	96
Theft under \$5000 - Electricity, Gas, or Telecommunications	92
Theft of Plate Validation under \$5000	69
Theft over \$5000 – Other	62
Theft under \$5000 – Bicycle	55
Theft over \$5000 – Electricity, Gas, or Telecommunications	45
Shoplifting over \$5000	43
Break and Enter – Home Invasion	27
Possession of Stolen Goods over \$5000	21
Theft Over – Property with Serial Number	19
Identity Fraud	18
Identity Theft	13
Arson	12
Theft Over - from Motor Vehicle	12
Theft Over – Plate Validation	10
Break and Enter – Cottage and Seasonal Residence	8
Break and Enter - Firearms	1
Mischief to Religious Property Motivated by Hate	1
Break and Enter - Firearms	1
Theft Over - Bicycle	1
Trafficking in Stolen Goods Under \$5000	1
Trafficking in Stolen Goods Over \$5000	1
TOTAL	8302

## TABLE 19: CRIMES AGAINST PROPERTY – ALL JURISDICTIONS

TABLE 20: 2015-2019 CRIMES AGAINST PROPER	2019			2016	2015
	2019	2018	2017	2016	2015
	10	17	10	1.4	17
Arson	12	17	19	14	17
BREAK AND ENTER	247	260	102	420	220
Break and Enter – Commercial	217	268	193	420	339
Break and Enter – Residential	654	720	703	899	760
Break and Enter – Other	175	212	170	180	181
Break and Enter – Firearms	1	3	1	3	7
Break and Enter – Home Invasion	27	43	32	22	18
Break and Enter – Cottage and Seasonal Residence	8	12	7	28	3
THEFT					
Theft Over – Bicycle	1	1	0	3	2
Theft Over – Electricity, Gas or Telecommunications	45	80	32	35	45
Theft Over – Other	62	74	78	68	83
Theft Over \$5000 from a Motor Vehicle	12	19	8	11	18
Theft Over \$5000 – Serial Number	19	13	14	25	9
Theft of Plate Validation over \$5000	10	16	8	6	15
Motor Vehicle Theft	219	311	272	274	248
Theft Under – Bicycle	55	50	58	48	70
Theft Under – Bicycle with Serial Number	0	4	2	2	1
Theft Under – Electricity, Gas or Telecommunications	92	90	55	32	51
Theft Under – Other	62	1609	1571	1731	1830
Theft Under \$5000 from a Motor Vehicle	425	584	458	809	971
Theft Under \$5000 – Serial Number	122	122	101	130	125
Theft of Plate Validation under \$5000	69	152	122	127	112
Shoplifting over \$5000	43	57	49	53	40
Shoplifting under \$5000	1774	1786	1441	1510	1476
Possession of Stolen Goods	0	0	0	1	1
Possession of Stolen Goods over \$5000	21	25	34	24	15
Transferring of Stolen Goods under \$5000	0	0	0	1	0
Possession of Stolen Goods under \$5000	96	123	106	159	85
Fraud	1063	1250	876	945	765
Identity Fraud	18	18	16	8	6
Identity Theft	13	15	2	2	4
Mischief	1709	2068	1895	2232	2558
Mischief to Religious Property Motivated by Hate	1	0	0	0	1
TOTAL	8302	9742	8323	9802	9856

## TABLE 20: 2015-2019 CRIMES AGAINST PROPERTY – ALL JURISDICTIONS

NOTES ON TABLE 20: 2015 - 2019 CRIMES AGAINST PROPERTY - ALL JURISDICTIONS

Table 20 shows that in comparison to 2018, there was an decrease in Crimes against Property in 2019 by 14.8%.

# **BREAK AND ENTER**

# TABLE 21:2019 BREAK AND ENTER BY CLASSIFICATION

CLASSIFICATION	COUNT	CLEARED BY CHARGE
Break and Enter – Residential	654	82
Break and Enter – Commercial	217	38
Break and Enter – Other	175	23
Break and Enter – Home Invasion	27	9
Break and Enter – Cottage and Seasonal Residence	8	1
Break and Enter – Firearms	1	0
TOTAL	1082	153

NOTES ON TABLE 21: 2018 BREAK AND ENTER BY CLASSIFICATION

In 2019, Break and Enter – Residential made up 60.4% of all reported Break and Enters. We also see that 14.1% of all Break and Enters were cleared by way of charge.

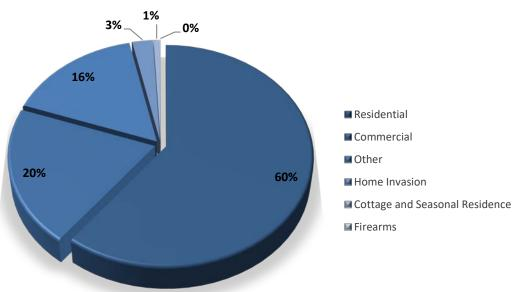
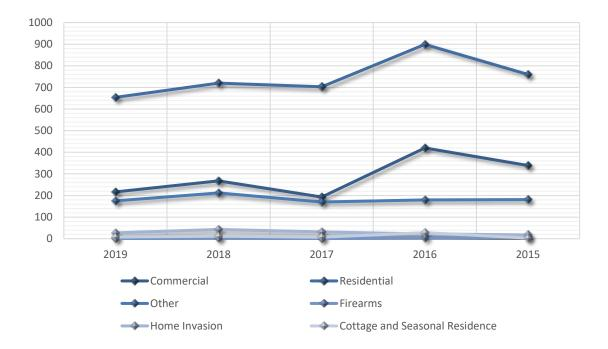


FIGURE 5: 2018 BREAK AND ENTER BY CLASSIFICATION

#### FIGURE 6: 2015 - 2019 BREAK AND ENTER



# TABLE 22: 2019 BREAK AND ENTER BY DISTRICT

DISTRICT	COUNT	PERCENTAGE (%)
Northeast Avalon	993	92.3
Corner Brook	52	4.8
Labrador	31	2.9
TOTAL	1076	100

NOTES ON TABLE 22: 2019 BREAK AND ENTER BY DISTRICT

92% of all reported Break and Enters were committed in the Northeast Avalon District.

#### TABLE 23: 2019 BREAK AND ENTER BY MUNICIPALITY

MUNICIPALITY	COUNT	PERCENTAGE (%)
St. John's	702	67.2%
Conception Bay South	128	12.3%
Mount Pearl	72	6.9%
Paradise	46	4.4%
Portugal Cove – St. Phillips	25	2.4%
Labrador City	21	2.0%
Corner Brook	19	1.8%
Torbay	10	1.0%
Wabush	7	0.7%
Bauline	5	0.5%
Churchill Falls	3	0.3%
Pouch Cove	3	0.3%
Flatrock	2	0.2%
Logy Bay – Middle Cove – Outer Cove	1	0.1%
Petty Harbour – Maddox Cove	0	0.0%
TOTAL	1044	100

NOTES ON TABLE 23: 2019 BREAK AND ENTER BY MUNICIPALITY

St. John's was the municipality with the most Break and Enters in 2019 with 702 out of a total 1044, totaling 67.2%. Conception Bay South had the second largest amount of Break and Enters with 128, or 12.3% of the total number.

# TABLE 24: 2019 BREAK AND ENTER BY GENDER

ROLE	MALE	FEMALE	TOTAL
Adult Charged	154	11	149
Youth Charged	2	0	15
TOTAL	156	11	167

NOTES ON TABLE 24: 2019 BREAK AND ENTER BY GENDER

Adult males comprised the largest proportion of Break and Enter Offenders, at 93.4% of the total charged.

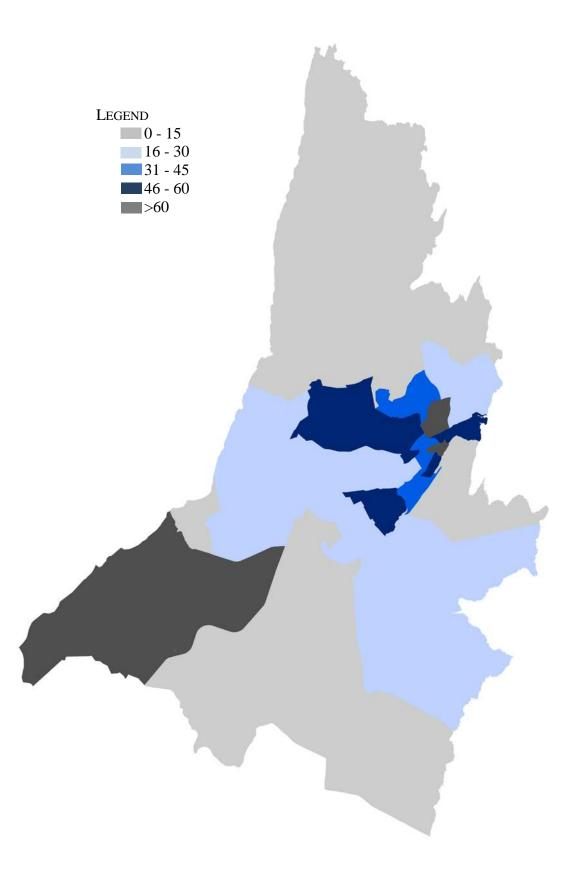
#### TABLE 25: 2019 BREAK AND ENTER BY AGE

	CHAF	τοται	
AGE	Male	Female	TOTAL
Under 18	2	0	2
18-24	22	3	25
25-29	31	1	32
30-44	83	5	88
45-59	16	2	18
60 and Over	2	0	2
TOTAL	156	11	167

NOTES ON TABLE 25: 2019 BREAK AND ENTER OFFENDERS BY AGE

In 2019, we see that the most predominant age category for charged is 30-44, totaling 52.7%.

MAP 3: 2019 BREAK AND ENTERS, NORTHEAST AVALON



# MOTOR VEHICLE THEFT

# TABLE 26: 2019 MOTOR VEHICLE THEFT BY CLASSIFICATION

CLASSIFICATION	2019	CLEARED BY CHARGE
Motor Vehicle Theft	220	31
TOTAL	220	31

NOTES ON TABLE 26: 2019 MOTOR VEHICLE THEFT BY CLASSIFICATION

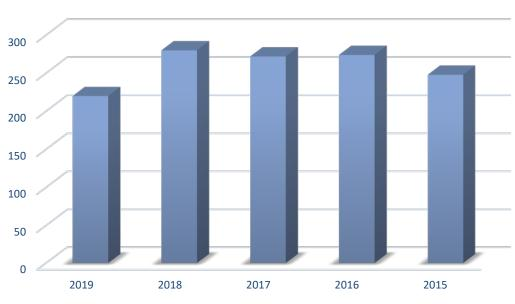
For 2019, there were a reported 220 Motor Vehicle Thefts resulting in 14.1% being cleared by charge.

# TABLE 27: 2015 - 2019 MOTOR VEHICLE THEFT

CLASSIFICATION	2019	2018	2017	2016	2015
Motor Vehicle Theft	220	280	272	274	248
TOTAL	220	280	272	274	248

NOTES ON TABLE 27: 2015-2019 MOTOR VEHICLE THEFT

In 2019, there was an decrease in Motor Vehicle Theft by 21.4% compared to 2018.



# FIGURE 7: 2015-2019 MOTOR VEHICLE THEFT

#### TABLE 28: 2019 MOTOR VEHICLE THEFT BY DISTRICT

DISTRICT	COUNT	PERCENTAGE (%)
Northeast Avalon	211	95.9%
Corner Brook	8	3.6%
Labrador	1	0.5
TOTAL	220	100

#### NOTES ON TABLE 28: 2019 MOTOR VEHICLE THEFT BY DISTRICT

In 2019, the Northeast Avalon District had 95.9% of all reported motor vehicle thefts while Corner Brook and Labrador had 3.6% and 0.5%, respectively.

MUNICIPALITY	COUNT	PERCENTAGE (%)
St. John's	142	64.5%
Mount Pearl	25	11.4%
Conception Bay South	18	8.2%
Paradise	13	5.9%
Corner Brook	8	3.6%
Portugal Cove – St. Phillips	5	2.3%
Torbay	4	1.8%
Labrador City	1	0.5%
Logy Bay – Middle Cove – Outer Cove	1	0.5%
Flatrock	1	0.5%
Pouch Cove	1	0.5%
Bauline	1	0.5%
Churchill Falls, Wabush, Petty Harbour – Maddox Cove	0	0.0%
TOTAL	220	100

#### NOTES ON TABLE 29: 2019 MOTOR VEHICLE THEFT BY MUNICIPALITY

St. John's was the municipality with the most Motor Vehicle Theft, with a total number reported of 142 which is over five times that of the second most common municipality, Mount Pearl, with 25 motor vehicle thefts. There were no reported motor vehicle thefts in Churchill Falls, Wabush, Petty Harbour – Maddox Cove.

#### TABLE 30: 2019 MOTOR VEHICLE THEFTS BY GENDER OF CHARGED

ROLE	MALE	FEMALE
Adult Charged	23	5
Youth Charged	1	0
TOTAL	24	5

NOTES ON TABLE 30: 2019 MOTOR VEHICLE THEFTS BY GENDER OF CHARGED

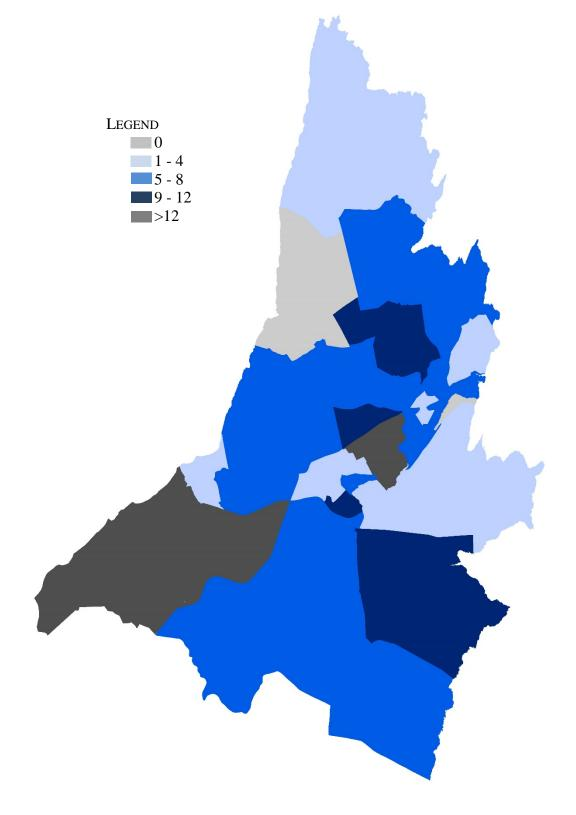
As with Break and Enter offenders, males were more often charged than females.

#### TABLE 31: 2019 MOTOR VEHICLE THEFT BY AGE OF CHARGED

AGE	CHARGED		
AGE	Male	Female	
Under 18	1	0	
18-24	4	1	
25-29	7	0	
30-44	10	4	
45-59	2	0	
60 and Over	0	0	
TOTAL	24	5	

NOTES ON TABLE 31: 2019 MOTOR VEHICLE THEFT BY AGE OF CHARGED

In 2019, 48.3% of all reported Motor Vehicle Theft charges were attributed to individuals, male and female, between the ages of 30 and 44, and 3.4% were attributed to individuals, male and female, under the age of 18.



MAP 4: 2019 MOTOR VEHICLE THEFT, NORTHEAST AVALON

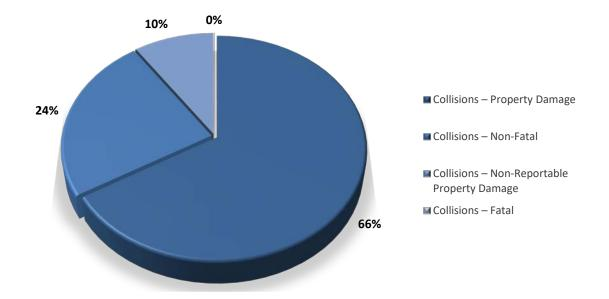
# TRAFFIC

#### TABLE 32: 2019 COLLISIONS/ACCIDENTS BY OFFENCE CLASSIFICATION

CLASSIFICATION	NUMBER OF TRAFFIC VIOLATIONS
Collisions – Property Damage	2702
Collisions – Non-Fatal	976
Collisions – Non-Reportable Property Damage	385
Collisions – Fatal	3
TOTAL	4066

NOTES ON TABLE 32: COLLISIONS BY OFFENCE CLASSIFICATION 2019

In 2019, Property Damage was the most common classification of collision with 2702 of the total 4066. That is, 66.4% of all collisions for 2019.



#### FIGURE 8: 2019 COLLISIONS BY CLASSIFICATION

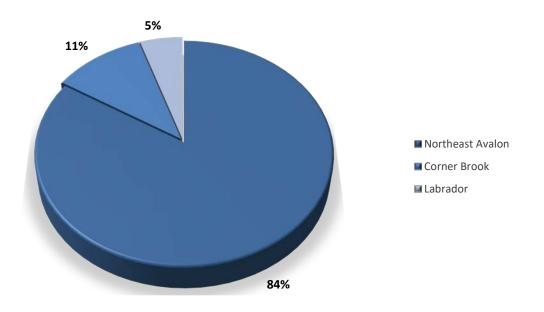
#### TABLE 33:2019 COLLISIONS/ACCIDENTS BY DISTRICT

DISTRICT	REPORTS				
DISTRICT	PROPERTY DAMAGE	E NON-REPORTABLE NON-FATAL PROPERTY DAMAGE		FATAL	TOTAL
Northeast Avalon	2224	288	886	2	3398
Corner Brook	291	79	75	1	445
Labrador	172	17	13	0	205
TOTAL	2687	384	974	3	4048

NOTES ON TABLE 34: 2019 COLLISIONS BY DISTRICT

As expected, the Northeast Avalon District had the largest percentage of collisions, with 83.9%. Corner Brook saw 11% of all collisions and Labrador encountered 5.1% of total collisions. This is further demonstrated in Figure 9.

#### FIGURE 9: 2019 COLLISIONS BY DISTRICT



#### TABLE 34: 2019 COLLISIONS BY MUNICIPALITY

MUNICIPALITY	COUNT
St. John's	2409
Corner Brook	446
Mount Pearl	383
Conception Bay South	261
Paradise	199
Labrador City	161
Torbay	61
Portugal Cove – St. Phillips	49
Wabush	29
Churchill Falls	13
Pouch Cove	7
Flatrock	7
Logy Bay – Middle Cove – Outer Cove	6
Bauline	2
Petty Harbour – Maddox Cove	1
TOTAL	4034

# NOTES ON TABLE 35: 2019 COLLISIONS BY MUNICIPALITY

St. John's was the municipality that saw the largest number of collisions in 2019 with a total count of 2409. Corner Brook and Mount Pearl followed behind with 446 and 383 total collisions, respectively.

# **TABLE 35: 2019 IMPAIRED DRIVING REPORTS**

CLASSIFICATION	TOTAL REPORTS	CLEARED BY CHARGE
Impaired (Low Blood Concentration)	0	-
Impaired Operations Under Influence of Alcohol Causing Death	0	-
Impaired Operations Under Influence of Alcohol and Drugs Causing Death	0	-
Impaired Operations Under Influence of Drug Causing Death	0	-
Impaired Operations Under Influence of Unspecified Substance Causing Death	0	-
Impaired Operations Under Influence of Alcohol Causing Bodily Harm	7	4
Impaired Operations Under Influence of Alcohol and Drugs Causing Bodily Harm	0	-
Impaired Operations Under Influence of Drugs Causing Bodily Harm	0	-
Impaired Operations Under Influence of Unspecified Substance Causing Bodily	0	-
Impaired Operation (Alcohol and Drugs) of Motor Vehicle / Vessel / Aircraft	79	26
Impaired Operation (Alcohol) of Motor Vehicle / Vessel / Aircraft OR Over 80mg	368	247
Impaired Operation (Drugs) of Motor Vehicle / Vessel / Aircraft	89	32
Impaired Operation (Unspecified) of Motor Vehicle / Vessel / Aircraft	93	11
Failure Or Refusal to Comply with Demand – Alcohol	39	39
Failure Or Refusal to Comply with Demand - Alcohol & Drugs	8	8
Failure Or Refusal to Comply with Demand – Drugs	1	1
Failure Or Refusal to Comply with Demand - Unspecified	3	3
Failure Or Refusal to Comply with Demand Causing Bodily Harm – Alcohol	0	-
Failure or Refusal to Comply with Demand Causing Bodily Harm - Alcohol & Drugs	0	-
Failure or Refusal to Comply with Demand Causing Bodily Harm - Drugs	0	-
Failure or Refusal to Comply with Demand Causing Bodily Harm - Unspecified	0	-
Failure Or Refusal to Comply with Demand Causing Death - Alcohol	0	-
Failure Or Refusal to Comply with Demand Causing Death - Alcohol and Drugs	0	-
Failure Or Refusal to Comply with Demand Causing Death - Drugs	0	-
Failure Or Refusal to Comply with Demand Causing Death - Unspecified	0	-
TOTAL	687	371

NOTES ON TABLE 36: 2019 IMPAIRED DRIVING REPORTS

In 2019 the most common impaired driving offence was Impaired Operation (Alcohol) of Motor Vehicle / Vessel / Aircraft OR Over 80mg with 53.6% of all reports.

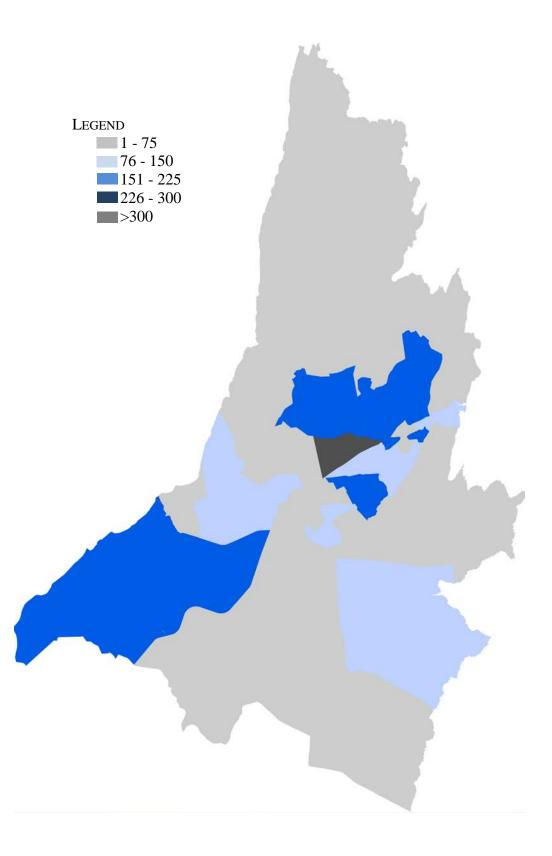
	COUNT			
CLASSIFICATION	Northeast Avalon	Corner Brook	Labrador	Total
Other Moving Traffic Violation	11233	3755	1636	16624
Parking Violation	550	1806	71	2427
Failing To Stop Or Remain	923	121	6	1050
Insurance Coverage Violation	685	101	24	810
Roadside Suspension	274	42	4	320
Driving While Disqualified Or License Suspended	3	1	0	4
Checkstop Program	1	16	7	24
Dangerous Driving Without Due Attention	30	4	6	40
Other Traffic – Written Warning	17	1	1	19
Driver's License Seizure	6	2	1	9
TOTAL	13722	5849	1756	21327

# **TABLE 36: 2019 HIGHWAY TRAFFIC ACT VIOLATIONS**

NOTES ON TABLE 37: 2019 HIGHWAY TRAFFIC ACT VIOLATIONS

Most of all Highway Traffic Act Violations were Other Moving Violations at 77.9%, followed by Parking Violations at 11.4%.

MAP 5: 2019 MOTOR VEHICLE COLLISIONS, NORTHEAST AVALON



# TABLE 37: 2019 COLLISIONS - TOP STREETS

STREET NAME	TOTAL COLLISIONS	
Topsail Road	234	
Kenmount Road	149	
Torbay Road	113	
Conception Bay South Highway	92	
Trans Canada Highway	83	
Prince Philip Drive	60	
Kelsey Drive	55	
Elizabeth Avenue	45	
Murphy Square	42	
Water Street	39	
TOTAL	912	

NOTES ON TABLE 38: 2019 TOP STREETS FOR COLLISIONS

Topsail Road was the most prominent street for collisions in 2019 with 234 collisions.

# TABLE 38: 2019 COLLISIONS – TOP INTERSECTIONS

INTERSECTION	COUNT
Allandale Road at Prince Philip Drive	13
Bruce Street at Kenmount Road	13
Kelsey Drive at Kiwanis Street	11
Torbay Road at Hebron Way	11
Torbay Road at MacDonald Drive	10
Torbay Road at Majors Path	10
Trans-Canada Highway at Pitts Memorial Drive	10
Commonwealth Avenue at Ruth Avenue	9
Prince Philip Drive at Allandale Road	8
Torbay Road at Stavanger Drive	8
TOTAL	103

NOTES ON TABLE 38: 2019 COLLISIONS - TOP INTERSECTIONS

Table 38 shows that the top intersections for collisions for 2019 were Bruce Street at Kenmount Road and Allandale Road at Prince Philip Drive. All of the top intersections are located in the Northeast Avalon District.